2010 Pac-10 Champions Sun Devil Baseball

2010 College World Series Guide







2010 Arizona State Sun Devil Baseball Statistics Summary for Arizona State (as of Jun 14, 2010) (All games)

Record: 52-8 Home: 36-3 Away: 12-5 Neutral: 4-0 Pac-10: 20-7

Date Opponent	Score	Player .		gp-gs	ab	<u>r</u>	<u>h</u>	<u>2b</u>					so sb-att
2/19 NORTHERN ILLINOIS	w 8-0	Torrez, Riccio	.399	57-57	228	65	91	27			53 1		39 20-24
2/20 NORTHERN ILLINOIS	w 10-5	MacPhee, Zack	.394	55-54	221	66	87	8	14		54 4		38 19-23
2/20 NORTHERN ILLINOIS	w 26-1	Marrero, Deven		40-35	148	30	58	11	3		11 1		24 11-12
2/26 TOWSON TIGERS	w 15-1	Carrillo, Xorge	.353	16-8	34	10	12	3	0	2		60	2 1-1
2/27 TOWSON TIGERS	w 9-1	Swagerty, Jordan		15-12	54	13	19	6	0	0			15 1-2
2/27 TOWSON TIGERS	w 11-6	Ruettiger, Johnny		53-52	182	47	64	7	7		35 3		23 10-12
2/28 TOWSON TIGERS	w 5-4	Wilson, Zach		48-46	182	38	64	17	2		15 2		37 4-8
13/4 vs Cal Poly Mustangs	w 12-9	Aplin, Andrew		40-23	87	24	30	3	2		14 1		10 7-9
13/5 vs #10 Oregon State	w 6-4	Maggi, Drew		60-60	251	54	84	10	3		39 3		51 35-44
13/6 vs UC Riverside	w 16-2	Calhoun, Kole		59-59	217	60	71	11			59 6		38 7-13
13/7 vs FIU Golden Panthers	w 4-1	Torrez, Raoul		51-49	184	34	50	11	1		15 2		41 9-12
3/9 GRAND CANYON	w 4-2	Barnes, Austin		46-41	141	31	37	12	1		22 1		10 5-7
3/12 AUBURN TIGERS	w 9-8	Newman, Matt	.255	44-42	153	32	39	15	1	2 2	27 2	50	39 4-8
3/13 AUBURN TIGERS	w 16-7												
3/14 AUBURN TIGERS	w 8-3	Milner, Daniel	.667	4-0	3	2	2	1	0	0		0 0	1 0-0
3/16 at #29 Cal State Fullerton	w 6-5	Patterson, Jimmy	.333	10-2	15	6	5	3	0	1		22	4 1-1
3/17 at #29 Cal State Fullerton	w 8-6	Magee, Brandon	.250	5-0	4	0	1	0	0	0	0	1 0	2 0-0
3/19 HOUSTON COUGARS	w 10-1	DeMichele, Joey	.111	8-0	9	1	1	0	0	0	1	1 0	2 0-0
3/20 HOUSTON COUGARS	w 6-0	Totals	.338	60	2113	513	715	145	37	68 4	64 31	4 68 3	376 134-176
3/21 HOUSTON COUGARS	w 6-5	Opponents	.239	60	2007	231	480	87	6	35 2	12 16	0 64 5	37 44-63
*3/26 CAL GOLDEN BEARS	w 12-5												
*3/27 CAL GOLDEN BEARS	w 6-1	LOB - Team (502), (Opp (41	7). DPs	turne	d - T	eam	(59)	, Орр	(51).	CI - 7	Гeam (0)	, Орр
*3/28 CAL GOLDEN BEARS	w 3-2	(1). IBB - Team (5),	, Newma	an 3, Ca	alhoun	12, C)pp ('	1). Pi	cked o	off - N	/laggi,	D. 4,	
*4/1 at Oregon Ducks	w 1-0	Calhoun 3, MacPhee	3, Ruet	tiger 2	, Torre	ez, Ra	a. 1, '	Torre	ez, Ri.	1, Ma	arrero	1.	
*4/2 at Oregon Ducks	L 5-6												
*4/3 at Oregon Ducks	w 7-3	Player	era	w-I	app	gs o	:g sh	sv	i	p l	n r	er b	<u>b so</u>
4/5 SAN DIEGO TOREROS	w 15-0	Rodgers, Brady	2.03	4-3	21	5	0 0	3	71.	0 49	9 22	16 1	1 66
4/6 SAN DIEGO TOREROS	w 11-6	Swagerty, Jordan	2.06	2-0	33	0	0 0	14	35.	0 32	2 11	8 1	0 46
*4/9 at Washington State	L 5-6	Lambson, Mitchell	2.10	8-2	37	0	0 0	3	68.	2 38	3 16	16 1	890
*4/10 at Washington State	w 11-7	Blair, Seth	3.35	12-0	17	17	0 0	0	102.	0 10	5 47	38 2	4 104
*4/11 at Washington State	∟ 5-9	Kelly, Merrill	3.57	10-2	17	17	0 0	0	98.	1 89	9 52	39 3	7 75
*4/16 USC TROJANS	w 5-4	Borup, Jake	4.08	11-1	16	15	0 0	0	81.	2 79	9 42	37 2	6 63
*4/17 USC TROJANS	w 5-3	Patterson, Jimmy	4.88	1-0	15	5	0 0	0	31.	1 40	20	17 1	4 27
*4/18 USC TROJANS	w 14-6	Moody, Josh	0.75	2-0	7	0	0 0	0	12.		93	1	2 11
4/20 #15 ARIZONA	L 2-4	Barrett, Jake	3.41	2-0	28	0	0 0	2	29.	0 20	5 12	11 1	0 43
*4/23 WASHINGTON HUSKIES	w 10-2	Blackford, Alex	4.50	0-0	6	1	0 0	1	12.				8 12
*4/24 WASHINGTON HUSKIES	L 4-9	Totals	3.14	52-8	60	60	0 5	23	541.		0 231	189 16	
*4/25 WASHINGTON HUSKIES	w 10-4	Opponents	7.74	8-52	60	60	1 0	4	509.	.0 71		438 31	4 376
4/27 SAN FRANCISCO	w 11-5												
4/28 SAN FRANCISCO	w 21-3	PB - Team (11), Bar	nes 6. S	Swager	tv 4. C	arrill	01.0	adC	(9). Pi	ckoff	s - Te	am (11).	
*4/30 at #4 UCLA Bruins	w 5-1	Lambson 4, Blair 2,											
*5/1 at #4 UCLA Bruins	w 6-1	Barnes (31-39), Swa							•				
*5/2 at #4 UCLA Bruins	w 12-3	Kelly (6-8), Lambson											
5/4 #20 ARIZONA	w 13-1	Barrett (1-1), Moody			- ()	,,	- 9	(,,		. (
5/10 BYU COUGARS	w 14-0		,										
5/11 BYU COUGARS	w 7-2	Score by innings	1	2	3	4	5	6	78	9	ΕX	Total	
*5/15 at #25 Arizona	w 12-4	Arizona State	54					3 6			3	513	
*5/16 at #25 Arizona	⊾ 4-12	Opponents		3 44							1	231	
*5/17 at #24 Arizona	w 4-2	opponents	00	, 11	10 2	.0 2		5 2	5 17	20		201	
*5/21 OREGON STATE	w 10-4	Win-loss breakouts:	Day 13	-2. Nia	ht 39-	6. vs	: Left	15-2	· vs R	Piaht	37-6.		
*5/22 OREGON STATE	w 6-5	1-run games 9-3; 2-	5							0		Shutou	ts 5-0
*5/23 OREGON STATE	L 8-9	Current streak: Wor											
*5/27 at #25 Stanford Cardinal	w 4-2	Attendance: Home 1		•					•		0		(avg 2924)
*5/28 at #25 Stanford Cardinal	L 2-5			ary Ju	,, r	way	577	. u (a	·9 ·7	50),			(avg 2/27).
*5/29 at #25 Stanford Cardinal	w 8-6												
#6/4 MILWAUKEE #6/5 HAWAI'I	w 6-2												
	w 12-1 w 8-4												
~6/12 #15 ARKANSAS RAZORBACK													
~6/13 #15 ARKANSAS RAZORBACK	vv 7-5												

! = Coca-Cola Classic (Surprise, Ariz.)

* = Conference game

= NCAA Tempe Regional

~ = NCAA Tempe Super Regional





Arizona State University Quick Facts

Location	
Enrollment	
Founded	
Nickname	Sun Devils
Colors	Maroon and Gold
Conference	Pacific-10
Home Field (Capacity)	Packard Stadium(3,879)
Packard Dimensions	LF: 339 CF: 395 RF: 339
President	Dr. Michael Crow
Vice President of Athletics	Lisa Love

Baseball Staff

Head Coach	
Record at ASU (years)	
Div. I Career Record (years)	
Assistant Coach	
Assistant Coach	
Assistant Coach	Mike Benjamin (1st year)
Athletic Trainer	Kenny McCarty (12th year)
Strength Coach	Jim Mancuso
Baseball Office Number	(480) 965-3677

2010 Team Quick Facts

2010 Record	
Home Record	
Away/Neutral Record	
2009 Pac-10 Record (Finish)	
Home Record	
Away Record	
National Seeding	

Arizona State Postseason History

NCAA Tournament Appearances	
NCAA Tournament Record	
CWS Appearances	
National Championships	5 (1981, '77, '69, '67, '65)
CWS Runner-Up Finishes (last)	
CWS Third-Place Finishes (last)	
College World Series Record	
Regional Titles	
Last Time to Host Regional	

Media Relations Information

Assistant Director (Baseball Contact)	Randy Policar
Policar's E-Mail	randy.policar@asu.edu
Policar's Direct Line	(480) 965-6594
Policar's Cell Phone	(480) 734-7793
Address	Carson Center; Room 131
	Tempe, AZ 85287-2505
Media Relations Phone	
Media Relations Fax	(480) 965-5408
ASU Athletic Website	www.thesundevils.com

2010 COLLEGE WORLD SERIES June 19-30, 2010 Omaha, Nebraska

Johnny Rosenblatt Stadium

S	÷	Q	
Arizona State	Clemson	Oklahoma	South Carolina
(52-8)	(43-23)	(49-16)	(48-15)





TCU (51-12)



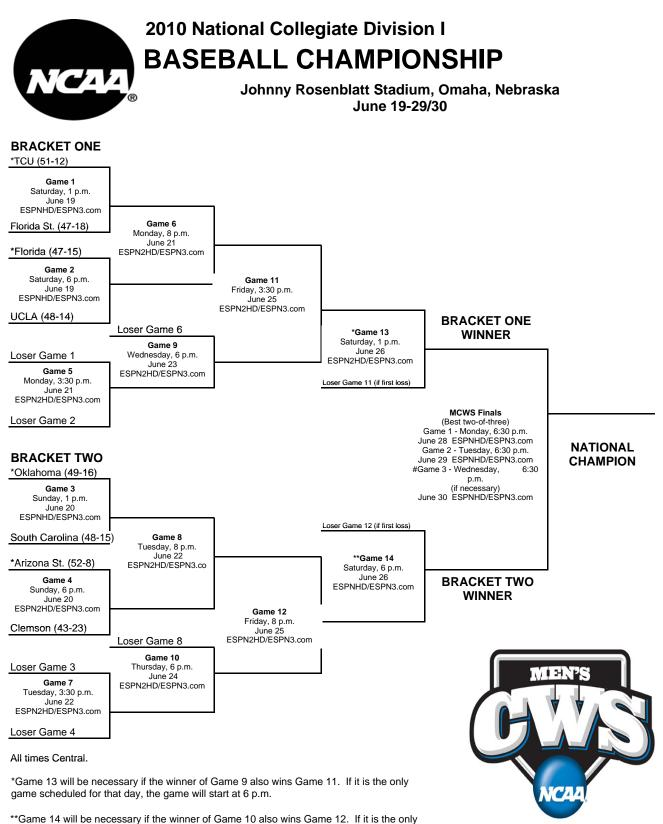


Florida State (47-18)

UCLA (48-14)

Florida (47-15)





game scheduled for that day, the game will start at 6 p.m.

#MCWS Finals Game 3 will be necessary if the winner of MCWS Finals Game 1 loses Game 2.

NOTE: There will be no scheduled games for Sunday, June 27. If both bracket winners are undefeated, there will also be no games Saturday, June 26.

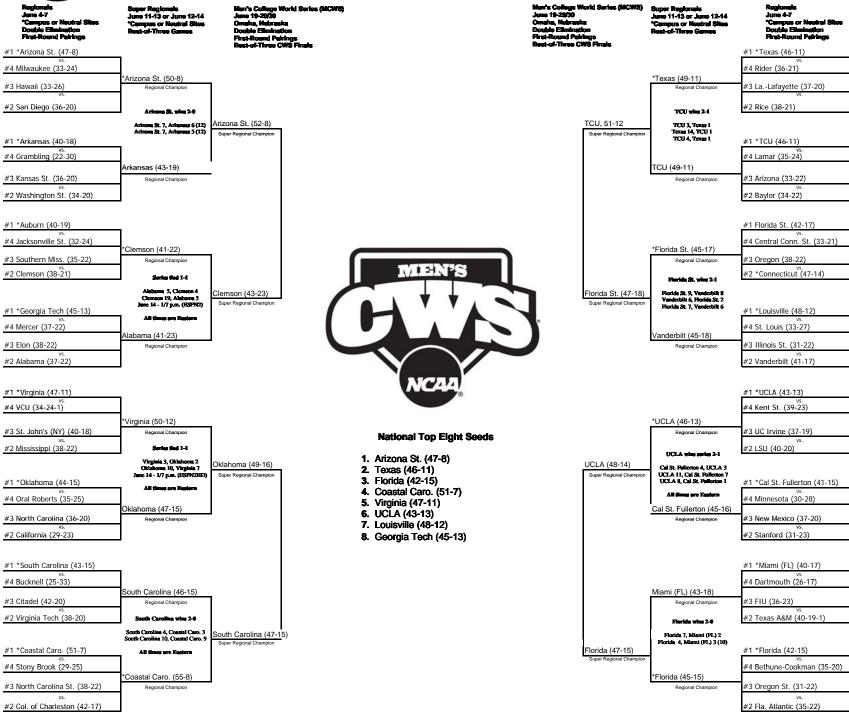
All air dates, times and networks are submect to change.

NCAA/5/25/10/kg



2010 National Collegiate Division I

Baseball Championship



NCAA/6/8/10/jdh - 4 p.m. - Official





Arizona State Baseball In Postseason Play

Postseason Summary

NCAA Appearances	
All-Time NCAA Record	
Regional Appearances	
Regional Titles	
Record in Regionals	
Record in Super Regionals	
CWS Appearances	
CWS Titles	5
CWS Runner-Up Finishes	5
Record at CWS	61-36 (.629)

2010 Regional, at Tempe, Ariz. ASU 6, Milwaukee 2 ASU 12, Hawai'i 1 ASU 8, Hawai'i 4

Super Regional, at Tempe, Ariz. ASU 7, Arkansas 6 (12) ASU 7, Arkansas 5 (12)

2009 Regional, at Tempe, Ariz. ASU 17, Kent State 6 ASU 4, Oral Roberts 1 ASU 8, Oral Roberts 3

Super Regional, at Tempe, Ariz. ASU 7, Clemson 4 ASU 8, Clemson 2

2009 College World Series - 3rd Place ASU 5, North Carolina 2 (10) Texas 10, ASU 6 ASU 12, North Carolina 5 Texas 4, ASU 3

2008 Regional, at Tempe, Ariz. ASU 9, Stony Brook 7 ASU 15, Oklahoma 3 ASU 12, Oklahoma 0

Super Regional, at Tempe, Ariz. ASU 12, Fresno State 4 Fresno State 8, ASU 6 Fresno State 12, ASU 9

2007 Regional, at Tempe, Ariz. ASU 5, Monmouth 3 ASU 9, UC Riverside 2 ASU 19, Nebraska 7

Super Regional, at Tempe, Ariz. ASU 4, Mississippi 3 ASU 7, Mississippi 1

2007 College World Series ASU 5, UC Irvine 4 Oregon State 12, ASU 6 UC Irvine 8, ASU 7 (10)

2006 Regional, at Houston, Texas Baylor 3, ASU 2 ASU 13, Prairie View A&M 4 Baylor 7, ASU 2

2005 Regional, at Tempe, Ariz, ASU 9, East Carolina 6 ASU 11, Coastal Carolina 3 ASU 9, Coastal Carolina 5

Super Regional, at Fullerton, Calif. CS Fullerton 3, ASU 2 ASU 6, CS Fullerton 2 ASU 9, CS Fullerton 8

2005 College World Series - 3rd Place Nebraska 5, ASU 3 ASU 4, Tennessee 2 ASU 8, Nebraska 7 (11) ASU 6, Florida 1 Florida 6, ASU 3

2004 Regional, at Fullerton, Calif. Pepperdine 15, ASU 5 ASU 6, Minnesota 4 CS Fullerton 5, ASU 0

2003 Regional, at Tempe, Ariz. ASU 14, Central Conn. State 2 ASU 15, New Mexico State 0 ASU 16, UNLV 1

Super Regional, at Fullerton, Calif. CS Fullerton 5, ASU 1 ASU 7, CS Fullerton 6 CS Fullerton 7, ASU 1

2002 Regional, at Mesa, Ariz. ASU 6, San Diego 3 Houston 8, ASU 4 ASU 11, San Diego 1 Houston 8, ASU 3

2001 Regional, at Fullerton, Calif. ASU 11, Texas Tech 3 CS Fullerton 13, ASU 3 Texas Tech 9, ASU 8

2000 Regional, at Tempe, Ariz. ASU 15, Miami (Ohio) 7 ASU 3, Texas 1 Texas 6, ASU 4 Texas 9, ASU 7

1998 Regional, at Wichita, Kansas ASU 8, Arkansas 4 Oklahoma St. 13, ASU 8 ASU 6, Wichita St. 4 ASU 13, Oklahoma St. 5 ASU 3, Georgia Tech 1

1998 College World Series - 2nd Place May 29 - ASU 11, Florida St. 10 May 31 - ASU 9, Miami 2 June 3 - ASU 14, Long Beach St. 4 June 6 - USC 21, ASU 14

1997 Regional, at Coral Gables, Fla. ASU 10, Florida International 2 ASU 3, Florida 2 ASU 10, Miami 3 Miami 7, ASU 6 Miami 6, ASU 5

1994 Regional, at Knoxville, Tenn. ASU 8, Western Carolina 6 ASU 7, Wright State 4 ASU 10, Tennessee 5 ASU 5, Tennessee 4 (10)

1994 College World Series- 3rd Place June 4th - ASU 4, Miami 0 June 6th - Oklahoma 6, ASU 3 (11) June 7th - ASU 9, Miami 5 June 9th - Oklahoma 6, ASU 1

1993 Regional, at Tempe, Ariz. ASU 13, George Mason 4 ASU 6, Minnesota 5 ASU 9, CS Northridge 0 ASU 12, St. John's 2

1993 College World Series June 5th - Wichita St. 4, ASU 3 (11) June 7th - Oklahoma St. 6, ASU 5

Regional, at Wichita, Kan. CS Northridge 5, ASU 1 Wichita State 3, ASU 1

1990 **Regional, at Tempe, Ariz.** ASU 12, Pennsylvania 1 ASU 11, Loyola Marymount 9 Oklahoma State 17, ASU 9 ASU 8, Washington St. 6 (10) Oklahoma State 10, ASU 5

1989 **Regional, at Waterbury, Conn.** ASU 5, George Washington 0 ASU 15, Pennsylvania 4 LeMoyne 4, ASU 2 Arkansas 1, ASU 0

1988 **Regional, at Tempe, Ariz.** Evansville 1, ASU 0 ASU 13, Oklahoma 6 ASU 27, UNLV 8 ASU 11, Pepperdine 4 ASU 10, Pepperdine 5

1988 College World Series - 2nd Place June 3rd - ASU 4, California 2

June 5th - Wichita St. 7, ASU 4 June 7th - ASU 10, Florida 1 June 8th - ASU 4, Wichita St. 3 (10) June 10th - ASU 19, Wichita St. 1 June 11th - Stanford 9, ASU 4

1987 Regional, at Tempe, Ariz. ASU 9, SW Missouri 5 ASU 9, UCLA 3 ASU 4, Pepperdine 2 ASU 14, UCLA 4

1987 College World Series May 29th - Oklahoma St. 8, ASU 3 May 31st - Florida St. 3, ASU 0

1984 Regional, at Tempe, Ariz. ASU 8, Washington State 4 ASU 15, Hawaii 11 ASU 5, Stanford 4

1984 College World Series 1984 College worth Series June 2nd - ASU 9, Miami 6 June 5th - ASU 23, Oklahoma St. 12 June 7th - Texas 8, ASU 4 June 8th - CS-Fullerton 6, ASU 1

1983 Regional, at Tempe, Ariz. ASU 19, Brigham Young 11 ASU 8, CS-Fullerton 0 ASU 7, Fresno State 2

1983 College World Series - 3rd Place June 4th - Alabama 6, ASU 5 (11) June 5th - ASU 7, Maine 0 June 8th - ASU 6, Oklahoma St. 5 June 10th - Alabama 6, ASU 0

1982 Regional, at Tempe, Ariz. ASU 6, San Diego State 1 Cal St.-Fullerton 10, ASU 9 ASU 9, Houston 5 Cal St.-Fullerton 8, ASU 7

1981 Regional, at Tempe, Ariz. ASU 9, Gonzaga 6 ASU 18, Cal St.-Fullerton 9 ASU 12, Cal St.-Fullerton 7

1981 College World Series - Title #5 May 30th - ASU 11, Texas 2 June 2nd - ASU 4, Mississippi St. 3 June 5th - Oklahoma St. 11, ASU 10 June 6th - ASU 10, S. Carolina 7 June 7th - ASU 12, Texas 3 June 8th - ASU 7, Oklahoma St. 4

1978 Regional, at Tempe, Ariz. UNLV 17, ASU 10 ASU 14, Washington State 8 ASU 30, UNLV 5 ASU 17, Gonzaga 1 ASU 11, Gonzaga 4

1978 College World Series - 2nd Place June 3rd - ASU 13, St. John's 2 June 4th - ASU 7, Oral Roberts 6 June 6th - USC 5, ASU 2 June 7th - ASU 13, Miami 3 June 8th - USC 10, ASU 3

1977 **Regional, at Tempe, Ariz.** ASU 6, Cal State-Fullerton 2 ASU 11, Washington St. 7 ASU 3, Washington St. 2

1977 College World Series - Title #4 June 10th - ASU 10, Clemson 7 June 13th - S. Illinois 3, ASU 2 June 15th - ASU 8, Minnesota 4 June 16th - ASU 6, S. Carolina 2 June 17th - ASU 10, S. Illinois 0 June 18th - ASU 2, S. Carolina 1

Regional, at Tempe, Ariz. ASU 13, Gonzaga 2 ASU 11, Memphis St. 4 ASU 12, Minnesota 5

1976 College World Series - 3rd Place June 12th - ASU 7, Arizona 6 June 13th - E. Michigan 2, ASU 1 June 15th - ASU 9, Wash. St. 3

June 16th - ASU 7, Maine 0 June 18th - Arizona 5, ASU 1

Regional, at Tempe, Ariz. ASU 18, Washington St. 2 ASU 20, Puget Sound 3 Washington St. 8, ASU 7 ASU 5, Washington State 1

1975 College World Series - 3rd Place 1975 College world Series - stur P. June 6th - ASU 5, CS-Fullerton 3 June 8th - ASU 5, Texas 2 June 11th - S. Carolina 6, ASU 3 June 12th - ASU 1, Oklahoma 0 June 13th - S. Carolina 4, ASU 1

1073 District 7, at Mesa, Ariz. ASU 14, Denver 1 ASU 14, Denver 0

1973 College World Series - 2nd Place June 8th - ASU 3, Penn State 1 June 10th - ASU 3, Minnesota 0 June 11th - USC 3, ASU 1 June 12th - ASU 6, Texas 5 June 13th - USC 4, ASU 3

1972 District 7, at Mesa, Ariz. ASU 8, Weber St. 1 ASU 5, Weber St. 0

1972 College World Series - 2nd Place June 10th - ASU 2, Iowa 1 June 11th - ASU 1, Oklahoma 0 June 12th - ASU 3, USC 0 June 14th - ASU 1, Temple 0 June 15th - USC 3, ASU 1 June 16th - USC 1, ASU 0

1969 District 7, at Mesa, Ariz. ASU 7, Idaho 1 ASU 3, Idaho 2

1969 College World Series - Title #3 June 13th - Texas 4, ASU 0 June 14th - ASU 2, UCLA 1 June 17th - ASU 4, Massachusetts 2 June 18th - ASU 11, Tulsa 3 June 19th - ASU 4, NYU 1 June 20th - ASU 10, Tulsa 1

1967 District 7, at Phoenix, Ariz. ASU 11, Air Force 0 Air Force 5, ASU 2 ASU 6, Air Force 0

1967 College World Series - Title #2 June 12th - ASU 7, Oklahoma St. 2 June 13th - ASU 8, Boston College 1 June 14th - ASU 5, Stanford 3 June 16th - Houston 3, ASU 0 June 17th - ASU 4, Stanford 3 June 18th - ASU 11, Houston 2

1965 District 7, at Phoenix, Ariz. ASU 7, Colorado St. 2 ASU 12, Colorado St. 3

1965 College World Series - Title #1 June 7th - ASU 14, Lafayette 1 June 8th - ASU 13, St. Louis 3 June 9th - ASU 9, Ohio St. 4 June 10th - ASU 6, St. Louis 2 June 11th - Ohio St. 7, ASU 3 June 12th - ASU 2, Ohio St. 1

1964 District 7, at Colorado Springs, Colo. ASU 6, Air Force 1 ASU 7, Air Force 6

1964 College World Series June 9th - Missouri 7, ASU 0 June 12th - ASU 5, Mississippi 0 June 13th - Maine 4, ASU 2



Numerical

2

Zack MacPhee, INF

Arizona State Sun Devil Baseball 2010 Roster

Position Roster (32)

PUS	KUSIEI (3	Z)						2 Zack MacPhee, INF
PITC	HERS	POS	B/T	HT	WT	YR/EXP	Hometown (High School/Last School)	3 Jordan Swagerty, RHP/UTL
3	Swagerty, Jordan	RHP/C	B/R	6-1	172	So./1V	Sachse, Texas (Prestonwood Christian Academy)	8 Tyler Bernard, INF
20	Rodgers, Brady	RHP	R/R	6-2	173	Fr./HS	Richmond, Texas (Lamar Consolidated)	11 Matt Newman, OF
26	Patterson, Jimmy	LHP/OF	R/L	6-1	190	Jr./TR	Tempe, Ariz. (McClintock/CAC)	13 Austin Barnes, C/INF
32	Moody, Josh	LHP	L/L	6-3	172	Jr./TR	Phoenix, Ariz. (Sandra Day O'Connor/Western Nevada)	14 Xorge Carrillo, C15 Brandon Magee, OF
34	Blair, Seth	RHP	R/R	6-2	190	Jr./2V	Rock Falls, Ill. (Rock Falls)	15 Brandon Magee, OF 17 Deven Marrero, INF
35	Kelly, Merrill	RHP	R/R	6-2	190	Jr./TR	Scottsdale, Ariz. (Desert Mountain/Yavapai CC)	18 Joey DeMichele, INF
36	Ishida, Jeeter^	RHP	R/R	6-1	194	So./1V	Honolulu, Hawai'i (Punahou)	20 Brady Rodgers, RHP
40	Lambson, Mitchell	LHP	L/L	6-1	195	So./1V	Tualatin, Ore. (Tualatin)	22 Andrew Aplin, OF
45	Spence, Josh [^]	LHP	L/L	6-2	190	Sc./1V	Victoria, Australia (St. Joseph's College/CAC)	23 Johnny Ruettiger, OF
47	Blackford, Alex	RHP	R/R	5-11	175	Fr./HS	Centennial, Colo. (Cherry Creek)	25 Zach Wilson, INF
51	Borup, Jake	RHP	R/R	6-5	203	So./1V*	Mesa, Ariz. (Mountain View)	26 Jimmy Patterson, OF/LHP
99	Barrett, Jake	RHP/DH	R/R	6-4	205	Fr./HS	Mesa, Ariz. (Desert Ridge)	28 Kyle Arnsberg, C
"	Dallett, Jake	KIII/DII	K/K	0-4	233	11./113	Mesa, Aliz. (Deselt Ridge)	29 Raoul Torrez, INF
CATO	CHERS	POS	B/T	нт	WT	YR/EXP	Hometown (High School/Last School)	30 Riccio Torrez, INF
<u>CAIC</u> 13	Barnes, Austin	C/INF	D/I R/R	5 -10	175	So./1V	Riverside, Calif. (Polytech)	32 Josh Moody, LHP
	,						· · · ·	34 Seth Blair, RHP
14	Carrillo, Xorge	C	R/R	6-1	220	Jr./TR	Tempe, Ariz. (McClintock/CAC)	35 Merrill Kelly, RHP36 Jeeter Ishida, RHP
28	Arnsberg, Kyle^	C	L/R	6-5	200	Fr./HS	Arlington, Texas (Lamar)	37 Drew Maggi, OF/INF
38	Maggi, Beau	C	L/R	6-0	185	Fr./HS	Phoenix, Ariz. (Brophy Prep)	38 Beau Maggi, C
48	Milner, Daniel	C/OF	R/R	6-0	191	Jr./TR	Tempe, Ariz. (McClintock/Phoenix College)	40 Mitchell Lambson, LHP
		DOG	D/T		TUT	UD (EUD		45 Josh Spence, LHP
	ELDERS	POS	B/T	HT	WT	YR/EXP	Hometown (High School/Last School)	46 Andy Workman, OF
2	MacPhee, Zack	INF	B/R	5-8	172	So./1V	Phoenix, Ariz. (Sandra Day O'Connor)	47 Alex Blackford, RHP
8	Bernard, Tyler^	INF	R/R	6-0	171	Fr./HS	Valley Center, Calif. (Valley Center)	48 Daniel Milner, C
17	Marrero, Deven	INF	R/R	6-1	174	Fr./HS	Davie, Fla. (American Heritage)	49 Kole Calhoun, INF/OF
18	DeMichele, Joey	INF	L/R	6-0	171	Fr./HS	Phoenix, Ariz. (Arcadia)	51 Jake Borup, RHP
25	Wilson, Zach	INF	R/R	6-1	191	So./1V	Long Beach, Calif. (Wilson)	55 Danny Duffy, INF
29	Torrez, Raoul	INF	R/R	5-10	189	Sr./3V	Phoenix, Ariz. (Brophy Prep)	99 Jake Barrett, RHP
30	Torrez, Riccio	INF	R/R	6-0	193	So./1V	Phoenix, Ariz. (Brophy Prep)	
49	Calhoun, Kole	INF/OF	L/L	5-11	190	Sr./1V	Buckeye, Ariz. (Buckeye/Yavapai CC)	By Position
55	Duffy, Danny^!	INF	R/R	5-10	176	Sr./TR	Glendale, Ariz. (Mountain Ridge/Oral Roberts)	Catchers
								Pitchers
OUTI	FIELDERS	POS	B/T	HT	WT	YR/EXP	Hometown (High School/Last School)	Infielders
11	Newman, Matt	OF	L/L	5-11	175	Jr./2V	Glendale, Ariz. (Brophy Prep)	Outfielders
15	Magee, Brandon	OF	L/R	5-11	226	So./1V	Corona, Calif. (Centennial)	
22	Aplin, Andrew	OF	L/L	5-11	185	Fr./HS	Suisun, Calif. (Vanden)	By Class
23	Ruettiger, Johnny	OF	L/L	6-2	180	So./1V	Joliet, Ill. (Joliet Catholic Academy)	By Class Seniors
37	Maggi, Drew	OF/INF	R/R	6-0	172	So./1V	Phoenix, Ariz. (Brophy Prep)	Juniors 8
46	Workman, Andy	OF	R/R	6-2	190	Jr./2V	Chandler, Ariz. (Hamilton)	Sophomores11
* - Ha	as utilized redshirt year, ^		Roster !-	Will sit ou		e to NCAA Trans		Freshmen9

Head Coach: 10 - Tim Esmay (1st year; 10th year overall)

Assistant Coaches: 57 - Ken Knutson (1st year), 50- Travis Jewett (1st year), 4- Mike Benjamin (1st year) Sports Medicine/Rehabilitation: Kenny McCarty (13th year) Strength & Conditioning: Jim Mancuso (15th year), Rich Wenner (15th year)

Pronunciation Guide

Jake BORUP - Bore - up XORGE CARRILLO- Hore-hay Kuh-Ree-yo Joey DEMICHELE - Dah-MICHAEL Drew/Beau MAGGI - Maj-ee Brandon MAGEE - Muh-gee RICCIO Torrez - Ree-see-oh Johnny RUETTIGER - Roo-tig-uhr

Batting

Australia......1

Pitching Rig

Righties	
Lefties	



2010 Sun Devil Baseball 2010 Pac-10 Champions

ASU Media Relations (P) 480-965-6592 (F) 480-965-5408 Baseball Contact: Randy Policar E-Mail: Randy.Policar@asu.edu Website: www.TheSunDevils.com

2010 Record Home Record: Away/Neutral Record: 2010 Pac-10: Head Coach:

36-3 16-5 20-7 Tim Esmay (1st Season)

52-8

On The Air

2010 Schedule & Results

DATE	OPPONENT	RESULT/TIME
2/19	Northern Illinois	W, 8-0
2/20	Northern Illinois	W, 10-5
2/20	Northern Illinois	W, 26-1 (7)
2/21	Northern Illinois	Ccd.
2/26	Towson	W, 15-1
2/27	Towson	W, 9-1
2/27	Towson	W, 11-6
2/28	Towson	W, 5-4
3/2	Meiji University (Exh.)	W, 9-1
3/4	Cal Poly (at Surprise)	W, 12-9
3/5	#10 Oregon State (at Su	
3/6	UC Riverside (at Surpris	
3/7	FIU (at Surprise)	W, 4-1 (7)^
3/9	Grand Canyon	W, 4-2
3/12	Auburn	W, 9-8
3/13	Auburn	W, 16-7
3/14	Auburn	W, 8-3
3/16	at #29 Cal State Fullerto	
3/17	at #29 Cal State Fullerto	
3/19	Houston	W, 10-1
3/20	Houston	W, 10-1 W, 6-0
3/20	Houston	W, 6-5
		W, 0-5 W, 12-5
3/26	Cal*	
3/27	Cal*	W, 6-1
3/28	Cal*	W, 3-2
4/1	at Oregon*	W, 1-0
4/2	at Oregon*	L, 5-6 (12)
4/3	at Oregon*	W, 7-3
4/5	San Diego	W, 15-0
4/6	San Diego	W, 11-6
4/9	at Washington State*	L, 5-6
4/10	at Washington State*	W, 11-7
4/11	at Washington State*	L, 5-9
4/16	USC*	W, 5-4
4/17	USC*	W, 5-3
4/18	USC*	W, 14-6
4/20	#15 Arizona	L, 2-4
4/23	Washington*	W, 10-2
4/24	Washington*	L, 4-9
4/25	Washington*	W, 10-4
4/27	San Francisco	W, 11-5 W, 21-3
4/28	San Francisco	W, 21-3
4/30	at #4 UCLA*	Ŵ, 5-1
5/1	at #4 UCLA*	W, 6-1
5/2	at #4 UCLA*	W, 12-3
5/4	#20 Arizona	W, 13-1
5/10	BYU	W, 14-0
5/11	BYU	W, 7-2
5/15	at #25 Arizona*	W, 12-4
5/16	at #25 Arizona*	L, 4-13
5/17	at #24 Arizona*	W, 4-2
5/21	Oregon State*	W, 10-4
5/22	Oregon State*	W, 10-4 W, 6-5
5/23	Oregon State*	L, 8-9
		W, 4-2
5/27 5/28	at #25 Stanford* at #25 Stanford*	W, 4-2 L, 2-5
5/29 6/4	at #25 Stanford*	W, 8-6
6/4	Milwaukee#	W, 6-2
6/5	Hawai'i#	W, 12-1
6/6	Hawai'i#	W, 8-4
6/12	#15 Arkansas~	W, 7-6 (12)
6/13	#15 Arkansas~	W, 7-5 (12)
6/20	#8 Clemson\$	4 p.m.
(Ranking listed is hig *Pac-10 Came A	(hest) Came called due to rain_#NCAA Tem	no Pogional

*Pac-10 Game, ^Game called due to rain, #NCAA Tempe Regional, ~NCAA Tempe Super Regional, \$College World Series (Omaha, Neb.)

ASU All-Time vs. College World Series Field vs. Clemson	June 20, 6 p.m Game One Arizona State Sun Devils vs. Clemson					
vs. South Carolina	SU All-Time vs. College World Series Field					
vs. Oklahoma51-20 vs. TCU4-0 vs. Florida State10-24 vs. #6 UCLA110-62	vs. Clemson					
vs. TCU	vs. South Carolina4-2					
vs. Florida State	vs. Oklahoma51-20					
vs. #6 UCLA110-62	vs. TCU					
	vs. Florida State10-24					
315 #3 Florida 3.1	vs. #6 UCLA110-62					
<i>VS.</i> # <i>J I'IUIIUUJ</i> - <i>I</i>	vs. #3 Florida3-1					

College World Series

Every ASU game in the College World Series can be heard on The Fan 1060 AM.

*All Games Times Are Local To Site

Leading Off:

Pac-10 Champion Arizona State will make its 22nd all-time appearance in the College World Series in Omaha, Nebraska. This is the second consecutive trip to the CWS for Arizona State, the first back-to-back berths since 1993 and 1994. It is the fourth trip to Omaha since 2005.

National Seed:

Arizona State was named the #1 Overall Seed in the 2010 NCAA Tournament. The Sun Devils earned a national Top Eight seed for the fourth straight season and sixth time since the NCAA began using the format in 1999. This is the first time Arizona State will be the #1 national seed. They have twice been #5 (2007, 2009), #7 (2000, 2004) and #3 once (2008).

Arizona State and the College World Series:

The Sun Devils will appear in their 22nd College World Series, third most in college baseball history. The Devils are 61-36 all-time in Omaha with five national titles, five second place finishes and six third place finishes.

Back Home In Omaha:

ASU Head Coach **Tim Esmay** is very familiar with Rosenblatt Stadium, making six prior appearances as both a player and coach. **Esmay** was a member of the 1987 Arizona State squad that played in the College World Series, teaming with current assistant coach **Mike Benjamin** to form the ASU middle infield (**Esmay** at 2nd and **Benjamin** at short). **Esmay** was also an assistant coach on five different teams that advanced to the CWS (1988, 1994, 2005, 2007 and 2009).





Head Coach Tim Esmay

Former Sun Devil player and assistant coach Tim Esmay is in his first season as Head Baseball Coach at Arizona State and 10th overall season with the program. Esmay spent the past five seasons as an assistant coach for ASU Baseball, including the last three as Assistant Head Coach. He played two seasons as an infielder under Jim Brock in 1986 and 1987. Esmay was the head baseball coach at the University of Utah from 1997 to 2004, winning a WAC title and WAC Coach of the Year honors in 1997. In eight seasons at Utah he compiled a 213-235-1 record. Following his playing days, Esmay served as an assistant coach at Arizona State under Jim Brock from 1988 to 1990. then again in Brock's final season of 1994. Esmay has been a part of seven teams that have played in the College World Series in Omaha. He was named the 2010 Pac-10 Coach of the Year.

Esmay's Numbers

Div. I Record (years)	
Record at ASU	52-8 (1st season)

ASU Coaching Staff

Asst. Coach	Ken Knutson
Asst. Coach	Travis Jewett
Asst. Coach	Mike Benjamin

ASU Media Relations

Media Relations Phone.	(480) 965-6592
Fax	(480) 965-5408
Baseball SID	Randy Policar
E-Mail Address	Randy.Policar@asu.edu
Policar's Direct Line	(480) 965-6594
Press Box	(480) 727-7253
Web Site	www.TheSunDevils.com

Final 2010 Pa	ac-10 Sta	andings
	Pac-10	Overall
School	W-L	W-L
Arizona State*^&!	20-7	52-8
UCLA^&!	18-9	48-14
Washington State^	15-12	37-22
Stanford [^]	14-13	31-25
Oregon^	13-14	40-24
Arizona^	12-15	34-24
Cal^	13-14	29-25
Oregon State^	12-15	32-24
Washington	11-16	28-28
USC	7-20	28-32
*- Pac-10 Champion, ^- Advanced	0	
&- Advanced to NCAA Super Rea	ional 1- Advance	d to CWS

Advanced to NCAA Super Regi

Maggi-Cal Super Regional:

The Sun Devils and Arkansas Razorbacks played a Super Regional for the ages, as both games went 12 innings to decide the winner. Arizona State used a Deven Marrero walk-off single in the bottom of the 12th to win Game One 7-6. Game Two looked all but over in the bottom of the ninth, as the designated home team Arkansas was down to its final strike, trailing 5-4 in the ninth. But a homer by Brett Eibner tied it, setting up Drew Maggi to add his name to Sun Devil baseball lore. With two gone and a man on in the top of the 12th, Maggi, who was 0-5 on the night entering the at bat, blasted a rocket off the scoreboard in left center for a two-run homer and a 7-5 ASU lead. Jordan Swagerty, who gave up the homer in the ninth, then put away the Razorbacks in the bottom of the 12th to get the win and send the Sun Devils to Omaha.

Back To The 'Blatt:

15 members of the 2010 Sun Devils will be returning to the College World Series, led by **Raoul Torrez**, who will be making his third appearance in Omaha. The senior co-captain saw action in two games in 2007 and three last year. Jake Borup and Brandon Magee made the trip last year but did not appear in a game.

First Timers:

11 members of the active roster will be making their first trip to the College World Series. Also making their first trips to Omaha are assistant coaches Travis Jewett and Ken Knutson. Jewett is in his ninth year as an assistant coach, first at ASU. He previously coached at Washington State and Gonzaga. Knutson is in his first season at Arizona State after spending the past 17 years as Head Coach at Washington. During his tenure with the Huskies, **Knutson** went to the NCAA Tournament six times, twice falling one win shy of a CWS berth. All told, Knutson has been involved in college baseball for over 30 years as both a player and coach, and finally has a trip to Omaha and the College World Series.

Walk It Out:

Senior Kole Calhoun walked into the ASU record books in Game One of the Tempe Super Regional against Arkansas. Calhoun walked five times in that game, tying the single game school record. Alvin Davis (1982) and Fred Nelson (1967) also walked five times in a game.

Home Cooking:

Arizona State has been a dominant team at home over the past several seasons. In the last two seasons alone, ASU is 72-7 at home, including a 36-3 mark in 2010. Kole Calhoun especially loved hitting at Packard, as he homered in seven straight home games, a streak that ended in Game Two of the Super Regional. Calhoun hit 13 of his 17 home runs at home. The Sun Devils averaged 3,507

2010 vs. 2009:

Consider this: Arizona State's top pitcher from the 2009 team that finished #3 in the country is currently in the starting rotation for the Cincinnati Reds (Mike Leake). The #2 starter and Omaha star (Josh Spence) missed the entire 2010 season with an injury. ASU's top two hitters in 2009 (Jason Kipnis and Carlos Ramirez) are both playing minor league baseball and the Sun Devils entered 2010 with a brand new coaching staff. The result? A 52-8 record, the #1 National Seed and a 22nd trip to the College World Series.

Zack Mac-Three:

Zack MacPhee's triple on May 23rd against Oregon State gave him 14 on the season,



Projected Lineup:

C- Austin Barnes

1B- Riccio Torrez

2B- Zack MacPhee

- SS- Drew Maggi
- **3B-** Raoul Torrez
- LF- Matt Newman
- **CF-** Johnny Ruettiger
- **RF-** Kole Calhoun

DH- Zach Wilson

	AS		'he Po		
Week	BA	CB	WA	R	USA
PRE	14	5	8	9	8
2/25	14	2	6	7	8*
3/3	12	2	4	6	4
3/10	11	2	3	6	3
3/17	10	1	2	2	1
3/24	3	1	2	2	1
3/31	2	1	1	2	1
4/7	1	1	1	1	1
4/14	3	1	2	3	1
4/21	1	1	1	1	1
4/28	3	2	3	3	2
5/5	3	2	3	3	2
5/12	3	2	3	3	2
5/19	3	3	3	3	3
5/26	3	3	3	3	2

BA- Baseball America CB- Collegiate Baseball R- Rivals.com WA- National Collegiate Baseball Writers Assoc. USA- USA Today Coaches Poll *-Preseason runk



passing **Alan Bannister** for the Arizona State single season record. **Bannister**, a 2010 College Baseball Hall of Fame Inductee, set the previous record of 13 in 1971, when college baseball still used wood bats.

Save Me!:

With his two saves at Stanford, **Jordan Swagerty** has taken over the top spot in the Arizona State record books for the most saves in a single season. The previous record was 12, held by **Doug Nurnberg** (1965) and **Kevin Dukes** (1981).

Mitch Lambson, My College Roommate:

Sophomore lefty bullpen ace **Mitchell Lambson** has been outstanding once again for the Sun Devils. **Lambson** has made a Pac-10 high 37 appearances this year, compiling an 8-2 record with three saves. Even more impressive, **Lambson** has totaled 13 holds (entering with lead of four runs or less) and overall has pitched 19 times where he has entered the game with a lead and kept it, but did not receive a win or a save. **Lambson** threw the final five innings of Game One against Arkansas, earning the win in the 7-6 victory in 12 innings. It was his longest relief outing of the season.

Historical Start To A Season:

The 24 straight wins to open the 2010 campaign is the best start in school history. The previous record was set by the 1961 team, who began the year 21-0. The 24-game winning streak also set the mark for the second longest winning streak in school history. The school record for longest winning streak is 32, set in 1972.

Historical Start To A Coaching Career:

With Arizona State's 24-game winning streak to start the 2010 season, Head Coach **Tim Esmay** set a new standard for wins to start a career as Arizona State's head baseball coach. **Jim Brock** held the previous record for best start by a first year coach, going 12-0 to begin his ASU coaching career in 1972. **Pat Murphy** won the first five games of his first season in 1995. **Bobby Winkles** began his career 0-1-1 in 1959, the first year of varsity baseball at Arizona State. **Esmay** also became the first coach in the modern era of Pac-10 play to win a conference title in his first season as head coach.

All-Americans:

Four Sun Devils were named Louisville Slugger All-Americans by *Collegiate Baseball*, led by First Teamer **Zack MacPhee**, who was also named a First Team Rivals.com All-American. **Seth Blair** earned Second Team honors, while **Jordan Swagerty** and **Riccio Torrez** were named to the Third Team. Both **Brady Rodgers** and **Deven Marrero** were named Freshman All-Americans by *Collegiate Baseball* and the NCBWA. **Rodgers** earned First Team honors from the NCBWA, while **Marrero** was named to the Second Team.

Pac-10 Awards Show:

For a record-setting fourth consecutive season, the Pac-10 Player of the Year has come from Arizona State. Sophomore second baseman **Zack MacPhee** was named the 2010 Pac-10 Player of the Year, following the following **Brett Wallace** (2007 and 2008) and **Jason Kipnis** (2009). Junior pitcher **Seth Blair** was named the 2010 Pac-10 Pitcher of the Year, becoming the third straight Sun Devil to win, also a Pac-10 record. Head Coach **Tim Esmay** was named the 2010 Pac-10 Coach of the Year, the fourth straight season the winner has come from ASU. Seven Sun Devils were named First Team All-Pac-10: **MacPhee, Blair**, SS/LF **Drew Maggi**, OF **Kole Calhoun**, 1B **Riccio Torrez**, LHP **Mitchell Lambson** and RHP **Jordan Swagerty**. It is the second straight season **Lambson** has earned First Team honors. **Blair, Riccio Torrez**, **Maggi, MacPhee, Calhoun** and **Swagerty** were all honorable mention choices last year. Eight Devils earned Honorable Mention: C **Austin Barnes**, RHP **Jake Borup**, RHP **Merrill Kelly**, SS **Deven Marrero**, RHP **Brady Rodgers**, OF **Johnny Ruettiger**, 3B **Raoul Torrez** and DH

VIE

2010 Sun Devil Leaders

Batting Average: Riccio Torrez, .399

Slugging Percentage: Zack MacPhee, .679

Total Bases: Ri. Torrez/MacPhee, 150

Hits: Riccio Torrez, 91

RBI: Zack MacPhee, 64

HR: Kole Calhoun, 17

Runs Scored: Zack MacPhee, 66

X-Base Hits: Riccio Torrez, 38

Stolen Bases: Drew Maggi, 35

Walks: Kole Calhoun, 62

IP: Seth Blair, 102.0

Strikeouts: Seth Blair, 98

Wins: Seth Blair, 12

ERA: Brady Rodgers, 2.03

Saves: Jordan Swagerty, 14

Appearances: Mitchell Lambson, 37

Games Started: Blair/Kelly, 17 Zach Wilson. This is the third straight season Raoul Torrez has earned honorable mention.

Academic All-Pac-10:

Three Sun Devils earned Academic All-Pac-10 honors, led by sophomore 1B **Riccio Torrez**, who was named to the First Team. Junior RHP **Seth Blair** and junior OF Matt **Newman** were each named to the Second Team. Blair was a First Team choice in 2009, while Newman repeats as a member of the Second Team.

Stopper of the Year Finalist:

Sophomore closer **Jordan Swagerty** has been named one of five finalists for the 2010 Stopper of the Year Award. Swagerty, the only finalist from the Pac-10, has a school record 14 saves this season, most in the Pac-10 Conference.

Golden Spike Semifinalist:

Sophomore 2B **Zack MacPhee** was named one of 30 semifinalists for the Golden Spikes Award. This is the fourth straight season Arizona State has had a semifinalist.

Sun Devil Grads:

Seniors **Kole Calhoun**, **Raoul Torrez** and **Josh Spence** all earned their BIS degrees from Arizona State on Saturday. The three traveled with the team to Tucson on Friday, then drove back to Tempe on Saturday morning to participate in graduation ceremonies. They then drove back to Tucson, making it in time for batting practice. To cap off the day, **Calhoun** hit his 10th home run of the season during a 12-4 victory.

College World Series Legends:

Four former Sun Devil greats were named to the College World Series Legends Team, named to honor the final year of the College World Series at Rosenblatt Stadium. **Eddie Bane**, **Sal Bando**, **Bob Horner** and **Barry Bonds** all represent Arizona State on the 28-man team. The four ASU greats ties Texas for most players on the team. **Bando** (1965) and **Horner** (1977) both won the Most Outstanding Player award at the College World Series. **Bane** pitched in the CWS in 1972 and 1973, **Bando** appeared in 1964 and 1965, **Bonds** in 1983 and 1984 and **Horner** went to the College World Series in 1976, 1977 and 1978.

Double Up:

The Sun Devils were in a twin-killing mood in the series finale against Washington, turning five double plays against the Huskies to tie the school record. ASU had turned five double plays four other times (2008, 1999, 1989 and 1985).

50-Win Threshold:

For the 48th straight season and 50th overall, Arizona State baseball has surpassed the 30 win total. For the fourth straight year and 31st time overall, the Sun Devils have topped the 40-win mark. This is the 18th time in school history and the second straight year that ASU has won 50 games.

All-Tempe Regional Team:

Six Sun Devils were named to the All-Tempe Regional Team, led by Most Outstanding Player Kole Calhoun. Calhoun was joined by Zack MacPhee, Deven Marrero, Riccio Torrez, Seth Blair and Merrill Kelly.

92nd Major Leaguer:

On Sunday April 11, former Sun Devil pitcher **Mike Leake** made his Major League Debut for the Cincinnati Reds, becoming the 92nd Arizona State baseball player to play in the Major Leagues. **Leake**, who was the 8th overall pick in the 2009 MLB Draft, became the 21st player since Major League Baseball began the draft in 1965 to make his big league debut without playing in the Minor Leagues. **Leake** is the first player to accomplish the feat since Xavier Nady in 2000, and the first pitcher since **Darren Dreifort** in 1994. He also becomes the third Sun Devil to do it, joining **Eddie Bane** (1973) and **Bob Horner**





All-Decade Team

Petey Paramore **Tuffy Gosewisch** Jeff Larish Eric Sogard **Dustin Pedroia Brett Wallace Dennis Wyrick** Jeremy West **Travis Buck** Andre Ethier Jason Kipnis Colin Curtis Ike Davis Mitch Jones **Casey Myers** Mike Leake Jason Urquidez Josh Satow **Brett Bordes** Zechry Zinicola **Brooks** Conrad Steve Garrabrants Andrew Romine Jon Switzer Mike Esposito



(1978). Leake pitched in the 2007 and 2009 College World Series.

We (Still) Like Ike:

On Monday April 19, former Sun Devil infielder/pitcher **Ike Davis** made his Major League Debut for the New York Mets, becoming the 93rd Arizona State baseball player to play in the Major Leagues. **Davis**, who was the 18th pick in the 2008 MLB Draft, becomes the second Sun Devil to make his Major League debut in 2010, joining **Mike Leake**. **Davis** was a three-time All-Pac-10 First Team selection and a Unanimous First Team All-American in 2008. **Davis** was 2-4 with an RBI in his debut. **Davis** homered in the 2007 College World Series.

Swipe Here:

Sophomore **Drew Maggi** has been a stolen base machine in 2010, stealing 35 bases. **Maggi** stole four in the win over Washington State on April 10 to tie the school record for stolen bases in a game. **Maggi** becomes only the ninth player in school history to steal 20+ bases in back-to-back seasons.

Sun Devils with 20+ Stolen Bases in Consecutive Seasons

John Ruedy- 25 in 1963, 31 in 1964 Gary Atwell- 21 in 1972, 21 in 1973 Ken Landreaux- 24 in 1975, 34 in 1976 Kevin Romine- 27 in 1981, 59 in 1982 Oddibe McDowell- 36 in 1983, 36 in 1984 Mike Kelly- 20 in 1990, 23 in 1991 Willie Bloomquist- 33 in 1998, 32 in 1999 Jason Kipnis- 24 in 2008, 27 in 2009 Drew Maggi- 21 in 2009, 35 in 2010

Criminal Duo:

Sophomores Drew Maggi and Riccio Torrez have each stolen 20+ bases in 2010, becoming the 15th set of teammates in school history to steal 20 or more bags in the same season. Teammates with 20+ Stolen Bases in Same Season 1964- John Ruedy (31) and Jack Handley (26) 1969- Roger Detter (26), Paul Ray Powell (20) and Lenny Randle (20) 1972- Alan Bannister (28), Bump Wills (26) and Gary Atwell (21) 1973- Gary Atwell (21) and Dennis Kendrick (20) 1975- Ken Landreaux (24) and Bob Pate (20) 1981- Lemmie Miller (34), Ricky Nelson (27), Kevin Romine (27) and Donnie Hill (22) 1982- Kevin Romine (59), Doug Baker (24) and Mike Pagel (20) 1983- Oddibe McDowell (36) and Steve Moses (20) 1984- Oddibe McDowell (36) and Barry Bonds (30) 1987- Mike Benjamin (30) and John Finn (23) 1990- Fernando Vina (20) and Mike Kelly (20) 1998- Willie Bloomquist (33), Mikel Moreno (27) and Andrew Beinbrink (20) 1999- Jay Sitzman (33) and Willie Bloomquist (32)

2009- Jason Kipnis (27) and Drew Maggi (21)

2010- Drew Maggi (35) and Riccio Torrez (20)

Rare Occurrence:

The 1-0 win over Oregon on April 1 was a rare occurrence indeed. The last time the Sun Devils were involved in a 1-0 ballgame was back in 2000, when they beat the Oregon State Beavers 1-0 on April 7.

Team Captains:

The 2010 Sun Devils are led by two team captains in the College World Series. Senior **Raoul Torrez** is in his second season as a captain after serving with **Mike Leake** as co-captain last





season. Joining Torrez will be senior Kole Calhoun. Torrez is in his fourth year with the program, while Calhoun is in his second.

Turn His Swag On:

On March 21 against Houston, **Jordan Swagerty** proved his worth to the Sun Devils yet again. The ASU closer had spent the first 8.2 innings behind the plate as the starting catcher, but when the Devils needed the door slammed on the Cougars, **Swagerty** was ready. He shed his catcher's gear, grabbed his glove and closed the door on the Cougars, picking up his seventh save of the season. It marked the first time since 2006 that an ASU player caught and pitched in the same inning. The last Sun Devil to do it was **CJ Retherford**, who did it against Prairie View A&M in the 2006 NCAA Tournament in Houston. Just for good measure, **Swagerty** did it again against USC on April 17, catching the first 8.2 innings before retiring the last batter and earning the save.

Award Semifinalists:

Seth Blair has been named a semifinalist for the Pitcher of the Year Award, while **Drew Maggi** has been named a finalist for the Brooks Wallace Award (outstanding shortstop). **Zack MacPhee** has been named a semifinalist for the Howser Award.

Man vs. Food Visits Packard:

Hit Travel Channel show Man vs. Food made a stop in Phoenix, and one of the spots they visited was Packard Stadium. Host **Adam Richman** threw out the first pitch for the Friday night game vs. Houston, then filmed a segment for the show on the field on Saturday. Assistant Coach **Ken Knutson** made a special guest appearance in the episode, which is scheduled to air sometime in June.

Quality Time With A Hall of Famer:

Several Sun Devils got a thrill in Surprise, as they got a chance to meet Hall of Famer **Nolan Ryan**. **Ryan**, who is President of the Texas Rangers, was signing autographs for fans as the Devils took the field. He was in front of ASU's dugout, and several Sun Devils were able to shake his hand, pose for a photo or get an autograph before going out for pre-game stretching.

Players of the Week:

Sophomore **Zack MacPhee** was named the Pac-10 Player of the Week, The NCBWA's National Hitter of the Week and a Louisville Slugger National Player of the Week by *Collegiate Baseball* following opening weekend against Northern Illinois. It was the third straight season a Sun Devil has been named the Pac-10 Player of the Week following opening weekend. **MacPhee** also earned the award following the San Diego and Washington State games. Sophomore **Jake Borup** was named the Pac-10 Pitcher of the Week and a Louisville Slugger National Player of the Week by *Collegiate Baseball* following the Cal series. It was the first weekly honor of **Borup's** career. **Drew Maggi** was named the Pac-10 Player of the Week following the Oregon series, the first conference honor of his career. **Riccio Torrez** was the Pac-10 Player of the Week after the USF/UCLA week. **Brady Rodgers** was the Pac-10 Pitcher of the Week after the Arizona game. **Kole Calhoun** was named the Pac-10 Player of the Week and a Louisville Slugger National Player of the Week following the Oregon State series.

Another ASU Hall of Famer:

Alan Bannister will become the sixth Sun Devil in the College Baseball Hall of Fame during Fourth of July weekend in Lubbock, Texas. **Bannister** was a member of the 8-man 2010 Hall of Fame class that was announced by the College Baseball Foundation. **Bannister** played three seasons at ASU from 1970 to 1972, earning First Team All-American honors in 1971 and 1972. The shortstop was a career .355 hitter and was the #1 pick in the 1973 January MLB Draft. He played 12 seasons in the Majors.

Triple The Fun:

On March 9, 1963, the Sun Devils hit six triples in a 12-0 win over Utah State, setting a school record. That record stood for 47 years, until ASU tied it on February 20 during the second game of the doubleheader with Northern Illinois. In ASU's 26-1 win in seven innings, the Devils collected six three-baggers, tying the school record. The NCAA record is seven, set in 1976 and tied in 1992. ASU had not had more than four triples in a game since 1975. The six triples also tied the Pac-10 record, set in 1945. So far in 2010, ASU has tripled 36 times. The school record is 58, set in 1970.

Family Ties:

Arizona State baseball has become a true family affair in recent years. Junior OF **Matt Newman** has Maroon and Gold in his blood, as his father, **Randy**, was a pitcher for the Sun Devils in 1981 and 1982, winning 15 career games and the 1981 National Championship. Last season, **Matt** and **Randy** joined a select list as a father-son combo who both played in the College World Series...Sophomore OF **Johnny Ruettiger** is the nephew of **Rudy Ruettiger**, the former Notre Dame football player who had a movie about his life made...Senior **Danny Duffy** is the brother of former Sun Devil and Major Leaguer **Chris Duffy**, who played for ASU in 2001...Freshman catcher **Kyle Arnsberg** is the son of former Major Leaguer and current Toronto Blue Jays pitching coach





Brad Arnsberg...Freshman shortstop **Deven Marrero** is the cousin of **Chris Marrero**, a rising star in the Washington Nationals' system.

Brotherly Love:

Last season, the Sun Devils boasted a set of brothers who started next to each other in the infield, marking the first time in school history that brothers started next to each other on the diamond. In Omaha, when **Raoul Torrez** manned the hot corner for the Devils and his brother **Riccio** handled first base, they became the first brother duo since 2004 to start a game in the College World Series. The **Torrez** brothers are the fifth set of brothers to suit up for the same Sun Devil team. They are joined this season by **Drew** and **Beau Maggi**, who become the sixth brother tandem to play for ASU. **Drew** enters his sophomore season, while his brother **Beau** begins his freshman year. The other Sun Devil brothers to play on the same teams are **Kevin** and **Pat Dukes** (1980-81), **Dale** and **Larry Eiler** (1976-78), **John** and **Tom Sain** (1973) and **Brett** and **Greg Bordes** (2005-06).

The Mayor of Omaha:

Kole Calhoun had a memorable trip to Omaha for the 2009 College World Series, earning All-CWS honors thanks to his .563 average over the four games. **Calhoun** drove in 11 runs, slugged 1.250 and hit three home runs, including a grand slam. He became only the fourth Sun Devil to ever hit a grand slam at the College World Series, joining **Sal Bando** (1965), **Bob Horner** (1978) and **Michael Collins** (1998). **Calhoun** quickly became a fan favorite at Rosenblatt Stadium, collecting his own cheering section in left field. **Calhoun** will look for re-election in 2010, this time in right field.

School Ties:

Many players on the ASU roster are quite familiar with one another. The Sun Devils have five student-athletes who all attended Brophy Prep in Phoenix. **Raoul** and **Riccio Torrez**, **Drew** and **Beau Maggi** and **Matt Newman** all played on the Brophy baseball team. Josh Spence, Jimmy Patterson and Xorge Carrillo all played for Central Arizona in 2008, while **Patterson** and **Carrillo** also played together at McClintock High School in Tempe, along with **Daniel Milner**. Josh Moody and **Zack MacPhee** both played at Sandra Day O'Connor in Phoenix.

Double Duty:

Sophomore OF **Brandon Magee** is no stranger to ASU athletics, playing linebacker for the Sun Devil football team. **Magee** joins **Mike Jones** as recent Sun Devils who played both football and baseball. **Jones** played football from 2005 to 2008, while splitting time with baseball from 2006 to 2008. Magee recorded 34 tackles in 2009, including seven for loss with two QB sacks. He also intercepted a pass while playing in all 12 games. **Magee** collected his first career hit against UC Riverside in Surprise.

1,000 Times Yes:

With its 8-0 win over Northern Illinois on February 19, Arizona State recorded its 1,000th victory at Packard Stadium. Winkles Field-Packard Stadium at Brock Ballpark has been the home field of the Sun Devils since 1974, with the exception of the 2002 season when ASU played at Hohokam Park in Mesa during Packard renovations. ASU has compiled a home record of **1,035-272-1** at Packard Stadium.

Pac-10 Picks:

The Sun Devils were picked to win the Pac-10 Championship by the Pac-10 coaches for the second straight year, proving the coaches correct when they captured the 2010 crown. ASU received seven of the nine first place votes. This was the third time in school history Arizona State has been picked to win the conference, joining 2007 and 2009.

Leader of the Pac:

Since the 2000 season, the Arizona State Sun Devils have been the most consistent program in the Pac-10 conference. Since 2000, ASU leads the Pac-10 in wins (485), conference wins (177), NCAA Tournament appearances (11), Top 25 finishes (10), All-Americans (33), draft picks (80) and First Team All-Pac-10 players (54). The Devils have won four Pac-10 titles since 2000, including 2010.

Feeling The Draft:

Ten members of the Sun Devils were drafted during the 2010 MLB Draft, led by junior RHP **Seth Blai**r who was the 46th overall choice by the St. Louis Cardinals in the Compensation A Round of the draft. Entering the 2010 season, 22 members





of the Sun Devils had previously been drafted, including three who had been drafted twice before. Arizona State has had 368 players drafted since the draft began in 1965, most in the NCAA. ASU has 15 draft eligible players on its roster, including **Andy Workman**, who missed the season with an injury, and **Danny Duffy**, who had to sit out this season due to NCAA transfer rules.

Player	Round	Pick	Team
Seth Blair	Comp A	46th	St. Louis Cardinals
Jordan Swagerty	2nd	75th	St. Louis Cardinals
Merrill Kelly	8th	251st	Tampa Bay Rays
Kole Calhoun	8th	264th	Los Angeles Angels
Josh Spence	9th	274th	San Diego Padres
Drew Maggi	15th	447th	Pittsburgh Pirates
Jimmy Patterson	18th	551st	Tampa Bay Rays
Raoul Torrez	21st	631st	Arizona Diamondbacks
Xorge Carrillo	23rd	693rd	San Diego Padres
Jake Borup	23rd	711th	Philadelphia Phillies

I Would Walk 500 Miles...:

Arizona State will travel 1,467 miles from Tempe, Arizona to Omaha, Nebraska, the happiest 1,467 miles ever traveled. The weather in Omaha is expected to be in the mid to upper 80's with around 60% humidity and a chance of thunderstorms. In Tempe, temperatures are expected to exceed 100 degrees.

2010 ASU Baseball Banquet Award Winners:

Arizona State Baseball held its 26th Annual Awards Banquet on June 1, where it announced the winners of the 2009 team awards. The winners were:

awards. The winners were.	
Mr. Fireman	Jordan Swagerty and Mitchell Lambson
Jim Henderson Courage Award	Riccio Torrez
Casey Myers Academic Award	Matt Newman
Phill Lowery Comeback Player Award	Zach Wilson and Jake Borup
Alvin Davis Leadership Award	Raoul Torrez and Kole Calhoun
Developmental MVP	Andrew Aplin
Newcomer of the Year	Brady Rodgers and Deven Marrero
Bob Eger Award	Kole Calhoun
Outstanding Offensive Player	Zack MacPhee
Outstanding Defensive Player	Raoul Torrez
Pitcher of the Year	Seth Blair
Jim Brock/Mr. Sun Devil Award	Drew Maggi
Bobby Winkles Award	Johnny Ruettiger
The Tillman	Merrill Kelly
On Deck Circle MVP	Zack MacPhee





Career Highs Set In 2010:

SETH BLAIR-

Wins- 12 (Previous: 7 in 2009) Single Game Innings Pitched: 8.0 vs. Washington, 4/23/10 (Previous: 7.2 vs. Oregon, 5/17/09) Single Game Strike Outs: 9, twice (TIED- Previous: at Cal, 4/26/09)

KOLE CALHOUN-

Walks- 62 (Previous: 42 in 2009) Home Runs- 17 (Previous: 12 in 2009) Single Game Walks: 5 vs. Arkansas, 6/12/10 (ties school record)

ZACK MacPHEE-

Triples- 14 (Previous: 1 in 2009) Hits- 87 (Previous: 55 in 2009) RBI- 64 (Previous: 39 in 2009) Single Game Hits: 4 (twice) (Previous: 3 several times in 2009) Single Game RBI: 5 vs. Northern Illinois, 2/20/10 (Previous: 4 vs. Hawai'i, 4/21/09)

DREW MAGGI-

Hits- 84 (Previous: 56 in 2009) Stolen Bases- 35 (Previous: 21 in 2009) RBI- 39 (Previous: 24 in 2009) Doubles- 10 (Previous: 5 in 2009) Single Game Hits- 4 (several times) (Previous: 3, twice) Single Game Stolen Bases- 4 at Washington State, 4/10/10 (ties school record)

JOHNNY RUETTIGER-

Hits- 64 (Previous: 36 in 2009) RBI- 35 (Previous: 13 in 2009)

RAOUL TORREZ-

RBI- 45 (Previous: 35 in 2008)

RICCIO TORREZ-

Hits- 91 (Previous: 42 in 2009) RBI- 53 (Previous: 37 in 2009) HR- 10 (Previous: 6 in 2009) Doubles- 27 (Previous: 8 in 2009) Single Game Hits- 4 (several times) (Previous: 3, several times)

ZACH WILSON-

Hits- 64 (Previous: 22 in 2009) RBI- 45 (Previous: 9 in 2009) Doubles- 17 (Previous: 3 in 2009) HR- 8 (No homers entering 2010) Single Game Hits- 3 (several times) (Previous: 2, several times) Single Game RBI- 5 vs. Houston, 3/20/10 (Previous: 2, several times)



Postseason Honors

Pac-10 Player of the Year Zack MacPhee

Pac-10 Pitcher of the Year Seth Blair

Pac-10 Coach of the Year Tim Esmay

First Team All-Pac-10

Zack MacPhee, 2B Seth Blair, RHP Drew Maggi, SS/LF Riccio Torrez, 1B Kole Calhoun, OF Jordan Swagerty, RHP Mitchell Lambson, LHP

Honorable Mention All-Pac-10

Raoul Torrez, 3B Zach Wilson, DH Austin Barnes, C Jake Borup, RHP Merrill Kelly, RHP Johnny Ruettiger, OF Deven Marrero, SS Brady Rodgers, RHP

Academic All-Pac-10

Riccio Torrez, First Team Seth Blair, Second Team Matt Newman, Second Team

Lousiville Slugger All-American

Zack MacPhee, First Team Seth Blair, Second Team Jordan Swagerty, Third Team Riccio Torrez, Third Team

Rivals.com All-American

Zack MacPhee, First Team

Freshman All-American

Brady Rodgers (*Collegiate Baseball*, 1st Team NCBWA) Deven Marrero (*Collegiate Baseball*, 2nd Team NCBWA)



Where ASU	<u>Ranks In'</u>	<u> The Pac-10 (1</u>	<u>[hru Supers)</u>
Batting Category			
Batting Average			
Slugging %	539	1	N/A
Runs Scored	513	1	N/A
Hits	715	1	N/A
RBI	464	1	N/A
Doubles	145	1	N/A
Triples	37	1	N/A
Home Runs	68	1	N/A
On Base %		1	N/A
Walks	314	1	N/A
Hit By Pitch	68	6	WSU 100
Stolen Bases			
Pitching Category	ASU	Rank	Leader
ERA	3.14	2	UCLA 2.97
Opp. Batting Average	239	2	UCLA
Strike Outs			
Hits Allowed	480	2	UCLA 454
Runs Allowed	231	2	UCLA 223
ER Allowed	189	2	UCLA 186
Walks	160	2	Oregon 151
HR Allowed	35	T-2	Cal
Wild Pitches	30	7	Oregon 43
Fielding %		1	N/A
I			

Errors				88
		At A Glan		7
	Devils Score First			
Oppo	nent Scores Firs	t		
Lead	ing After 7th		47-0	
Lead	ing After 8th			
	after 7th			
	after 8th			
	ng after 7th			
Trailir	ng after 8th			
	mit No Errors			
	mit 1 or More Erro			
	er Pitches 7 or Me			
Starte	er Pitches Less T	han 7		
	Games			
	Games			

_	
	Individual Pac-10 Leaders Thru Supers
	Zack MacPhee
	Batting Avg
	Slugging %2
	OBPT-1
	RBI
	Runs1
	HitsT-2 Triples141
	HRs9
	Total Bases
	Stolen Bases
	WalksT-3
	Kole Calhoun
	RBI4
	Walks1
	HRs2
	Runs3
	Drew Maggi
	Runs6
	Hits4
	Walks
	Stolen Bases1
	Riccio Torrez
	Batting Avg
	OBPT-1
	Slugging3
	Runs
	КЫЭ
	Johnny Ruettiger Batting AvgT-9
	OBP4574
	Individual Pac-10
	Pitching Leaders
	Thru Supers
	Mitchell Lambson
	ERA3
	Opp. BA1621
	Apps1
	Ks
	Merrill Kelly
	WinsT-4
	Jaka Damm
	Jake Borup Wins
	wins1-2
	Seth Blair
	Ks6
	Wins121
	Jordan Swagerty
	Saves14
	Apps5
	Brady Bodgors
	Brady Rodgers ERA1

RUNS BY INNING	
-----------------------	--

			L								
	1	2	3	4	5	6	7	8	9	EX	TOTAL
ASU	54	42	86	60	73	63	64	54	14	3	513
OPP	33	44	13	28	25	23	25	19	20	1	231





2010 STATISTICS

Record: 52-8 Home: 36-3 Away: 12-5 Neutral: 4-0 Pac-10: 20-7

Player	AVG	GP-GS	AB	R	H	2B	3B	HR	RBI	TE	B SI	G%	BB	HBP	SO	GDP	OB%	SF	SH	SB-ATT	PO		E	
Torrez, Riccio	.399	57-57	228	65	91	27	1	10	53	150		558	19	23	39	6	.491	1	0	20-24	436	39	4	.992
MacPhee, Zack	.394	55-54	221	66	87	8	14	9	64	150).6	579	40	4	38	4	.491	2	1	19-23	93	168	10	.963
Marrero, Deven	.392	40-35	148	30	58	11	3	6	41	93	3.6	528	13	1	24	2	.439	2	2	11-12	35	86	9	.931
Carrillo, Xorge	.353	16-8	34	10	12	3	0	2	7	21	6	518	6	0	2	1	.439	1	0	1-1	87	6	1	.989
Swagerty, Jordan	.352	15-12	54	13	19	6	0	0	7	25	. 4	1 63	2	0	15	2	.375	0	0	1-2	94	12	2	.981
Wilson, Zach	.352	48-46	182	38	64	17	2	8	45	109	.5	599	21	4	37	5	.426	2	0	4-8	86	8	1	.989
Ruettiger, Johnny	.352	53-52	182	47	64	7	7	4	35	97	.5	533	30	7	23	2	.457	2	5	10-12	64	0	0	1.000
Aplin, Andrew	.345	40-23	87	24	30	3	2	0	14	37	.4	125	19	2	10	1	.472	0	2	7-9	46	2	0	1.000
Maggi, Drew	.335	60-60	251	54	84	10	3	5	39	115	5.4	158	36	6	51	3	.423	5	6	35-44	104	125	9	.962
Calhoun, Kole	.327	59-59	217	60	71	11	2	17	59	137		531	62	5	38	5	.483	2	2	7-13	112	9	1	.992
Torrez, Raoul	.272	51-49	184	34	50	11	1	3	45	72	2 .3	391	20	8	41	2	.368	0	2	9-12	34	83	6	.951
Barnes, Austin	.262	46-41	141	31	37	12	1	1	22	54		383	17	6	10	3	.361	2	3	5-7	364	24	5	.987
Newman, Matt	.255	44-42	153	32	39	15	1	2	27	62	2 .4	105	25	0	39	2	.352	4	0	4-8	41	4	0	1.000
Milner, Daniel	.667	4-0	3	2	2	1	0	0	1	3	1.0	000	0	0	1	0	.667	0	0	0-0	1	0	0	1.000
Patterson, Jimmy	.333	10-2	15	6	5	3	0	1	4	11	7	733	2	2	4	1	.474	0	0	1-1	1	6	0	1.000
Magee, Brandon	.250	5-0	4	0	1	0	0	0	0	1	2	250	1	0	2	0	.400	0	0	0-0	2	0	0	1.000
DeMichele, Joey	.111	8-0	9	1	1	0	0	0	1	1	1	L11	1	0	2	0	.200	0	0	0-0	3	6	0	1.000
Totals	.338	60-60	2113	513	715	145	37	68	464	1138		539	314	68	376	39	.436	23	23	134-176	1623	651	56	.976
Opponents	.239	60-60	2007	231	480	87	6	35	212	684		341	160	64	537	54	.314	13	27	44-63	1527	580	93	.958
LOB - Team (502), Opp	(417)	. DPs t	urned	- Te	am ((59),	Opp	(51	L). (CI -	Tear	n (O), c	pp (1).	IBB	- Tea	m (5)	, Ne	wman 3,	Calh	oun	2,	
Opp (1). Picked off -	Maggi	L, D. 4,	, Calho	oun 3	, Ma	acPhe	e 3,	Rue	ettig	ger 2	2, то	orre	z, R	i. 1	, Ma	arrer	o 1, '	Torre	z, R	a. 1.				
									-	-														
Player	ERA	W-L	APP	GS	CG S	вно/с	BO S	v	IP	н	R	ER	BE	s so	21	з Зв	HR	AB	B/Av	g WP	HBP	BK	SFA	SHA
Rodgers, Brady	2.03	4-3	21	5	0	0/2		3 7	71.0	49	22	16	11	. 66	12	2 0	3	255	.19	2 2	5	1	2	1
Swagerty, Jordan	2.06	2-0	33	0	0	0/4	1	4 3	35.0	32	11	8	10	46	3	3 0	3	132	.24	2 3	3	0	1	3
Lambson, Mitchell	2.10	8-2	37	0	0	0/4		3 6	58.2	38	16	16	18	90	5	51	5	234	.16	2 2	6	1	1	4
Blair, Seth	3.35	12-0	17	17	0	0/3		0 10	02.0	105	47	38	24	104	16	53	11	390	.26	96	13	1	3	3
Kelly, Merrill	3.57	10-2	17	17	0	0/1		0 9	98.1	89	52	39	37	75	15	5 0	4	369	.24	16	18	2	1	5
Borup, Jake	4.08	11-1	16	15	0	0/0		0 8	31.2	79	42	37	26	63	18	31	4	302	.26	2 2	10	2	4	3
Patterson, Jimmy	4.88	1-0	15	5	0	0/0		0 3	31.1	40	20	17	14	27	9) 0	2	128	.31	3 3	2	0	0	1
Moody, Josh	0.75	2-0	7	0	0	0/1		0 1	L2.0	9	3	1	2	11		2 0	1	44	.20	51	2	0	0	2
Barrett, Jake	3.41	2-0	28	0	0	0/2		2 2	29.0	26	12	11	10	43	3	3 1	2	108	.24		5	1	1	2
Blackford, Alex	4.50	0-0	6	1	0	0/0			L2.0	13	6	6	8			1 0	0	45	.28		0	1	0	3
			-	-	-			-	/ -		-	-	-			-	-				-		-	-
Totals	3.14	52-8	60	60	0	5/5	2	3 54	11.0	480	231	189	160	537	87	76	35	2007	.23	9 30	64	9	13	27
Opponents	7.74	8-52	60	60	1	0/0				715								2113	.33		68	9	23	23
			••		-											,						-		

PB - Team (11), Barnes 6, Swagerty 4, Carrillo 1, Opp (9). Pickoffs - Team (11), Lambson 4, Blair 2, Barnes 2, Kelly 1, Patterson 1, Borup 1, Opp (15). SBA/ATT - Barnes (31-39), Swagerty (13-17), Borup (12-17), Patterson (7-9), Blair (4-9), Kelly (6-8), Lambson (3-6), Carrillo (2-6), Rodgers (6-6), Blackford (2-2), Barrett (1-1), Moody (1-1).

,	Weekly Award Winners
Zack MacPhee-	Collegiate Baseball National Player of the Week (2/22) Pac-10 Player of the Week (2/22) NCBWA National Hitter of the Week (2/2) Pac-10 Player of the Week (4/12)
Jake Borup-	<i>Collegiate Baseball</i> National Player of the Week (3/29) Pac-10 Pitcher of the Week (3/29)
Drew Maggi-	Pac-10 Player of the Week (4/5)
Riccio Torrez-	Pac-10 Player of the Week (5/3)
Brady Rodgers-	Pac-10 Pitcher of the Week (5/10) <i>Collegiate Baseball</i> National Player of the Week (5/10)
Kole Calhoun-	Pac-10 Player of the Week (5/24) <i>Collegiate Baseball</i> National Player of the Week (5/24)

(B)C



2010 NCAA TOURNAMENT STATISTICS

Record:	5-0	Home:	5-0	Away:	0-0	Pac-10:	0-0
---------	-----	-------	-----	-------	-----	---------	-----

Player	AVG	GP-GS	AB	R	н	2в	3в	HR RE	I T	B SI	G%	BB B	IBP	SO G	DP	OB%	SF	SH	SB-AT	ГР	0	А	E FLD%	Б
Aplin, Andrew	.500	3-2	8	2	4	2	0	0	0	б.7	50	2	0	2	1	.600	0	0	1-1		5	0	0 1.000)
MacPhee, Zack	.481	5-5	27	4	13	1	0	1	51	7.6	30	1	0	6	0	.500	0	0	1-1	1	0 1	9	1 .967	1
Torrez, Riccio	.476	5-5	21	7	10	4	0	1	31	7.8	10	1	4	1	1	.577	0	0	4-5	5	7	4	0 1.000)
Wilson, Zach	.375	2-2	8	3	3	1	0	2	21	0 1.2	50	2	0	1	0	.500	0	0	0-0		0	0	0 .000)
Calhoun, Kole	.368	5-5	19	8	7	0	0	4	71	9 1.0	00	8	1	3	0	.571	0	0	0-0		7	1	0 1.000)
Marrero, Deven	.320	5-5	25	3	8	1	0	2 1	1 1	5.6	00	0	0	4	0	.308	1	0	1-2		3	7	1 .909	•
Barnes, Austin	.316	5-5	19	3	6	2	0	0	0	в.4	21	2	1	1	1	.409	0	2	0-0	5	2	4	0 1.000)
Ruettiger, Johnny	.235	5-5	17	5	4	2	1	0	3	в.4	71	6	2	2	0	.480	0	1	2-2		2	0	0 1.000)
Maggi, Drew	.192	5-5	26	3	5	1	0	1	4	9.3	46	2	0	4	0	.250	0	0	2-4		91	2	1.955	5
Torrez, Raoul	.167	5-5	18	2	3	0	0	1	3	5.3	33	4	2	5	0	.375	0	1	0-1		3	9	0 1.000)
Newman, Matt	.000	1-1	5	0	0	0	0	0	0	0.0	00	0	0	2	0	.000	0	0	0-0		0	0	0 .000)
Carrillo, Xorge	.000	1-0	0	0	0	0	0	0	0	0.0	00	0	0	0	0	.000	0	0	0-0		2	0	0 1.000)
Totals	.326	5-5	193	40	63	14	1	12 3	8 11	5.5	96	28	10	31	3	.435	1	4	11-16	15	36	4	4 .982	2
Opponents	.209	5-5	182	18	38	6	0	4 1	85	6.3	808	13	3	53	6	.271	1	0	4-6	14	56	1	9.958	3
LOB - Team (51), Opp	(28).	DPs tur	ned -	Tear	n (6)	, Op	p (6). IBE	- Te	am (1	.), (Calho	oun :	L. Pi	cked	l off	- Ru	ettig	er 1,	Calh	oun	1.		
							_											-					CUN	
Player	ERA	W-L	APP	GS	CG S	HO/C	BO S'	U I	РН	R	ER	BB	so	2в	3в	HR	AB	B/Avg	r WP	HBP	BK	SFA		
Player Lambson, Mitchell	ERA 0.00	W-L 1-0	APP 3	GS 0	CG S	но/С 0/0	BO S	v 1 8.0	Р Н 0 1	R 0	ER 0	BB 1	SO 13	2в 0	3B 0	HR 0	AB 23	B/Avg .043	WP 0	HBP 0	вк 0	SFA O	0	
Player Lambson, Mitchell Patterson, Jimmy	ERA 0.00 0.00	W-L 1-0 0-0	APP 3 2	GS 0 0	CG 5 0 0	HO/C 0/0 0/0	BO S'	V I 0 8. 0 1.	Р Н 0 1 2 2	R 0 0	ER 0 0	BB 1 0	SO 13 2	2B 0 0	3B 0 0	HR 0 0	АВ 23 6	B/Avg .043 .333	WP 0 0	HBP 0 0	вк 0 0	SFA 0 0	0 0	
Player Lambson, Mitchell Patterson, Jimmy Swagerty, Jordan	ERA 0.00 0.00 1.69	W-L 1-0 0-0 1-0	APP 3 2 2	GS 0 0 0	CG 5 0 0 0	SHO/C 0/0 0/0 0/0	BO S	V I 0 8. 0 1. 0 5.	Р Н 0 1 2 2 1 3	R 0 0 1	ER 0 0 1	BB 1 0 0	SO 13 2 7	2B 0 0 0	3B 0 0 0	HR 0 0 1	AB 23 6 19	B/Avg .043 .333 .158	WP 0 0 0	HBP 0 0 0	BK 0 0 0	SFA 0 0 0	0 0 0	
Player Lambson, Mitchell Patterson, Jimmy Swagerty, Jordan Kelly, Merrill	ERA 0.00 0.00 1.69 2.51	W-L 1-0 0-0 1-0 1-0	APP 3 2 2 2	GS 0 0 0 2	CG 5 0 0 0 0	HO/C 0/0 0/0 0/0 0/0	BO S'	V I 0 8. 0 1. 0 5. 0 14.	P H 0 1 2 2 1 3 1 10	R 0 1 5	ER 0 0 1 4	BB 1 0 0 6	SO 13 2 7 13	2B 0 0 0 2	3B 0 0 0 0	HR 0 0 1 0	AB 23 6 19 53	B/Avg .043 .333 .158 .189	WP 0 0 0 0	HBP 0 0 0 2	ВК 0 0 0 0	SFA 0 0 0	0 0 0	
Player Lambson, Mitchell Patterson, Jimmy Swagerty, Jordan Kelly, Merrill Blair, Seth	ERA 0.00 0.00 1.69 2.51 4.50	W-L 1-0 0-0 1-0 1-0 1-0	APP 3 2 2 2 2 2	GS 0 0 2 2	CG 5 0 0 0 0 0	BHO/C 0/0 0/0 0/0 0/0 0/0	BO S	V I 0 8. 0 1. 0 5. 0 14. 0 12.	P H 0 1 2 2 1 3 1 10 0 12	R 0 1 5 6	ER 0 1 4 6	BB 1 0 0 6 2	SO 13 2 7 13 14	2B 0 0 2 2	3B 0 0 0 0	HR 0 1 0 1	AB 23 6 19 53 45	B/Avg .043 .333 .158 .189 .267	WP 0 0 0 0 0 0	HBP 0 0 0 2 1	BK 0 0 0 0	SFA 0 0 0 0 0	0 0 0 0	
Player Lambson, Mitchell Patterson, Jimmy Swagerty, Jordan Kelly, Merrill Blair, Seth Rodgers, Brady	ERA 0.00 0.00 1.69 2.51 4.50 4.50	W-L 1-0 0-0 1-0 1-0 1-0 0-0	APP 3 2 2 2 2 2 1	GS 0 0 2 2 0	CG 2 0 0 0 0 0 0	HO/C 0/0 0/0 0/0 0/0 0/0 0/0	BO S	V 1 0 8. 0 1. 0 5. 0 14. 0 12. 0 2.	P H 0 1 2 2 1 3 1 10 0 12 0 2	R 0 1 5 6	ER 0 1 4 6	BB 1 0 6 2 0	SO 13 2 7 13 14 0	2B 0 0 2 2 0	3B 0 0 0 0 0	HR 0 1 0 1 1	AB 23 6 19 53 45 8	B/Avg .043 .333 .158 .189 .267 .250	WP 0 0 0 0 0 0 0 0	HBP 0 0 2 1 0	BK 0 0 0 0 0	SFA 0 0 0 0 0 0 0	0 0 0 0 0	
Player Lambson, Mitchell Patterson, Jimmy Swagerty, Jordan Kelly, Merrill Blair, Seth Rodgers, Brady Barrett, Jake	ERA 0.00 1.69 2.51 4.50 4.50 5.40	W-L 1-0 0-0 1-0 1-0 1-0 0-0 0-0	APP 3 2 2 2 2 1 2	GS 0 0 2 2 0 0	CG 2 0 0 0 0 0 0 0	BHO/C 0/0 0/0 0/0 0/0 0/0 0/0 0/0	BO S'	V I 0 8. 0 1. 0 1. 0 14. 0 12. 0 2. 0 1.	P H 0 1 2 2 1 3 1 10 0 12 0 2 2 2	R 0 1 5 6 1	ER 0 1 4 6 1	BB 1 0 6 2 0 1	SO 13 2 7 13 14 0 1	2B 0 0 2 2 0 1	3B 0 0 0 0 0 0	HR 0 1 0 1 1 0	AB 23 6 19 53 45 8 6	B/Avg .043 .333 .158 .189 .267 .250 .333	WP 0 0 0 0 0 0 0 0 0 0 0 0 0 0 0 0 0 0 0	HBP 0 0 2 1 0 0	BK 0 0 0 0 0 0	SFA 0 0 0 0 0 0 0	0 0 0 0 0 0	
Player Lambson, Mitchell Patterson, Jimmy Swagerty, Jordan Kelly, Merrill Blair, Seth Rodgers, Brady	ERA 0.00 0.00 1.69 2.51 4.50 4.50	W-L 1-0 0-0 1-0 1-0 1-0 0-0	APP 3 2 2 2 2 2 1	GS 0 0 2 2 0	CG 2 0 0 0 0 0 0	HO/C 0/0 0/0 0/0 0/0 0/0 0/0	BO S'	V 1 0 8. 0 1. 0 5. 0 14. 0 12. 0 2.	P H 0 1 2 2 1 3 1 10 0 12 0 2 2 2	R 0 1 5 6	ER 0 1 4 6	BB 1 0 6 2 0	SO 13 2 7 13 14 0	2B 0 0 2 2 0	3B 0 0 0 0 0	HR 0 1 0 1 1	AB 23 6 19 53 45 8	B/Avg .043 .333 .158 .189 .267 .250	WP 0 0 0 0 0 0 0 0 0 0 0 0 0 0 0 0 0 0 0	HBP 0 0 2 1 0	BK 0 0 0 0 0	SFA 0 0 0 0 0 0 0	0 0 0 0 0	
Player Lambson, Mitchell Patterson, Jimmy Swagerty, Jordan Kelly, Merrill Blair, Seth Rodgers, Brady Barrett, Jake	ERA 0.00 1.69 2.51 4.50 4.50 5.40	W-L 1-0 0-0 1-0 1-0 1-0 0-0 0-0	APP 3 2 2 2 2 1 2	GS 0 0 2 2 0 0	CG 2 0 0 0 0 0 0 0	BHO/C 0/0 0/0 0/0 0/0 0/0 0/0 0/0	BO S	V I 0 8. 0 1. 0 1. 0 14. 0 12. 0 2. 0 1.	P H 2 2 1 3 1 10 0 12 0 2 2 2 0 6	R 0 1 5 6 1	ER 0 1 4 6 1	BB 1 0 6 2 0 1	SO 13 2 7 13 14 0 1	2B 0 0 2 2 0 1	3B 0 0 0 0 0 0	HR 0 1 0 1 1 0	AB 23 6 19 53 45 8 6	B/Avg .043 .333 .158 .189 .267 .250 .333	WP 0 0 0 0 0 0 0 0 0 0 0 0 0 0 0 0 0 0 0	HBP 0 0 2 1 0 0 0	BK 0 0 0 0 0 0	SFA 0 0 0 0 0 0 0 1	0 0 0 0 0 0 0	
Player Lambson, Mitchell Patterson, Jimmy Swagerty, Jordan Kelly, Merrill Blair, Seth Rodgers, Brady Barrett, Jake Borup, Jake	ERA 0.00 1.69 2.51 4.50 4.50 5.40 6.00 3.00	W-L 1-0 0-0 1-0 1-0 1-0 0-0 0-0 1-0	APP 3 2 2 2 2 2 1 2 1	GS 0 0 2 2 0 0 1	CG 5 0 0 0 0 0 0 0 0	BHO/C 0/0 0/0 0/0 0/0 0/0 0/0 0/0 0/0	BO S'	7 1 0 8. 0 1. 0 5. 0 14. 0 12. 0 2. 0 1. 0 2. 0 1. 0 1. 0 1.	P H 0 1 2 2 1 3 1 10 0 12 0 2 2 2 0 6 0 38	R 0 1 5 6 1 4	ER 0 1 4 6 1 4	BB 1 0 6 2 0 1 3 13	SO 13 2 7 13 14 0 1 3	2B 0 0 2 2 0 1 1	3B 0 0 0 0 0 0 0	HR 0 1 0 1 1 0 1	AB 23 6 19 53 45 8 6 22	B/Avg .043 .333 .158 .189 .267 .250 .333 .273	WP 0	HBP 0 0 2 1 0 0 0 3	BK 0 0 0 0 0 0 0	SFA 0 0 0 0 0 0 0	0 0 0 0 0 0 0	

PB - Team (1), Barnes 1. Pickoffs - Team (2), Lambson 1, Barnes 1, Opp (2). SBA/ATT - Barnes (4-5), Borup (3-3), Lambson (0-1), Kelly (1-1), Blair (0-1).



B

vie

CAREER COLLEGE WORLD SERIES STATISTICS

Player	AVG	GP-GS	AB	R	н	2B	3в	HR	RBI	TB	SLG%	BB	HBP	SO	GDP	OB%	SF	SH	SB-ATT	PO	A	E FLD%
Calhoun, Kole	.563	4-4	16	5	9	2	0	3	11	20	1.250	3	1	3	0	.650	0	0	0-0	1	0	0 1.000
Wilson, Zach	.500	2-0	2	0	1	0	1	0	1	3	1.500	0	0	0	0	.667	0	0	0-0	0	0	0.000
Rueetiger, Johnny	.385	4-4	13	3	5	1	0	0	0	6	.462	3	1	4	0	.529	0	0	0-0	0	0	0.000
MacPhee, Zack	.333	4-4	12	2	4	2	0	0	3	6	.500	3	0	3	0	.467	0	1	1-1	8	8	1 .941
Torrez, Raoul	.267	5-3	15	2	4	0	0	0	1	4	.250	1	0	5	0	.313	0	0	0-0	1	4	1 .833
Maggi, Drew	.222	4-4	18	3	4	0	0	0	3	4	.222	2	0	7	1	.300	0	0	1-1	7	12	1 .950
Newman, Matt	.176	4-4	17	1	3	0	0	0	0	3	.176	1	0	7	0	.222	0	0	1-1	4	0	0 1.000
Torrez, Riccio	.000	3-2	9	1	0	0	0	0	0	0	.000	1	0	2	1	.100	0	0	0-0	17	3	1 .952
Barnes, Austin	.000	1-0	1	0	0	0	0	0	0	0	.000	0	0	0	0	.000	0	0	0-0	0	0	0 .000

Player	ERA	W-L	APP	GS	CG	SHO/CBC	o sv	IP	н	R	ER	BB	so	2в	3B	HR	AB B/A	Avg	WP F	IBP	BK	SFA	SHA
Swagerty, Jordan	3.38	0-0	2	0	0	0/0	0	2.2	5	1	1	1	4	1	0	0	13 .3	385	0	0	0	0	0
Lambson, Mitchell	5.00	1-2	3	0	0	0/0	0	9.0	8	5	5	2	13	1	0	3	32 .2	250	0	0	0	0	2
Blair, Seth	99.00	0-0	1	0	0	0/0	0	0.0	2	2	2	1	0	1	0	0	2 1.0	000	0	0	0	0	0





FINAL 2010 PAC-10 STATISTICS


Record: 20-7 Home: 10-2 Away: 10-5 Pac-10: 20-7

Player	AVG	GP-GS	AB	R	н	2в	3в	uр	RBI	тв	SLG%	BB	HBP	so	GDP	OB%	SF	SH	SB-ATT	PO	А	Е	FLD%
-													0		GDI			1				_	
Marrero, Deven	.388		67	13	26	6	1	3	14	43	.642	5	Ŭ	13	T	.431	0	T	5-5	13	29	3	
Torrez, Riccio	.372	27-27	113	22	42	11	0	4	23	65	.575	7	5	23	2	.429	1	0	7-9	244	16	2	.992
Ruettiger, Johnny	.348	25-25	92	16	32	1	4	1	13	44	.478	10	2	12	1	.423	0	1	4-5	34	0	0	1.000
Calhoun, Kole	.340	27-27	100	28	34	7	0	9	28	68	.680	27	1	14	3	.484	0	1	2-4	39	3	0	1.000
Maggi, Drew	.327	27-27	113	23	37	2	1	4	13	53	.469	19	1	25	2	.429	0	2	19-22	47	63	4	.965
MacPhee, Zack	.327	26-25	98	28	32	3	5	4	18	57	.582	21	3	20	3	.455	1	1	8-11	44	95	5	.965
Swagerty, Jordan	.300	8-7	30	6	9	1	0	0	4	10	.333	2	0	8	2	.344	0	0	1-2	50	6	1	.982
Wilson, Zach	.282	22-21	85	12	24	7	0	3	13	40	.471	8	1	23	4	.351	0	0	0-2	23	2	0	1.000
Torrez, Raoul	.261	24-23	92	12	24	4	0	1	18	31	.337	5	1	21	1	.306	0	0	5-5	18	45	1	.984
Aplin, Andrew	.250	16-8	32	4	8	0	0	0	4	8	.250	7	0	4	0	.385	0	0	0-2	13	1	0	1.000
Barnes, Austin	.238	22-19	63	11	15	6	0	0	9	21	.333	8	2	6	2	.333	2	1	4-5	158	12	0	1.000
Newman, Matt	.200	18-17	60	8	12	4	0	0	10	16	.267	11	0	16	1	.319	1	0	0-1	24	3	0	1.000
Carrillo, Xorge	.333	5-1	6	1	2	0	0	0	0	2	.333	0	0	0	0	.333	0	0	0-0	10	0	0	1.000
Patterson, Jimmy	.000	1-0	1	0	0	0	0	0	0	0	.000	0	0	0	1	.000	0	0	0-0	0	1	0	1.000
DeMichele, Joey	.000	1-0	1	0	0	0	0	0	0	0	.000	0	0	0	0	.000	0	0	0-0	0	0	0	.000
Totals	.312	27-27	953	184	297	52	11	29	167	458	.481	130	16	185	23	.401	5	7	55-73	726	217	22	.979
																	-						
Opponents	.256	27-27	909	121	233	45	4	17	112	337	.371	75	39	214	25	.337	7	14	22-29	710	271	48	.953
																				_			

LOB - Team (217), Opp (197). DPs turned - Team (28), Opp (28). IBB - Team (2), Newman 1, Calhoun 1, Opp (1). Picked off - MacPhee 2, Calhoun 2, Ruettiger 1, Torrez, Ra. 1.

Player	ERA	W-L	APP	GS	CG	SHO/CBC) sv	IP	н	R	ER	BB	so	2в	3в	HR	AB	B/Avg	WP	HBP	вк	SFA	SHA
Lambson, Mitchell	2.93	3-2	19	0	0	0/1	0	30.2	18	10	10	12	38	4	1	4	105	.171	2	2	0	1	4
Blair, Seth	3.51	7-0	9	9	0	0/1	0	59.0	66	27	23	13	54	12	2	4	229	.288	5	9	0	2	1
Kelly, Merrill	3.52	4-2	9	9	0	0/0	0	53.2	53	29	21	19	33	9	0	3	203	.261	5	12	0	1	3
Borup, Jake	5.01	4-1	9	9	0	0/0	0	46.2	46	30	26	16	36	11	1	2	175	.263	2	9	1	2	2
Barrett, Jake	0.77	0-0	10	0	0	0/0	2	11.2	7	1	1	2	14	0	0	1	40	.175	2	0	1	0	1
Rodgers, Brady	2.79	1-2	9	0	0	0/0	1	19.1	15	11	6	2	17	4	0	1	72	.208	0	2	0	1	0
Patterson, Jimmy	3.00	0-0	6	0	0	0/0	0	6.0	7	2	2	4	6	2	0	0	22	.318	2	1	0	0	0
Swagerty, Jordan	4.38	1-0	13	0	0	0/1	7	12.1	16	7	6	4	14	2	0	1	50	.320	1	3	0	0	3
Moody, Josh	4.50	0-0	2	0	0	0/0	0	2.0	2	1	1	1	1	1	0	1	8	.250	0	1	0	0	0
Blackford, Alex	40.50	0-0	1	0	0	0/0	0	0.2	3	3	3	2	1	0	0	0	5	.600	0	0	0	0	0
Matala.	2 69	20 7	27	27	•	1 / 1	10	242.0		1 0 1		75	214	45	4	1 17	000	250	10	39	2	-	14
Totals		20-7	27	27	0	1/1		242.0			99		214	45	4	17	909	.256	19		2		14
Opponents	5.70	7-20	27	27	1	0/0	3	236.2	297	184	150	130	185	52	11	29	953	.312	19	16	3	5	7

PB - Team (7), Barnes 4, Swagerty 3, Opp (8). Pickoffs - Team (5), Blair 2, Lambson 1, Barnes 1, Borup 1, Opp (6). SBA/ATT - Barnes (13-17), Borup (7-9), Swagerty (9-9), Blair (4-7), Lambson (3-4), Kelly (3-3), Patterson (2-3), Rodgers (2-2), Carrillo (1-1).





Last Time it Happened in Sun Devil Baseball...

Hitting Categories: A SUN DEVIL HIT A GRAND SLAM: Kole Calhoun, March 19, 2010 vs. Houston ASU HIT A WALK-OFF HOME RUN: Jeff Larish, March 18, 2005 vs. Oklahoma (solo home run in bottom of ninth inning) A SUN DEVIL LED OFF A GAME WITH A HR: Drew Maggi, May 29, 2010 at Stanford A SUN DEVIL HIT FOR THE CYCLE: Travis Buck, March 7, 2003 vs. Southern Utah (19-0 win) THE DEVILS HIT FOR THE CYCLE TO OPEN A GAME: April 27, 2003 vs. Washington State in first inning (HR/2B/1B/3B) THE DEVILS HIT BACK-TO-BACK HOME RUNS: Riccio Torrez and Zach Wilson, June 13, 2010 vs. Arkansas (3rd inning of Super Regional) A SUN DEVIL HIT TWO HOME RUNS IN ONE GAME: Zach Wilson, June 13, 2010 vs. Arkansas (Super Regional) A SUN DEVIL HIT THREE HOME RUNS IN A GAME: Jeff Larish, June 21, 2005 vs. Nebraska (third player in CWS history -- ties ASU record) A SUN DEVIL HAD 5 HITS IN A GAME: Matt Newman, April 11, 2009 vs. Nebrasta (unit played A SUN DEVIL HAD 5 HITS IN A GAME: Matt Newman, April 11, 2009 vs. Washington State (5-5, 5 RBI) A SUN DEVIL HAD 6 HITS IN A GAME: Travis Buck, March 13, 2005 vs. Western Illinois (6-for-8, 3 RBI) A SUN DEVIL HAD 7 HITS IN A GAME: Jerry Mantlo, Feb. 6, 1972, vs. Michigan A SUN DEVIL HAD 3 DOUBLES IN A GAME: Ike Davis, February 3, 2007 vs. Southern Utah (18-4 victory) A SUN DEVIL HAD 4 DOUBLES IN A GAME: Travis Buck, Feb. 28, 2004 vs. Connecticut (16-5 victory) A SUN DEVIL HAD 4 DOUBLES IN A GAME: Travis Buck, Feb. 28, 2004 vs. Connecticut (16-5 victory) A SUN DEVIL HIT 2 TRIPLES IN A GAME: Zack MacPhee, February 20, 2010 vs. Northern Illinois A SUN DEVIL HAD 7 RBI IN A GAME: Ike Davis, April 13, 2008 at Washington State (16-13 win) A SUN DEVIL HAD 8 RBI IN A GAME: Kiel Roling, March 17, 2007 vs. Maine (5-for-5, 2 HR, 2B) A SUN DEVIL HAD 8 RBI IN A GAME: Kiel Roling, March 17, 2007 vs. Maine (5-for-5, 2 HR, 2B) A SUN DEVIL HAD 9 RBI IN A GAME: Jeremy West, April 27, 2003 vs. Washington State A SUN DEVIL STOLE 4 BASES IN A GAME: Drew Maggi, April 10, 2010 at Washington State (ties school record) A SUN DEVIL STOLE HOME: Austin Barnes, May 17, 2010 at Arizona A SUN DEVIL STRUCK OUT FOUR OR MORE TIMES IN A GAME: Zack MacPhee, June 12, 2010 vs. Arkansas (4 Ks in Super Regional) A SUN DEVIL WALKED FOUR TIMES IN A GAME: Kole Calhoun, Juine 12, 2010 vs. Arkansas (5 walks in Super Regional) A SUN DEVIL WALKED FOUR TIMES IN A GAME: Kole Calhoun, Juine 12, 2010 vs. Arkansas (5 walks in Super Regional) A SUN DEVIL HITTER STRANDED SIX RUNNERS ON BASE: Kole Calhoun (6), May 23, 2010 vs. Oregon State A SUN DEVIL RECORDED 13 TOTAL BASES: Jeremy West (14), April 27, 2003 vs. Washington State (3 HR, 2 1B) A SUN DEVIL HAD AN INSIDE THE PARK HOME RUN: Jared McDonald, May 31, 2009 vs. Oral Roberts (Tempe Regional) A SUN DEVIL SCORED FIVE RUNS IN A GAME: Kiel Roling, February 4, 2007 vs. Southern Utah (5 runs scored) A SUN DEVIL WAS HIT BY PITCHES TWO OR MORE TIMES: Riccio Torrez, March 13, 2010 vs. Auburn (HBP Three Times) AN OPPONENT HIT TWO HOME RUNS IN ONE CAME: Cameron Runn (Texas) June 16, 2009 at Rosenblatt Stadium (College World Seri AN OPPONENT HIT TWO HOME RUNS IN ONE GAME: Cameron Rupp (Texas), June 16, 2009 at Rosenblatt Stadium (College World Series) AN OPPONENT HIT A WALK-OFF HOME RUN: Connor Rowe (Texas), June 19, 2009 at Rosenblatt Stadium (College World Series, Solo HR in 9th inning) AN OPPONENT HIT A LEADOFF HOME RUN: Andy Lentz (Washington), May 17, 2008 at Packard Stadium (off Josh Satow) Pitching Categories: A SUN DEVIL PITCHER THREW A NO-HITTER: Kevin Rawitzer, March 2, 1993, vs. Southern Utah (ASU 7, SUU 0)

A SUN DEVIL PITCHER THREW A PERFECT GAME: Eddie Bane, March 2, 1973, vs. Cal State Northridge (ASU 9, CSUN 0) A SUN DEVIL PITCHER THREW A ONE-HITTER: Brian Flores, May 20, 2007 at Oregon State (ASU 8, OSU 1) A SUN DEVIL PITCHER THREW A ONE-HITTER: Brian Flores, May 20, 2007 at Oregon State (ASU 8, OSU 1) A SUN DEVIL PITCHER THREW A TWO-HITTER: Will Waldrip, Jan. 23, 1999, vs. Hawaii-Hilo (ASU 3, Hilo 0) ARIZONA STATE WAS NO-HIT: Phil Keller (Stanford), March 23, 1970 (Stanford 1, ASU 0) ARIZONA STATE WAS ONE-HIT: Alan Dunn/Tim Meacham (Alabama), June 10, 1983 (Alabama 6, ASU 0) A SUN DEVIL PITCHER THREW A COMPLETE GAME: Josh Spence, June 7, 2009 vs. Clemson (8-2 win in Super Regional) A SUN DEVIL PITCHER THREW A COMPLETE GAME SHUTOUT: Mike Leake, May 22, 2009 vs. UCLA (4-0 win) A SUN DEVIL PITCHER THREW BACK-TO-BACK COMPLETE GAMES: Mike Leake (5/15, 5/22, 5/30 2009) AN OPPOSING PITCHER THREW A COMPLETE GAME: Tyler Anderson (Oregon), April 1, 2010 (1-0 ASU Win) THE SUN DEVILS SHUT OUT AN OPPONENT (1 OR MORE PITCHERS): 5 Pitchers, May 10, 2010 vs. BYU (14-0 win) THE SUN DEVIL SWEPF SHUT OUT: we Washington A and 7, 2006 (Washington 8, ASU 0) THE SUN DEVILS WERE SHUT OUT: vs. Washington, April 7, 2006 (Washington 8, ASU 0) A SUN DEVIL STRUCK OUT 10 OR MORE BATTERS IN A GAME: Jake Borup (13), March 28, 2010 vs. Cal (7.2 IP, No Decision) A SUN DEVIL STRUCK OUT 15 OR MORE BATTERS IN A GAME: Mike Leake (15), May 30, 2009 vs. Oral Roberts (CG, 4-1 Win in Tempe Regional) AN OPPOSING PITCHER STRUCK OUT 10 OR MORE SUN DEVILS: Tyler Anderson, Oregon, (10), April 1, 2010 THE SUN DEVIL PITCHING STAFF DID NOT WALK A BATTER: vs. Arizona, May 4, 2010 (13-1 win) A SUN DEVIL PITCHER RECORDED 10 WINS IN A SEASON: Jake Borup 11-1/Seth Blair 12-0/Merrill Kelly 10-2 (2010) A SUN DEVIL PITCHER HIT THREE BATTERS IN A GAME: Merrill Kelly (3), May 1, 2010 at UCLA

Fielding Categories: THE SUN DEVILS HAD NO ERRORS IN A GAME: vs. Arkansas, June 13, 2010 (7-5 win in 12 innings in Super Regional) THE SUN DEVILS COMMITTED FIVE ERRORS IN A GAME: February 23, 2008 vs. Vanderbilt, DeMarini Invitational (W, 18-6) -- six errors A SUN DEVIL COMMITTED THREE OR MORE ERRORS IN A GAME: Andrew Romine, May 19, 2006 at Arizona (3) A SUN DEVIL HAD 15 OR MORE PUTOUTS IN A GAME: Austin Barnes, Catcher (17), April 2, 2010at Oregon vs. Cal A SUN DEVIL HAD 20 OR MORE PUTOUTS IN A GAME: Jeff Phelps (21), March 6, 1999, vs. Stanford A SUN DEVIL HAD EIGHT OR MORE ASSISTS IN A GAME: Zack MacPhee (2B, 9 assists), April 25, 2010 vs. Washington A SUN DEVIL CAUGHT AND PITCHED IN THE SAME INNING: Jordan Swagerty, March 17, 2010 vs. USC (second time in 2010) THE SUN DEVILS TURNED FIVE DOUBLE PLAYS IN A GAME: April 25, 2010, vs. Washington (5 - ties school record) THE SUN DEVILS TURNED A TRIPLE PLAY: February 27, 2007 at Arizona (Eric Sogard (2B), Brett Wallace (1B) and Andrew Romine (SS))

Scoring and Misc. Categories: THE SUN DEVILS RECORDED 20 OR MORE HITS: 23, vs. San Francisco, April 28, 2010 (21-3 win) THE SUN DEVILS RECORDED 20 HITS IN BACK-TO-BACK GAMES: February 3-4, 2007 vs. Southern Utah (22/22) THE SUN DEVILS SCORED 20 OR MORE RUNS: 21, vs. San Francisco, April 28, 2010 (21-3 win) THE SUN DEVILS SCORED 30 OR MORE RUNS: 30, March 13, 2005 vs. Western Illinois (30-13 victory in Baton Rouge, La.) THE SUN DEVILS SCORED 10 OR MORE RUNS IN AN INNING: (13 - 9th), April 29, 2009 at Arizona (W, 20-3) THE SUN DEVILS SCORED 10 OR MORE RUNS IN AN INNING: (13 - 9tn), April 29, 2009 at Arizona (W, 20-3) THE SUN DEVILS LEFT 15 OR MORE RUNNERS ON BASE: vs. Arkansas (19), June 12, 2010 NCAA Super Regional (W, 7-6 in 12) THE SUN DEVILS SURRENDERED A NINTH INNING LEAD: vs. Arkansas, June 13, 2010 (led 5-4, gave up one in ninth) ASU SWEPT A THREE-GAME PAC-10 SERIES: at UCLA; April 30-May 2, 2010 (5-1, 6-1, 12-3) ASU WAS SWEPT IN A PAC-10 SERIES: at UCLA, April 16-18, 1999 (11-10 L, 9-3 L, 8-6 L) ASU WAS SWEPT IN A PAC-10 SERIES AT HOME: vs. USC, March 27-29, 1997 at Packard Stadium (12-7 L, 15-4 L, 11-7 L) THE SUN DEVILS PLAYED EXTRA INNINGS: vs. Arkansas, June 13, 2010 (W, 7-5 in 12) THE SUN DEVILS PLAYED 14 OR MORE INNINGS: at Arizona, Feb. 15, 2005 at Kindall Field at Sancet Stadium (7-6 loss on walk-off HR in 14th) THE SUN DEVILS PLAYED BACK-TO-BACK EXTRA-INNING GAMES: June 12 and 13 vs. Arkansas in Super Regional (both 12 innings) ASU PLAYED A GAME OVER 5 HOURS: at Oregon, April 2, 2010, 5:24 (6-5 loss in 12 innings) BEVII

2010 Arizona State Sun Devil Baseball Game Results for Arizona State (as of Jun 14, 2010) (All games)

Date	Opponent		Score	Inns	Overall	Pac-10	Pitcher of record	Attend	Time
Feb 19, 2010	NORTHERN ILLINOIS	W	8-0	9	1-0-0	0-0-0	Blair (W 1-0)	3011	2:40
Feb 20, 2010	NORTHERN ILLINOIS-1	W	10-5	9	2-0-0	0-0-0	Kelly (W 1-0)	-	3:10
Feb 20, 2010	NORTHERN ILLINOIS-2	W	26-1	7	3-0-0	0-0-0	Borup (W 1-0)	2548	2:25
Feb 26, 2010	TOWSON TIGERS	W	15-1	9	4-0-0	0-0-0	Blair (W 2-0)	2630	2:45
Feb 27, 2010	TOWSON TIGERS-1	W	9-1	9	5-0-0	0-0-0	Borup (W 2-0)	-	2:30
Feb 27, 2010	TOWSON TIGERS-2	W	11-6	9	6-0-0	0-0-0	Rodgers (W 1-0)	3196	3:00
Feb 28, 2010	TOWSON TIGERS	W	5-4	9	7-0-0	0-0-0	Kelly (W 2-0)	1931	3:00
! Mar 04, 2010	vs Cal Poly Mustangs	W	12-9	9	8-0-0	0-0-0	Lambson (W 1-0)	1651	2:45
! Mar 05, 2010	vs #10 Oregon State	W	6-4	9	9-0-0	0-0-0	Kelly (W 3-0)	2346	3:30
! Mar 06, 2010	vs UC Riverside	W	16-2	9	10-0-0	0-0-0	Patterson (W 1-0)	2232	3:00
! Mar 07, 2010	vs FIU Golden Panthers	W	4-1	8	11-0-0	0-0-0	Borup (W 3-0)	856	2:40
Mar 09, 2010	GRAND CANYON	W	4-2	9	12-0-0	0-0-0	Moody (W 1-0)	3380	2:30
Mar 12, 2010	AUBURN TIGERS	W	9-8	9	13-0-0	0-0-0	Barrett (W 1-0)	3121	3:00
Mar 13, 2010	AUBURN TIGERS	W	16-7	9	14-0-0	0-0-0	Kelly (W 4-0)	3920	2:55
Mar 14, 2010	AUBURN TIGERS	W	8-3	9	15-0-0	0-0-0	Borup (W 4-0)	3469	3:00
Mar 16, 2010	at #29 Cal State Fullerton	W	6-5	9	16-0-0	0-0-0	Lambson (W 2-0)	1648	2:40
Mar 17, 2010	at #29 Cal State Fullerton	W	8-6	9	17-0-0	0-0-0	Barrett (W 2-0)	1749	3:20
Mar 19, 2010	HOUSTON COUGARS	W	10-1	9	18-0-0	0-0-0	Blair (W 3-0)	4275	2:45
Mar 20, 2010	HOUSTON COUGARS	W	6-0	9	19-0-0	0-0-0	Kelly (W 5-0)	3820	2:20
Mar 21, 2010	HOUSTON COUGARS	W	6-5	9	20-0-0	0-0-0	Borup (W 5-0)	3429	2:50
* Mar 26, 2010	CAL GOLDEN BEARS	W	12-5	9	21-0-0	1-0-0	Blair (W 4-0)	4371	3:30
* Mar 27, 2010	CAL GOLDEN BEARS	W	6-1	9	22-0-0	2-0-0	Kelly (W 6-0)	4371	2:40
* Mar 28, 2010	CAL GOLDEN BEARS	W	3-2	9	23-0-0	3-0-0	Swagerty (W 1-0)	4371	2:40
* Apr 01, 2010	at Oregon Ducks	W	1-0	9	24-0-0	4-0-0	Blair (W 5-0)	2114	2:25
* Apr 02, 2010	at Oregon Ducks	L	5-6	(12)	24-1-0	4-1-0	Rodgers (L 1-1)	1795	5:24
* Apr 03, 2010	at Oregon Ducks	W	7-3	9	25-1-0	5-1-0	Borup (W 6-0)	2157	3:05
Apr 05, 2010	SAN DIEGO TOREROS	W	15-0	9	26-1-0	5-1-0	Rodgers (W 2-1)	2967	3:23
Apr 06, 2010	SAN DIEGO TOREROS	W	11-6	9	27-1-0	5-1-0	Lambson (W 3-0)	3095	3:30
* Apr 09, 2010	at Washington State	L	5-6	9	27-2-0	5-2-0	Lambson (L 3-1)	712	2:25
* Apr 10, 2010	at Washington State	W	11-7	9	28-2-0	6-2-0	Kelly (W 7-0)	3693	3:04
* Apr 11, 2010	at Washington State	L	5-9	9	28-3-0	6-3-0	Borup (L 6-1)	789	2:45
* Apr 16, 2010	USC TROJANS	W	5-4	9	29-3-0	7-3-0	Blair (W 6-0)	4279	2:52
* Apr 17, 2010	USC TROJANS	W	5-3	9	30-3-0	8-3-0	Kelly (W 8-0)	4371	2:50
* Apr 18, 2010	USC TROJANS	W	14-6	9	31-3-0	9-3-0	Borup (W 7-1)	3489	3:15
Apr 20, 2010	#15 ARIZONA	L	2-4	9	31-4-0	9-3-0	Rodgers (L 2-2)	3566	3:05
* Apr 23, 2010	WASHINGTON HUSKIES	W	10-2	9	32-4-0	10-3-0	Blair (W 7-0)	2697	3:00
* Apr 24, 2010	WASHINGTON HUSKIES	L	4-9	9	32-5-0	10-4-0	Lambson (L 3-2)	4209	3:15
* Apr 25, 2010	WASHINGTON HUSKIES	W	10-4	9	33-5-0	11-4-0	Borup (W 8-1)	2494	3:08
Apr 27, 2010	SAN FRANCISCO	W	11-5	9	34-5-0	11-4-0	Lambson (W 4-2)	3040	2:50
Apr 28, 2010	SAN FRANCISCO	W	21-3	9	35-5-0	11-4-0	Moody (W 2-0)	3248	3:20
* Apr 30, 2010	at #4 UCLA Bruins	W	5-1	9	36-5-0	12-4-0	Lambson (W 5-2)	1436	3:20
* May 01, 2010	at #4 UCLA Bruins	W	6-1	9	37-5-0	13-4-0	Kelly (W 9-0)	1725	2:45
* May 02, 2010	at #4 UCLA Bruins	W	12-3	9	38-5-0	14-4-0	Borup (W 9-1)	1921	3:18
May 04, 2010	#20 ARIZONA	W	13-1	9	39-5-0	14-4-0	Rodgers (W 3-2)	4033	2:55
May 10, 2010	BYU COUGARS	W	14-0	9	40-5-0	14-4-0	Blair (W 8-0)	2641	2:30
May 11, 2010	BYU COUGARS	W	7-2	9	41-5-0	14-4-0	Borup (W 10-1)	3109	2:35
* May 15, 2010	at #25 Arizona	W	12-4	9	42-5-0	15-4-0	Blair (W 9-0)	3012	2:57
* May 16, 2010	at #25 Arizona	L	4-12	9	42-6-0	15-5-0	Kelly (L 9-1)	2325	3:00
* May 17, 2010	at #24 Arizona	W	4-2	9	43-6-0	16-5-0	Lambson (W 6-2)	1620	3:20
* May 21, 2010	OREGON STATE	W	10-4	9	44-6-0	17-5-0	Blair (W 10-0)	3003	3:10
* May 22, 2010	OREGON STATE	W	6-5	9	45-6-0	18-5-0	Lambson (W 7-2)	4123	3:00
* May 23, 2010	OREGON STATE	L	8-9	9	45-7-0	18-6-0	Rodgers (L 3-3)	2914	3:50
* May 27, 2010	at #25 Stanford Cardinal	W	4-2	9	46-7-0	19-6-0	Blair (W 11-0)	1360	3:04
* May 28, 2010	at #25 Stanford Cardinal	L	2-5	9	46-8-0	19-7-0	Kelly (L 9-2)	1960	2:37
* May 29, 2010	at #25 Stanford Cardinal	W	8-6	9	47-8-0	20-7-0	Rodgers (W 4-3)	2815	3:03
# Jun 04, 2010	MILWAUKEE	W	6-2	9	48-8-0	20-7-0	Kelly (W 10-2)	4371	2:36
# Jun 05, 2010	HAWAI'I	W	12-1	9	49-8-0	20-7-0	Blair (W 12-0)	4371	2:29
# Jun 06, 2010	HAWAI'I	W	8-4	9	50-8-0	20-7-0	Borup (W 11-1)	3123	2:25
~ Jun 12, 2010	#15 ARKANSAS RAZORBACKS	W	7-6	(12)	51-8-0	20-7-0	Lambson (W 8-2)	4371	4:20
~ Jun 13, 2010	#15 ARKANSAS RAZORBACKS	W	7-5	(12)	52-8-0	20-7-0	Swagerty (W 2-0)	4371	4:14

! = Coca-Cola Classic (Surprise, Ariz.)

* = Conference game

= NCAA Tempe Regional

~ = NCAA Tempe Super Regional

() extra inning game

2010 Arizona State Sun Devil Baseball Season Game Highs for Arizona State (as of Jun 14, 2010) (All games)

TEAM GAME HIGHS

Batting

At bats:			vs San Francisco (Apr 28, 2010)
Runs scored:			vs Northern Illinois (Feb 20, 2010)
Hits:			vs Northern Illinois (Feb 20, 2010)
RBIs:			vs Northern Illinois (Feb 20, 2010)
Doubles:			vs Northern Illinois (Feb 20, 2010)
			vs San Francisco (Apr 28, 2010)
Triples:	6		vs Northern Illinois (Feb 20, 2010)
Home runs:	4	-	vs Oregon State (May 23, 2010)
	4	-	vs Hawai'i (Jun 05, 2010)
	4	-	vs Arkansas Razorbacks (Jun 13, 2010)
Total bases:	47	-	vs Northern Illinois (Feb 20, 2010)
Walks:	13	-	vs Arkansas Razorbacks (Jun 12, 2010)
Strikeouts:			at Oregon Ducks (Apr 02, 2010)
Sac hits:			vs Arkansas Razorbacks (Jun 13, 2010)
Sac flies:			vs Towson Tigers (Feb 26, 2010)
	3		vs Auburn Tigers (Mar 13, 2010)
Stolen bases:	8		vs Towson Tigers (Feb 28, 2010)
Hit by pitch:			vs San Diego Toreros (Apr 05, 2010)
Caught stealing:			vs Cal Poly Mustangs (Mar 04, 2010 at Surprise, Ariz.)
Runners LOB:			vs Arkansas Razorbacks (Jun 12, 2010)
Hit into DP:			at Washington State (Apr 10, 2010)
			5
			Fielding
Putouts:	36	_	vs Arkansas Razorbacks (Jun 12, 2010)
			vs Arkansas Razorbacks (Jun 13, 2010)
Assists:			vs Washington Huskies (Apr 25, 2010)
7.0010101			vs Arkansas Razorbacks (Jun 13, 2010)
Errors:			at Cal State Fullerton (Mar 17, 2010)
Enteror			at Arizona (May 16, 2010)
Passed balls:			vs USC Trojans (Apr 17, 2010)
DPs turned:			vs Washington Huskies (Apr 25, 2010)
Bi s tarried.	0		
			Pitching

Innings pitched:	12.0	-	vs Arkansas Razorbacks (Jun 12, 2010)
	12.0	-	vs Arkansas Razorbacks (Jun 13, 2010)
Runs allowed:	12	-	at Arizona (May 16, 2010)
Earned runs:	9	-	vs Cal Poly Mustangs (Mar 04, 2010 at Surprise, Ariz.)
	9	-	at Arizona (May 16, 2010)
	9	-	vs Oregon State (May 23, 2010)
Walks allowed:	7	-	vs Northern Illinois (Feb 20, 2010)
Strikeouts:	15	-	vs Towson Tigers (Feb 26, 2010)
	15	-	at Oregon Ducks (Apr 02, 2010)
	15	-	vs BYU Cougars (May 10, 2010)
Hits allowed:	14	-	vs San Diego Toreros (Apr 06, 2010)
	14	-	vs Washington Huskies (Apr 25, 2010)
Doubles allowed:	5	-	vs San Francisco (Apr 27, 2010)
Triples allowed:	2	-	at Arizona (May 15, 2010)
Homers allowed:	4	-	vs Cal Poly Mustangs (Mar 04, 2010 at Surprise, Ariz.)

2010 Arizona State Sun Devil Baseball Season Game Highs for Arizona State (as of Jun 14, 2010) (All games)

INDIVIDUAL GAME HIGHS

Batting

At bats: Runs scored: Hits: RBIs: Doubles: Triples: Home runs: Total bases: Walks: Strikeouts: Sac hits: Sac flies: Stolen bases: Hit by pitch: Caught stealing:	7 4 5 2		Marrero, Deven vs Arkansas Razorbacks (Jun 12, 2010) MacPhee, Zack vs Arkansas Razorbacks (Jun 12, 2010) (5 times) (13 times) (4 times) (15 times) MacPhee, Zack vs Northern Illinois (Feb 20, 2010) Ruettiger, Johnny vs BYU Cougars (May 10, 2010) Maggi, Drew at Stanford Cardinal (May 29, 2010) Wilson, Zach vs Arkansas Razorbacks (Jun 13, 2010) MacPhee, Zack vs Northern Illinois (Feb 20, 2010) Calhoun, Kole vs Arkansas Razorbacks (Jun 12, 2010) Torrez, Riccio at Oregon Ducks (Apr 02, 2010) MacPhee, Zack vs Arkansas Razorbacks (Jun 12, 2010) (23 times) Maggi, Drew vs Auburn Tigers (Mar 13, 2010) Maggi, Drew at Washington State (Apr 10, 2010) Torrez, Riccio vs Auburn Tigers (Mar 13, 2010) (42 times)
Runners LOB:			Aplin, Andrew vs Towson Tigers (Feb 27, 2010)
	6		Calhoun, Kole vs Oregon State (May 23, 2010)
			Fielding
Putouts: Assists: Errors: Passed balls:	17 9 2 2 2	- -	Barnes, Austin at Oregon Ducks (Apr 02, 2010) MacPhee, Zack vs Washington Huskies (Apr 25, 2010) Barnes, Austin at Cal State Fullerton (Mar 17, 2010) MacPhee, Zack at Stanford Cardinal (May 29, 2010) Swagerty, Jordan vs USC Trojans (Apr 17, 2010)
			Pitching
Innings pitched:	8.0 8.0	- -	Blair, Seth vs Washington Huskies (Apr 23, 2010) Rodgers, Brady vs Arizona (May 04, 2010) Kelly, Merrill vs Milwaukee (Jun 04, 2010)
Runs allowed:	7 7	-	Blair, Seth vs Auburn Tigers (Mar 12, 2010) Kelly, Merrill vs Auburn Tigers (Mar 13, 2010)
Earned runs:	7	-	Kelly, Merrill vs Auburn Tigers (Mar 13, 2010)
Walks allowed:	5	-	Kelly, Merrill vs Northern Illinois (Feb 20, 2010)
Strikeouts:	13	-	Borup, Jake vs Cal Golden Bears (Mar 28, 2010)
Hits allowed:	11	-	Borup, Jake vs Washington Huskies (Apr 25, 2010)
	11	-	Kelly, Merrill at Stanford Cardinal (May 28, 2010)
Doubles allowed:	4	-	Rodgers, Brady at Cal State Fullerton (Mar 16, 2010)
Triples allowed:	2	-	Blair, Seth at Arizona (May 15, 2010)
Homers allowed:	3	-	Blair, Seth vs Cal Poly Mustangs (Mar 04, 2010 at Surprise, Ariz.)
Wild pitches:	2	-	Blair, Seth vs Cal Golden Bears (Mar 26, 2010)
	2	-	Blair, Seth at Washington State (Apr 09, 2010)
Hit batters:	2 3	-	Kelly, Merrill at Arizona (May 16, 2010) (4 times)

2010 Arizona State Sun Devil Baseball Team Game-by-Game for Arizona State (as of Jun 14, 2010) Batting (All games)

Date	Opponent	ab	r	h	rbi	2b	3b	hr	bb	ibb	sb	CS	hbp	sac	sf	gdp	k	ро	а	е	avg
Feb 19	NORTHERN ILLINOIS	31	8	9	8	2	1	2	10	0	1	0	1	0	0	1	5	27	6	0	.290
Feb 20	NORTHERN ILLINOIS	31	10	10	9	4	1	0	12	0	3	0	1	1	1	0	6	27	10	3	.306
Feb 20	NORTHERN ILLINOIS	41	26	25	23	7	6	1	5	0	0	1	4	0	1	0	3	21	12	0	.427
Feb 26	TOWSON TIGERS	38	15	19	15	4	4	0	6	0	2	0	0	1	3	0	4	27	7	0	.447
Feb 27	TOWSON TIGERS	31	9	9	8	0	3	2	5	0	6	1	2	1	0	0	7	27	10	1	.419
Feb 27	TOWSON TIGERS	37	11	12	9	4	0	1	10	0	5	0	1	0	0	1	6	27	7	2	.402
Feb 28	TOWSON TIGERS	31	5	9	5	3	0	0	7	0	8	0	1	1	0	1	8	27	12	0	.387
Mar 04	vs Cal Poly Mustangs	34	12	11	12	5	0	2	5	0	1	3	2	0	0	0	3	27	12	0	.380
Mar 05	vs Oregon State	34	6	10	4	2	0	0	5	0	1	0	2	0	1	0	6	27	14	3	.370
Mar 06	vs UC Riverside	44	16	22	12	4	2	1	5	0	4	1	2	0	1	1	2	27	12	0	.386
Mar 07	vs FIU Golden Panthers	30	4	11	3	2	0	0	2	0	2	0	1	0	0	2	/	21	7	2	.385
Mar 09	GRAND CANYON	29	4	6	3	2	0	0	3	0	1	1	0	0	0	0	5	27	7	1	.372
Mar 12	AUBURN TIGERS	33	9	12	9	3	0	0	5	1		1	2	1	1	I	6	27	10	2	.372
Mar 13	AUBURN TIGERS	34	16	15	14	6	1	2	5	0	0	2	5	1	3	0	/	27	12	1	.377
Mar 14	AUBURN TIGERS	31	8	9	8	1	0	2	8	0	4	2	0	1	0	0		27	8	1	.371
Mar 16	at Cal State Fullerton	34	6	13	6	2	0	0	2	0	3	0	0	1	1	1	6	27	13	1	.372
Mar 17 Mar 10	at Cal State Fullerton	38	8	14	8	1	2	0	3	0	1	0	0	1	1	0	6	27	11	4	.372
Mar 19	HOUSTON COUGARS	30	10	10	10	2	0	3	8	0	1	2	2	0	0	0	6	27	16	1	.370
Mar 20 Mar 21	HOUSTON COUGARS HOUSTON COUGARS	35 30	6	11 8	6 5	3 2	0	0	8 2	0	2 2	0	1	1	0	0 0	4	27 27	9 4	0	.367 .362
*Mar 26	CAL GOLDEN BEARS	30	12	0 14	5 11	2	1	0	10	0	2	0	1	0	0	0	4	27	4 14	0	.362
*Mar 27	CAL GOLDEN BEARS	29	6	9	6	2	0	1	6	0	1	2	0	1	0	0	5	27	16	0	.362
*Mar 28	CAL GOLDEN BEARS	35	3	9 11	3	2	0	0	2	0	2	2	0	0	0	2	5	27	7	1	.358
*Apr 01	at Oregon Ducks	30	1	4	1	1	0	1	0	0	0	0	1	0	0	0	10	27	15	0	.350
*Apr 02	at Oregon Ducks	44	5	12	3	2	0	1	6	0	0	1	1	0	0	2	15	35	11	3	.346
*Apr 03	at Oregon Ducks	35	7	10	6	1	0	0	3	0	5	1	0	0	0	2	8	27	9	0	.343
Apr 05	SAN DIEGO TOREROS	39	15	16	14	2	1	0	6	0	3	0	6	0	1	0	13	27	10	Ő	.346
Apr 06	SAN DIEGO TOREROS	35	11	15	10	1	1	1	3	1	1	1	1	0	1	1	8	27	11	1	.349
*Apr 09	at Washington State	31	5	7	5	2	0	1	3	0	1	1	2	1	0	2	6	25	10	1	.345
*Apr 10	at Washington State	36	11	13	8	4	Ő	1	8	Ő	7	0	1	0	Ő	4	2	27	18	1	.346
*Apr 11	at Washington State	39	5	14	5	1	Õ	2	1	Õ	0	Õ	0	1	Õ	1	4	24	9	1	.346
*Apr 16	USC TROJANS	29	5	5	5	0	Ō	1	5	Ō	3	2	1	0	0	0	6	27	12	1	.342
*Apr 17	USC TROJANS	35	5	12	5	3	Ō	0	4	Ō	1	1	Ó	Ō	Ō	1	3	27	11	0	.342
*Apr 18	USC TROJANS	37	14	13	11	4	1	0	9	0	3	1	0	1	0	0	4	27	14	2	.342
Apr 20	ARIZONA	34	2	8	2	3	0	0	1	0	0	0	1	0	0	1	6	27	10	1	.339
*Apr 23	WASHINGTON HUSKIE	36	10	16	8	3	0	3	7	1	0	2	1	0	0	2	6	27	10	0	.342
*Apr 24	WASHINGTON HUSKIE	33	4	9	4	1	1	2	5	0	0	0	0	0	1	1	7	27	17	1	.340
*Apr 25	WASHINGTON HUSKIE	36	10	16	9	2	0	3	4	0	1	2	1	0	0	2	6	27	20	1	.343
Apr 27	SAN FRANCISCO	35	11	15	10	2	0	3	6	0	0	2	2	1	0	1	5	27	8	2	.345
Apr 28	SAN FRANCISCO	49	21	23	17	7	0	2	7	0	5	0	1	0	0	0	5	27	4	0	.350
*Apr 30	at UCLA Bruins	33	5	9	5	2	1	0	6	0	1	0	0	0	1	0	9	27	10	0	.348
*May 01	at UCLA Bruins	35	6	10	5	0	1	0	5	0	3	0	0	0	1	1	9	27	15	0	.347
*May 02	at UCLA Bruins	44	12	18	12	2	1	3	5	0	3	1	0	0	0	0	9	27	10	0	.348
May 04	ARIZONA	31	13	9	11	3	0	1	9	0	1	1	0	0	1	0	4	27	8	1	.347
May 10	BYU COUGARS	35	14	13	12	2	1	2	4	0	6	0	3	0	1	1	6	27	7	0	.348
May 11	BYU COUGARS	33	7	11	6	0	1	1	4	0	4	0	0	0	0	I	2	27	13	2	.347
*May 15	at Arizona	37	12	13	12	6	1	1	6	0	2	0	1	1	0	0	9	27	11	1	.348
*May 16	at Arizona	33	4	9	4	2	0	0	5	0	3	0	1	0	0	1	9	24	8	4	.346
*May 17	at Arizona	33	4	15	3	0	0	0	3	0	3	1	2	0	0	1	1	27	14	1	.343
*May 21	OREGON STATE	38	10	15	9	4	2	1	5	0 1	2	0	0	1	1	0	6	27	10	0	.345
*May 22	OREGON STATE OREGON STATE	31 39	6 8	8	6	1	1	1	7	0	3 0	0 1	0 2	0 0	0	0 1	3 10	27 27	10 8	0 0	.343
*May 23	at Stanford Cardinal		0 4	13 11	4	2		4	6 4		4			1	1	0	9	27		1	.343
*May 27 *May 28	at Stanford Cardinal	36 31	4	7	4	3 0	0 0	0 0	4	0 0	2	0 2	0 0	0	0	0	7	27	8 12	1	.342 .340
*May 29	at Stanford Cardinal	39	2	12	2	1	0	3	4	0	2	2	1	0	0	0	5	24	8	2	.340
Jun 04	MILWAUKEE	29	6	11	6	4	0	3 1	3	0	2	1	4	0	0	1	2	27	12	2	.340
Jun 04 Jun 05	HAWAI'I	40	12	15	12	4	1	4	2	0	3 4	2	4	0	0	0	4	27	9	2	.340
Jun 05	HAWAI'I	32	8	11	7	4	0	2	4	0	0	1	2	1	0	1	3	27	14	1	.341
Jun 12	ARKANSAS RAZORBA	45	7	12	6	4	0	1	13	1	3	1	1	1	0	0	11	36	9	1	.339
Jun 13	ARKANSAS RAZORBA	47	7	14	7	2	0	4	6	0	1	0	1	2	1	1	11	36	20	0	.338
Totals		2113	513	715	464	145	37	68	314	5	134	42	68	23	23	39		1623	651	56	.338
		2.10	010						0.1	Ŭ			50	20	-0	57	0.0		001		

2010 Arizona State Sun Devil Baseball Team Game-by-Game for Arizona State (as of Jun 14, 2010) Pitching (All games)

Date	Opponent	ip	h	r	er	bb	<u>S0</u>	2b	3b	hr	wp	bk	hbp	dp	ibb	score	w-l	sv	era
Feb 19	NORTHERN ILLINOIS	9.0	4	0	0	2	13	0	0	0	1	0	2	0	0	8-0	1-0	0	0.00
Feb 20	NORTHERN ILLINOIS	9.0	6	5	4	7	8	0	0	0	0	1	1	0	0	10-5	2-0	1	2.00
Feb 20	NORTHERN ILLINOIS	7.0	5	1	1	0	7	0	0	0	0	0	0	1	0	26-1	3-0	1	1.80
Feb 26	TOWSON TIGERS	9.0	7	1	1	4	15	0	0	0	0	0	0	0	0	15-1	4-0	1	1.59
Feb 27	TOWSON TIGERS	9.0	4	1	1	2	9	1	0	1	0	0	1	1	0	9-1	5-0	2	1.47
Feb 27	TOWSON TIGERS	9.0	12	6	5	3	12	1	0	1	0	0	0	1	0	11-6	6-0	2	2.08
Feb 28	TOWSON TIGERS	9.0	10	4	4	4	11	3	1	0	1	0	1	2	0	5-4	7-0	3	2.36
Mar 04	vs Cal Poly Mustangs	9.0	12	9	9	4	10	0	1	4	1	0	0	2	0	12-9	8-0	3	3.21
Mar 05	vs Oregon State	9.0	6	4	2	6	8	1	0	0	1	0	3	1	0	6-4	9-0	4	3.08
Mar 06	vs UC Riverside	9.0	7	2	2	3	4	1	0	1	0	0	0	2	0	16-2	10-0	5	2.97
Mar 07	vs FIU Golden Panthers	7.0	7	1	1	2	7	0	0	0	0	0	1	2	0	4-1	11-0	6	2.84
Mar 09	GRAND CANYON	9.0	5	2	0	1	14	1	0	0	0	0	0	1	0	4-2	12-0	7	2.60
Mar 12	AUBURN TIGERS	9.0	10	8	3	2	12	1	0	3	1	0	0	0	0	9-8	13-0	8	2.63
Mar 13	AUBURN TIGERS	9.0	11	7	7	2	11	1	0	1	0	0	0	1	0	16-7	14-0	9	2.95
Mar 14	AUBURN TIGERS	9.0	7	3	3	2	11	1	0	1	0	1	0	1	0	8-3	15-0	9	2.95
Mar 16	at Cal State Fullerton	9.0	9	5	5	2	5	4	0	1	0	1	1	0	0	6-5	16-0	10	3.09
Mar 17	at Cal State Fullerton	9.0	8	6	4	4	4	2	0	0	2	0	2	0	0	8-6	17-0	11	3.14
Mar 19	HOUSTON COUGARS	9.0	6	1	1	1	9	0	0	1	0	1	0	2	0	10-1	18-0	11	3.02
Mar 20	HOUSTON COUGARS	9.0	3	0	0	2	12	0	0	0	0	0	0	1	0	6-0	19-0	11	2.86
Mar 21	HOUSTON COUGARS	9.0	10	5	5	4	5	3	0	0	0	0	2	1	0	6-5	20-0	12	2.97
*Mar 26	CAL GOLDEN BEARS	9.0	9	5	5	2	11	3	0	1	2	0	0	1	0	12-5	21-0	12	3.06
*Mar 27	CAL GOLDEN BEARS	9.0	4	1	1	2	9	1	0	1	0	0	2	0	0	6-1	22-0	12	2.97
*Mar 28	CAL GOLDEN BEARS	9.0	3	2	1	1	14	2	0	0	1	0	0	0	0	3-2	23-0	12	2.88
*Apr 01	at Oregon Ducks	9.0	5	0	0	1	7	1	0	0	0	0	4	1	0	1-0	24-0	13	2.76
*Apr 02	at Oregon Ducks	11.2	12	6	1	6	15	1	0	0	0	0	2	0	0	5-6	24-1	13	2.66
*Apr 03	at Oregon Ducks	9.0	7	3	3	1	5	1	1	0	0	1	1	1	0	7-3	25-1	14	2.67
Apr 05	SAN DIEGO TOREROS	9.0	5	0	0	4	7	0	0	0	0	0	0	2	0	15-0	26-1	14	2.57
Apr 06	SAN DIEGO TOREROS	9.0	14	6	6	5	12	3	0	0	1	0	2	1	0	11-6	27-1	14	2.69
*Apr 09	at Washington State	8.1	10	6	3	1	9	3	1	0	2	0	1	1	0	5-6	27-2	14	2.71
*Apr 10	at Washington State	9.0	11	7	7	4	3	4	0	0	2	0	2	1	0	11-7	28-2	15	2.85
*Apr 11	at Washington State	8.0	9	9	8	2	3	3	0	1	1	0	6	1	0	5-9	28-3	15	3.03
*Apr 16	USC TROJANS	9.0	7	4	3	2	10	2	0	0	1	0	1	0	0	5-4	29-3	16	3.03
*Apr 17	USC TROJANS	9.0	8	3	3	3	8	0	0	1	1	0	0	1	0	5-3	30-3	17	3.03
*Apr 18	USC TROJANS	9.0	9	6	4	4	9	4	0	1	0	0	1	1	0	14-6	31-3	17	3.06
Apr 20	ARIZONA	9.0	8	4	4	3	7	2	0	0	1	1	1	0	0	2-4	31-4	17	3.09
*Apr 23	WASHINGTON HUSKIE	9.0	8	2	2	1	7	1	0	0	0	0	1	0	0	10-2	32-4	17	3.06
*Apr 24	WASHINGTON HUSKIE	9.0	11	9	8	3	1	2	0	1	0	0	4	1	0	4-9	32-5	17	3.19
*Apr 25	WASHINGTON HUSKIE	9.0	14	4	4	1	4	0	0	1	0	0	1	5	0	10-4	33-5	17	3.21
Apr 27	SAN FRANCISCO	9.0	12	5	2	1	9	5	0	0	0	0	2	2	0	11-5	34-5	17	3.18
Apr 28	SAN FRANCISCO	9.0	7	3	3	1	13	4	0	0	1	1	1	0	0	21-3	35-5	18	3.18
*Apr 30	at UCLA Bruins	9.0	6	1	1	3	11	0	0	0	0	0	1	2	0	5-1	36-5	18	3.12
*May 01	at UCLA Bruins	9.0	9	1	1	4	7	0	0	0	1	0	3	3	0	6-1	37-5	19	3.07
*May 02	at UCLA Bruins	9.0	6	3	3	4	6	1	0	1	1	0	2	1	0	12-3	38-5	19	3.07
May 04	ARIZONA	9.0	3	1	0	0	10	0	0	0	1	0	0	0	0	13-1	39-5	19	3.00
May 10	BYU COUGARS	9.0	3	0	0	0	15	1	0	0	0	0	1	1	0	14-0	40-5	19	2.93
May 11	BYU COUGARS	9.0	8	2	0	1	10	1	0	0	0	1	1	0	0	7-2	41-5	19	2.87
*May 15	at Arizona	9.0	11	4	4	1	9	0	2	1	0	0	2	1	0	12-4	42-5	19	2.89
*May 16	at Arizona	8.0	13	12	9	4	7	4	0	1	3	0	1	0	1	4-12	42-6	19	3.03
*May 17	at Arizona	9.0	4	2	2	5	9	0	0	0	I	1	2	1	0	4-2	43-6	20	3.01
*May 21	OREGON STATE	9.0	8	4	4	3	11	1	0	1	0	0	0	1	0	10-4	44-6	20	3.03
*May 22	OREGON STATE	9.0	8	5	5	4	8	2	0	3	0	0	1	3	0	6-5	45-6	21	3.07
*May 23	OREGON STATE	9.0	12	9	9	4	10	4	0	1	2	0	0	0	0	8-9	45-7	21	3.18
*May 27	at Stanford Cardinal	9.0	9	2	2	3	6	2	0	1	0	0	1	0	0	4-2	46-7	22	3.16
*May 28	at Stanford Cardinal	8.0	12	5	3	2	5	2	0	0	1	0	0	2	0	2-5	46-8	22	3.16
*May 29	at Stanford Cardinal	9.0	8	6	3	4	10	1	0	1	0	0	0	0	0	8-6	47-8	23	3.16
Jun 04	MILWAUKEE	9.0	3	2	1	3	10	1	0	0	0	0	0	1	0	6-2	48-8	23	3.12
Jun 05	HAWAI'I	9.0	5	1	1	1	10	0	0	1	0	0	0	2	0	12-1	49-8	23	3.08
Jun 06	HAWAI'I	9.0	6	4	4	3	7	1	0	1	0	0	0	1	0	8-4	50-8	23	3.10
Jun 12	ARKANSAS RAZORBA	12.0	12	6	6	3	13	2	0	1	0	0	1	0	0	7-6	51-8	23	3.13
Jun 13	ARKANSAS RAZORBA	12.0	12	5	5	3	13	2	0	1	0	0	2	2	0	7-5	52-8	23	3.14
Totals		541.0	480	231	189	160	537	87	6	35	30	9	64	59	1	513-231	52-8	23	3.14

#22 Aplin, Andrew - 40 games (All games)

Date Feb 19	Opponent NORTHERN ILLINOIS	Pos Of	AB 0	R ()	Н 0	RBI 0	2B ()	3B ()	HR 0	BB ()	SB ()	cs 0	HBP S	SAC 0	SF 0	GDP ()	к 0	РО ()	A 0	Е 0	Avg
Feb 20	NORTHERN ILLINOIS	*of	4	2	2	2	0	0	0	0	0	0	1	0	0	0	0	1	0	0	.500
Feb 26	TOWSON TIGERS	ph/of	1	ō	ō	Ó	ŏ	Ő	Ő	ŏ	ŏ	Ő	Ó	ŏ	ŏ	ŏ	Ő	Ó	ŏ	Ő	.400
Feb 27	TOWSON TIGERS-2	*0f	4	ŏ	Ŏ	ŏ	ŏ	Ő	Ő	1	ŏ	Ŏ	Ő	ŏ	ŏ	ŏ	1	3	ŏ	Ŏ	.222
Mar 04	vs Cal Poly Mustangs	of	ö	ŏ	ŏ	ŏ	ŏ	ŏ	ŏ	ò	ŏ	ŏ	ŏ	ŏ	ŏ	ŏ	ò	ŏ	ŏ	ŏ	.222
Mar 05	vs Oregon State	of	ŏ	Ŏ	Ŏ	Ŏ	Ŏ	Ŏ	Ŏ	Ŏ	Ŏ	Ŏ	Ŏ	Ŏ	Ŏ	Ŏ	Ŏ	Ŏ	Ŏ	Ŏ	.222
Mar 06	vs UC Riverside	*of	5	3	3	1 1	Õ	Õ	Õ	Ŏ	Ĩ	Õ	ŏ	Ŏ	Õ	Õ	Õ	3	Ŏ	Õ	.357
Mar 07	vs FIU Golden Panther	*of	3	Ĭ	1	1	Ŏ	Ŏ	Ŏ	1	1	Ŏ	Ŏ	Ŏ	Ŏ	Ŏ	Ĩ	3	Ŏ	Õ	.353
Mar 09	GRAND CANYON	of	Ō	Ó	Ó	Ó	Ō	Ō	Õ	Ó	Ó	Ō	Õ	Õ	Ō	Ō	Ó	Ō	Ō	Ō	.353
Mar 12	AUBURN TIGERS	of	0	0	0	0	0	0	0	0	0	0	0	0	0	0	0	0	0	0	.353
Mar 14	AUBURN TIGERS	of	0	0	0	0	0	0	0	0	0	0	0	0	0	0	0	0	0	0	.353
Mar 16	at Cal State Fullerton	*of	4	1	2	0	0	0	0	0	1	0	0	0	0	0	0	0	0	0	.381
Mar 17	at Cal State Fullerton	*of	2	1	1	2	0	1	0	1	0	0	0	1	0	0	0	5	0	0	.391
Mar 21	HOUSTON COUGARS	*of	3	2	1	1	1	0	0	1	0	0	0	0	0	0	0	4	0	0	.385
Mar 26	CAL GOLDEN BEARS	of	1	0	0	0	0	0	0	0	0	0	0	0	0	0	0	0	0	0	.370
Mar 27	CAL GOLDEN BEARS	of	0	0	0	0	0	0	0	0	0	0	0	0	0	0	0	0	0	0	.370
Mar 28	CAL GOLDEN BEARS	*of	3	0	0	0	0	0	0	1	0	0	0	0	0	0	2	0	0	0	.333
Apr 01	at Oregon Ducks	of	0	0	0	0	0	0	0	0	0	0	0	0	0	0	0	0	0	0	.333
Apr 02	at Oregon Ducks	of	0	0	0	0	0	0	0	1	0	0	0	0	0	0	0	2	0	0	.333
Apr 05	SAN DIEGO TORERO	*of/of	3	1	1	0	0	0	0	1	1	0	1	0	0	0	1	1	0	0	.333
Apr 06	SAN DIEGO TORERO	*of	3	1	1	0	0	0	0	1	1	0	0	0	0	0	1	0	0	0	.333
Apr 10	at Washington State	*of	5	0	2	0	0	0	0	0	0	0	0	0	0	0	0	4	0	0	.341
Apr 11	at Washington State	*of	4			0	0	0	0	0	0	0	0	0	0	0	0		0	0	.333
Apr 18	USC TROJANS	*of	4	Î	1	2	0	0	0	1	0	1	0	0	0	0	0	Î	1	0	.327
Apr 23	WASHINGTON HUSKI	Of	0	0	0	0	0	0	0	0	0	0	0	0	0	0	0	0	0	0	.327
Apr 25	WASHINGTON HUSKI	0f *of	0	0	0	0	0	0	0	0	0	0	0	0	0	0	0	0	0	0	.327
Apr 27	SAN FRANCISCO	*Of	3	1	1	0	0	0	0		0	0	0		0	0	0	3	0	0	.327
Apr 28	SAN FRANCISCO	pr/of	2	I	0	2	0 0	0	0	0	0	0	0	0	0	0	0	2	0	0 0	.333
May 02	at UCLA Bruins ARIZONA	of *of	1	0	1	1	0	0	0	0	0 0	0	0	0 0	0 0	0 0	0	2	0 0	0	.327 .333
May 04 May 10	BYU COUGARS	*of	Z 4	2	2	0	0	1	0	2 1	1	0	0	0	0	0	0	2 1	0	0	.333
May 10 May 11	BYU COUGARS	*of	4	2	2	0	0	0	0	0	0	0	0	0	0	0	0	0	1	0	.338
May 16	at Arizona	ph	4	0	0	0	0	0	0	0	0	0	0	0	0	0	0	0	0	0	.330
May 17	at Arizona	*dh	2	0	2	2	0	0	0	1	0	1	0	0	0	0	0	0	0	0	.333
May 21	OREGON STATE	*of	3	2	1	0	0	0	0	2	0	Ó	0	Ő	0	Ő	1	1	0	0	.340
May 22	OREGON STATE	*of	1	Ő	1	0	Ő	0	0	Ő	Ő	0	0	Ő	Ő	0	0	3	Ő	Ő	.347
May 28	at Stanford Cardinal	*dh	7 2	Ő	Ó	Ő	ŏ	Ő	ŏ	1	ŏ	Ő	Ő	ŏ	Ő	ŏ	Ő	Ő	Ő	Ő	.329
Jun 06	HAWAI'I	*of	4	1	2	Ő	1	Ő	Ő	Ó	ŏ	Ő	Ő	ŏ	ŏ	1	Ő	2	Ő	Ő	.337
Jun 12	ARKANSAS RAZORBA	*of	4	1	2	ŏ	1	ŏ	ŏ	2	1	ŏ	ŏ	ŏ	ŏ	Ó	2	3	ŏ	ŏ	.345
Jun 13	ARKANSAS RAZORBA	pr	Ó	Ó	Ō	ŏ	Ó	ŏ	ŏ	ō	Ó	ŏ	ŏ	ŏ	ŏ	ŏ	Ō	ŏ	ŏ	ŏ	
Totals		23gs	87	24	30	14	3	Ž	Ŏ	19	7	2	Ž	2	Ŏ	1	10	46	2	Ŏ	<u>.345</u> .345
		- 3 -																			

On base pct. .472 • Slugging pct. .425

#13 Barnes, Austin - 46 games (All games)

Date		Pos	AB 3	R	Н	RBI	2B	3B	HR	BB	SB		HBP S	AC	SF		К 1	P0	A	E	Avg
Feb 19 Feb 20	NORTHERN ILLINOIS NORTHERN ILLINOIS-	°C *C	ა ნ	0 2	0	0 4	0 2	0 1	0	0	0	0	0	0	0	0	0	13 7	1	0	.000 .500
Feb 26	TOWSON TIGERS	۲ ۲C	1	2	2	4	1	0	0	1	0	0	0	0	0	0	0	15	0	0	.500
Feb 20	TOWSON TIGERS-2	ں 2*	4	1	1	1	Ó	0	1	1	0	0	0	0	0	0	0	13	0	0	.438
Feb 28	TOWSON TIGERS	C	4	0	0	0	0	0	0	0	0	0	0	0	0	0	0	0	0	0	.438
Mar 04	vs Cal Poly Mustangs	ں 2*	2	2	1	Ő	0	0	0	1	1	0	1	Ő	0	0	0	10	0	Ő	.444
Mar 04	vs UC Riverside	*C	Z /	2	2	1	0	0	0	0	0	0	1	0	0	0	0	3	1	0	.455
Mar 12	AUBURN TIGERS	*C	4	2	1	Ó	0	0	0	Ő	Ő	0	Ó	Ő	0	Ő	0	11	2	Ő	.423
Mar 14	AUBURN TIGERS	с *С	2	Ő	Ó	Ő	0	0	0	1	Ő	0	0	Ő	0	0	0	10	1	Ő	.379
Mar 17	at Cal State Fullerton	*C	4	2	1	1	Ő	Ő	Ő	Ó	ŏ	Ő	0	Ő	Ő	Ő	Ő	3	Ó	2	.364
Mar 19	HOUSTON COUGARS	*C	3	ō	Ó	Ó	Ő	Ő	ŏ	1	ŏ	Ő	0	ŏ	ŏ	Ő	Ő	9	ŏ	Ő	.333
Mar 20	HOUSTON COUGARS	*C	5	ŏ	ŏ	ŏ	Ő	Ő	ŏ	Ó	ŏ	ŏ	ŏ	Ő	ŏ	Ő	2	12	ŏ	Ő	.293
Mar 21	HOUSTON COUGARS	C	Ő	ŏ	ŏ	ŏ	ŏ	ŏ	ŏ	ŏ	ŏ	ŏ	ŏ	ŏ	ŏ	ŏ	Ō	0	ŏ	ŏ	.293
Mar 26	CAL GOLDEN BEARS	*C	4	1	2	ŏ	Ő	Ő	ŏ	1	Ĭ	ŏ	ŏ	Ő	ŏ	Ő	1	11	ŏ	Ő	.311
Mar 27	CAL GOLDEN BEARS	*C	3	1	1	1	ŏ	ŏ	ŏ	1	Ó	ŏ	ŏ	ŏ	ŏ	ŏ	Ö	10	ŏ	ŏ	.312
Mar 28	CAL GOLDEN BEARS	C	Ő	Ó	Ó	Ó	Ő	Ő	ŏ	Ó	ŏ	ŏ	ŏ	Ő	ŏ	Ő	ŏ	1	ŏ	Ő	.312
Apr 01	at Oregon Ducks	*C	3	ŏ	ŏ	ŏ	ŏ	ŏ	ŏ	ŏ	ŏ	ŏ	ŏ	ŏ	ŏ	ŏ	ŏ	Ż	ŏ	ŏ	.294
Apr 02	at Oregon Ducks	*C	4	Ĭ	Ĭ	ŏ	ĭ	ŏ	ŏ	Ĭ	ŏ	ŏ	ŏ	ŏ	ŏ	ŏ	Ĭ	17	ŏ	ŏ	.291
Apr 06	SAN DIEGO TORERO	*C	4	1	1	ŏ	Ö	ŏ	ŏ	Ö	ŏ	ŏ	ŏ	ŏ	ŏ	ŏ	Ō	13	ŏ	ŏ	.288
Apr 09	at Washington State	*C	3	1	1	Ŏ	1	Õ	Ŏ	Ŏ	Ŏ	Ŏ	Ŏ	1	Ŏ	1	Ŏ	10	1	Ŏ	.290
Apr 11	at Washington State	*C	3	Ò	1	Õ	Ó	Õ	Ŏ	Ŏ	Õ	Ŏ	Ŏ	Ó	Ŏ	Ó	Ŏ	3	Ò	Õ	.292
Apr 16	USC TROJANS	*C	3	Õ	Ó	Ō	Õ	Õ	Õ	Õ	Ō	Õ	Õ	Õ	Õ	Õ	1	9	1	Õ	.279
Apr 17	USC TROJANS	С	0	0	0	0	0	0	0	0	0	0	0	0	0	0	0	0	0	0	.279
Apr 18	USC TROJANS	*C	5	1	2	1	1	0	0	0	0	0	0	0	0	0	0	10	2	0	.288
Apr 20	ARIZONA	*с	3	0	1	0	0	0	0	0	0	0	0	0	0	0	0	7	1	1	.289
Apr 23	WASHINGTON HUSKI	*C	4	1	1	0	0	0	0	0	0	1	0	0	0	0	0	6	1	0	.287
Apr 24	WASHINGTON HUSKI	*с	4	0	0	0	0	0	0	0	0	0	0	0	0	1	0	2	0	0	.274
Apr 27	SAN FRANCISCO	*с	3	1	1	3	1	0	0	1	0	0	0	0	0	0	0	8	2	1	.276
Apr 30	at UCLA Bruins	*с	3	0	1	1	0	0	0	0	0	0	0	0	1	0	0	11	1	0	.278
May 01	at UCLA Bruins	°C	4	0	0	0	0	0	0	0	0	0	0	0	0	0	0	7	0	0	.266
May 04	ARIZONA	*C	3	1	1	2	0	0	0	1	0	1	0	0	0	0	0	9	0	0	.268
May 10	BYU COUGARS	°C	3	0	0	0	0	0	0	0	0	0	0	0	0	0	0	8	0	0	.260
May 11	BYU COUGARS	*C	2	0	0	0	0	0	0	0	0	0	0	0	0	0	0	3	0	1	.255
May 15	at Arizona	*C	4	2	2	2	2	0	0	0	0	0	1	0	0	0	0	7	1	0	.264
May 16	at Arizona	*C	3	0	1	1	1	0	0	1	0	0	0	0	0	0	1	/	1	0	.266
May 17	at Arizona	*C	2	1	0	1	0	0	0	1	2	0	1	0	0	0	0	8	2	0	.261
May 21	OREGON STATE	*C	3	1	1	2	0	0	0	0	0	0	0	0	1	0	0	8	1	0	.263
May 22	OREGON STATE	*C	2	1	0	0	0	0	0	2	0	0	0	0	0	0	0	8	0	0	.259
May 27	at Stanford Cardinal	*C	3	0	1	0	0	0	0	1	1	0	0	0	0	0	0	7	0	0	.261
May 28	at Stanford Cardinal	*C	3	0	0	0	0	0	0	0	0	0	0	0	0	0	2	6	I	0	.254
May 29	at Stanford Cardinal	C * -	0	0	0	0	0	0	0	0	0	0	0	0	0	0	0	3	0	0	.254
Jun 04	MILWAUKEE	*C	4	0	1	0	0	0	0	0	0	0	0	0	0		0	10	0	0	.254
Jun 05	HAWAI'I	*C	4	2	2	0		0	0	0	0	0	0	0	0	0	0	8	0	0	.262
Jun 06	HAWAI'I ARKANSAS RAZORBA	*C *C	5	0	0	0	0	0	0	0	0	0	0	1	0	0	0	6 15	1	0	.260 .250
Jun 12 Jun 13	ARKANSAS RAZORBA ARKANSAS RAZORBA	ປ *C	5 5	0	2	0	1	0	0	1	0	0	0	0	0	0	1	13	2 1	0	.250
<u>Jun 13</u> Totals	ANNANJAJ KALUKBA	41gs	141	31	37	22	12	1	1	17	5	2	6	3	2	2	10	364	24	5	.262
TUIAIS		4195	141	JI	57	22	12	I	I	17	0	2	U	J	2	J	10	504	24	5	.202

On base pct. .361 • Slugging pct. .383

#99 Barrett, Jake - 28 appearances (All games)

Date Feb 19 Feb 26 Feb 28 Mar 04 Mar 05 Mar 09 Mar 12 Mar 14 Mar 14 Mar 16 Mar 17 Mar 21 Mar 26 Apr 02 Apr 03 Apr 06 Apr 02 Apr 03 Apr 06 Apr 20 Apr	Opponent NORTHERN ILLINOIS TOWSON TIGERS TOWSON TIGERS vs Cal Poly Mustangs vs Oregon State GRAND CANYON AUBURN TIGERS at Cal State Fullerton at Cal State Fullerton HOUSTON COUGARS CAL GOLDEN BEARS at Oregon Ducks at Oregon Ducks SAN DIEGO TORERO at Washington State ARIZONA WASHINGTON HUSKI WASHINGTON HUSKI SAN FRANCISCO at UCLA Bruins BYU COUGARS BYU COUGARS BYU COUGARS at Arizona OREGON STATE HAWAI'I ARKANSAS RAZORBA	GS	IP 1.0 1.0 2.0 0.1 0.2 1.0 1.0 1.0 1.0 1.0 1.0 1.0 1.0	H 0 1 3 0 0 0 1 1 1 3 3 1 0 1 1 2 0 0 0 0 2 2 0 0 0 2 2 0 0 0 2 2 0 1 1 2 2 6	R 0 0 1 0 0 0 1 0 0 0 0 0 0 0 0 0 0 0 0	ER 0 0 1 0 0 0 0 0 0 0 0 0 0 0 0 0 0 0 0	BB 0 1 1 0 0 0 0 0 0 0 0 0 0 0 0 0 0 0 0	so 3 1 1 2 2 1 2 2 1 2 2 1 2 2 1 2 2 1 2 2 1 2 0 0 0 1 1 0 2 2 1 2 2 2 1 2 2 2 1 2 2 2 1 2 2 2 1 2 2 2 1 2 2 2 1 2 2 2 1 2 2 2 1 2 2 2 1 2 2 2 2 1 2 2 2 1 2 2 2 2 1 2 2 2 1 2 2 2 2 1 2 2 2 1 2 2 2 2 2 1 2 2 2 2 2 1 2 2 2 2 2 1 2 2 2 2 2 1 2 2 2 2 2 2 1 2	2B 0 0 1 0 0 0 0 0 0 0 0 0 0 0 0 0 0 0 0	3B 0 0 0 0 0 0 0 0 0 0 0 0 0 0 0 0 0 0 0	HR 0 0 0 0 0 0 0 0 0 0 0 0 0 0 0 0 0 0 0	WP 0 0 0 0 0 0 0 0 0 0 0 0 0 0 0 0 0 0 0		HBP 0 0 0 0 0 0 0 0 0 0 0 0 0 0 0 0 0 0 0	IBB 0 0 0 0 0 0 0 0 0 0 0 0 0 0 0 0 0 0	$\begin{array}{c} \text{Score} \\ 8.0 \\ 15.1 \\ 5.4 \\ 12.9 \\ 6.4 \\ 4.2 \\ 9.8 \\ 8.3 \\ 6.5 \\ 8.6 \\ 6.5 \\ 12.5 \\ 5.6 \\ 7.3 \\ 11.6 \\ 12.5 \\ 5.6 \\ 7.3 \\ 11.7 \\ 2.4 \\ 4.9 \\ 10.4 \\ 11.5 \\ 12.3 \\ 14.0 \\ 7.2 \\ 12.4 \\ 10.4 \\ 8.9 \\ 12.1 \\ \frac{7.5}{242-124} \end{array}$	W-L 0-0 0-0 0-0 1-0 1-0 2-0 2-0 2-0 2-0 2-0 2-0 2-0 2-0 2-0 2	Sv 0 0 0 0 0 0 0 0 0 0 0 0 0 0 0 0 0 0 0	ERA 0.00 2.25 2.08 1.80 1.50 2.57 2.25 2.08 3.48 5.73 5.25 4.85 4.20 4.50 4.50 4.29 4.29 4.09 3.91 3.75 3.60 3.29 3.18 3.41 3.41	NP 15 20 37 5 10 14 16 17 25 37 10 29 30 6 8 12 0 17 4 8 3 14 5 11 29 30 6 8 12 0 17 14 8 3 4 5 10 14 17 25 7 5 10 14 16 7 5 10 14 17 20 37 5 10 14 17 20 37 5 10 14 17 20 37 5 10 14 17 20 37 5 10 14 17 20 37 5 10 14 17 20 37 5 10 14 17 25 7 5 10 14 17 25 7 5 10 10 10 29 10 29 10 20 20 20 20 20 20 20 20 20 20 20 20 20
			Π	ם זר		ioru,	AICA	σαμ	peara	1003	(All A	James	7							
Date Feb 28 Mar 06 Mar 19 Apr 06 Apr 10 <u>Apr 28</u> Totals	Opponent TOWSON TIGERS vs UC Riverside HOUSTON COUGARS SAN DIEGO TORERO at Washington State SAN FRANCISCO	GS * 1	IP 1.0 3.0 1.0 3.1 0.2 3.0 12.0	H 0 1 3 5 13	R 0 0 3 3 6	ER 0 0 0 3 3 6	BB 1 2 0 2 2 1 8	so 2 1 0 4 1 4 12	2B 0 0 1 0 3 4	3B 0 0 0 0 0 0	HR 0 0 0 0 0 0	WP 0 0 0 0 0 0	ВК 0 0 0 0 1	HBP 0 0 0 0 0 0	IBB 0 0 0 0 0 0	Score 5-4 16-2 10-1 11-6 11-7 <u>21-3</u> 74-23	W-L 0-0 0-0 0-0 0-0 0-0 0-0 0-0	Sv 0 1 1 1 1 1	ERA 0.00 0.00 0.00 0.00 3.00 4.50 4.50	NP 20 33 13 66 24 57

#34 Blair, Seth - 17 appearances (All games)

Date		GS	IP	H	R	ER	BB	SO	2B	3B	HR	WP	BK	HBP	IBB	Score	W-L	Sv	ERA	NP
Feb 19	NORTHERN ILLINOIS	*	5.0	3	1	1	2	5	0	0	0	0	0	2	0	8-0	1-0	0	0.00	97
Feb 26	TOWSON TIGERS		5.0	Ó	<u> </u>	<u> </u>	2	9	0	0	0	0	0	0	0	15-1	2-0	0	0.90	93
Mar 04	vs Cal Poly Mustangs	^	6.0	6	5	5	3	6	0	1	3	0	0	0	0	12-9	2-0	0	3.38	90
Mar 12	AUBURN TIGERS	*	5.0	6	7	2	1	4	1	0	2	1	0	0	0	9-8	2-0	0	3.43	66
Mar 19	HOUSTON COUGARS	*	7.0	5	1	1	1	8	0	0	1	0	1	0	0	10-1	3-0	0	2.89	87
Mar 26	CAL GOLDEN BEARS	*	5.1	8	5	5	2	5	3	0	1	2	0	0	0	12-5	4-0	0	3.78	96
Apr 01	at Oregon Ducks	*	7.0	5	0	0	0	5	1	0	0	0	0	3	0	1-0	5-0	0	3.12	93
Apr 09	at Washington State	*	6.1	7	5	2	1	7	2	0	0	2	0	1	0	5-6	5-0	0	3.09	98
Apr 16	USC TROJANS	*	6.2	7	4	3	0	7	2	0	0	1	0	1	0	5-4	6-0	0	3.21	98
Apr 23	WASHINGTON HUSKI	*	8.0	8	2	2	1	4	1	0	0	0	0	1	0	10-2	7-0	0	3.08	110
Apr 30	at UCLA Bruins	*	6.2	6	1	1	3	6	0	0	0	0	0	1	0	5-1	7-0	0	2.91	115
May 10	BYU COUGARS	*	3.0	1	0	0	0	4	1	0	0	0	0	1	0	14-0	8-0	0	2.79	39
May 15	at Arizona	*	6.0	9	4	4	1	6	0	2	1	0	0	1	0	12-4	9-0	0	3.04	97
May 21	OREGON STATE	*	7.0	8	4	4	2	9	1	0	1	0	0	0	0	10-4	10-0	0	3.21	113
May 27	at Stanford Cardinal	*	6.0	8	2	2	3	5	2	0	1	0	0	1	0	4-2	11-0	0	3.20	118
Jun 05	HAWAI'I	*	7.0	3	1	1	0	8	0	0	1	0	0	0	0	12-1	12-0	0	3.06	80
Jun 12	ARKANSAS RAZORBA	*	5.0	9	5	5	2	6	2	0	0	0	0	1	0	7-6	12-0	0	3.35	100
Totals		17	102.0	105	47	38	24	104	16	3	11	6	1	13	0	151-54	12-0	0	3.35	-

#51 Borup, Jake - 16 appearances (All games)

Date Feb 20	Opponent NORTHERN ILLINOIS-	GS *	IР 5.0	H	R	ER 1	BB	SO	2B	3B	HR	WP	BK	HBP	IBB	Score 26-1	W-L 1-0	Sv	ERA 1.80	NP 75
Feb 20 Feb 27	TOWSON TIGERS-1	*	6.0	4	0	0	2	6	1	0	0	0	0	0	0	9-1	2-0	0	0.82	77
Mar 07	vs FIU Golden Panther	*	5.0	6	ĭ	ĭ	2	3	Ö	ŏ	ŏ	ŏ	ŏ	Ĭ	ŏ	4-1	3-0	ŏ	1.12	82
Mar 14	AUBURN TIGERS	*	5.0	5	3	3	1	6	1	0	1	0	1	0	0	8-3	4-0	0	2.14	91
Mar 21	HOUSTON COUGARS	*	5.0	6	2	2	2	3	3	0	0	0	0	0	0	6-5	5-0	0	2.42	74
Mar 28	CAL GOLDEN BEARS	*	7.2	2	1	1	1	13	1	0	0	1	0	0	0	3-2	5-0	0	2.14	99
Apr 03	at Oregon Ducks	*	7.0	6	3	3	1	4	1	1	0	0	0	1	0	7-3	6-0	0	2.43	113
Apr 11	at Washington State	*	2.1	4	5	5	1	0	2	0	0	0	0	3	0	5-9	6-1	0	3.35	43
Apr 18	USC TROJANS	*	7.0	6	5	3	2	6	3	0	0	0	0	1	0	14-6	7-1	0	3.42	111
Apr 25	WASHINGTON HUSKI	*	5.1	11	3	3	1	2	0	0	0	0	0	1	0	10-4	8-1	0	3.58	75
May 02	at UCLA Bruins	*	6.0	5	2	2	2	4	1	0	0	1	0	2	0	12-3	9-1	0	3.52	94
May 11	BYU COUGARS		3.0	5	1	0	0	1	1	0	0	0	0	0	0	7-2	10-1	0	3.36	35
May 17	at Arizona	*	5.2	1	1	1	4	4	0	0	0	0	1	1	0	4-2	10-1	0	3.21	94
May 23	OREGON STATE	*	1.2	6	5	5	1	1	2	0	1	0	0	0	0	8-9	10-1	0	3.77	51
May 29	at Stanford Cardinal	*	4.0	5	5	3	3	2	1	0	1	0	0	0	0	8-6	10-1	0	3.93	80
Jun 06	HAWAI'I	*	6.0	6	4	4	3	3	1	0	1	0	0	0	0	8-4	11-1	0	4.08	83
Totals		15	81.2	79	42	37	26	63	18	1	4	2	2	10	0	139-61	11-1	0	4.08	-

#49 Calhoun, Kole - 59 games (All games)

Date	Opponent	Pos	AB	R	Н	RBI	2B	3B	HR	BB	SB	CS	HBP S	SAC	SF	GDP	К	PO	А	E	Avg
Feb 19	NORTHERN ILLINOIS	*of/1b	2	1	1	1	0	0	0	3	0	0	0	0	0	0	0	3	0	0	.500
Feb 20 Feb 20	NORTHERN ILLINOIS- NORTHERN ILLINOIS-	*1b *of/of	5	0 2	0 2	0 1	0 0	0	0	0	0 0	0	0	0	0	0	2 0	7 0	2 0	0	.143 .300
Feb 26	TOWSON TIGERS	*of	4	1	1	2	0	Ó	Ō	1	Õ	Ó	Ō	Õ	1	Õ	1	1	0	Ō	.286
Feb 27	TOWSON TIGERS-1	*of	4	1	1	0	0	1	0	1	0	0	0	0	0	0	0	0	0	0	.278
Feb 27 Feb 28	TOWSON TIGERS-2 TOWSON TIGERS	*of *1b	5	1	2	0	1 0	0 0	0	2	2	0	0	0 0	0	0	1	0 10	0	0 0	.304 .308
Mar 04	vs Cal Poly Mustangs	*of	4	1	2	2	2	Ŏ	Ő	1	Ō	1	Ŏ	Ő	Ŏ	Ŏ	Ó	1	Ó	Ŏ	.333
Mar 05	vs Oregon State	*0f	3	1	0	0	0	0	0	2	0	0	0	0	0	0	1	0	0	0	.303
Mar 06 Mar 07	vs UC Riverside vs FIU Golden Panther	*of *of	4	0	2 0	0	0 0	0 0	0	0	0 0	0	0	0 0	0	0	0 2	2	0 0	0 0	.324 .293
Mar 09	GRAND CANYON	*of	4	0	1	2	0	Ő	0	Ő	Ő	0	Ő	Ő	0	Ó	1	3	0	Ő	.289
Mar 12	AUBURN TIGERS	*of	4	0	1	0	Ő	0	Ő	0	0	Ő	0	1	Ő	0	1	2	Ő	0	.286
Mar 13 Mar 14	AUBURN TIGERS AUBURN TIGERS	*of *of	5	0	0	1	0 0	0 0	0	0	0 0	0	1 0	0	0	0	2	0 4	0 0	0 0	.259 .246
Mar 16	at Cal State Fullerton	*of	3	1	1	1	0	0	0	1	0	0	0	0	0	0	1	3	1	0	.240
Mar 17	at Cal State Fullerton	*of	3	Ó	1	2	Ó	Õ	Ŏ	1	Ō	Ŏ	Õ	Ō	1	Ŏ	Ò	3	Ò	Ō	.254
Mar 19	HOUSTON COUGARS	*0f	3	1	2	4	0	0	1	1	0	1	1	0	0	0	0	1	0	0	.273
Mar 20 Mar 21	HOUSTON COUGARS HOUSTON COUGARS	*of *1b	3 4	2 0	2	0	0 0	0	0	2	0 1	0	0 0	0 0	0	0	0	0 5	0 0	0 0	.275 .288
Mar 26	CAL GOLDEN BEARS	*of	4	2	1	2	ŏ	ŏ	ŏ	1	Ó	ŏ	1	Ő	ŏ	ŏ	Ŏ	1	ŏ	ŏ	.286
Mar 27	CAL GOLDEN BEARS	*0f	3	0	0	0	0	0	0	1	0	1	0	0	0	0	1	0	0	0	.275
Mar 28 Apr 01	CAL GOLDEN BEARS at Oregon Ducks	*of *of	4	0	1	0	0	0	0	0	0 0	0	0	0 0	0	0	0	0	0 0	0 0	.274 .273
Apr 02	at Oregon Ducks	*of	6	1	1	1	0	0	1	0	Ő	Ő	Ő	0	0	0	2	3	1	0	.275
Apr 03	at Oregon Ducks	*of	4	1	2	2	0	0	0	0	0	0	0	0	0	0	0	2	0	0	.276
Apr 05	SAN DIEGO TORERO SAN DIEGO TORERO	*of *1b	3	2	1	1	0 0	0	0	2 0	0 0	0	0	0 0	0	0	2 2	0 7	0 1	0 0	.277 .276
Apr 06 Apr 09	at Washington State	*of	4	0	0	0	0	0	0	0	0	0	0	0	0	0	1	1	0	0	.276
Apr 10	at Washington State	*of	3	1	1	Õ	1	Õ	Ō	2	Õ	0	Ō	Õ	Õ	Õ	Ó	1	0	Ō	.268
Apr 11	at Washington State	*of	5	0	4	1	1	0	0	0	0	0	0	0	0	0	0	3	0	0	.291
Apr 16 Apr 17	USC TROJANS USC TROJANS	*of *of	3 4	1	1	0	0 0	0 0	0	1	0 0	0	0 0	0 0	0	0	1	0 3	0 0	0 0	.292 .290
Apr 18	USC TROJANS	*of	5	1	2	3	2	ŏ	Ŏ	Ó	Ő	Ŏ	Ŏ	Ő	Ŏ	ŏ	Ŏ	1	1	Ŏ	.295
Apr 20	ARIZONA	*of	4	0	2	0	1	0	0	0	0	0	0	0	0	1	0	4	0	0	.301
Apr 23 Apr 24	WASHINGTON HUSKI WASHINGTON HUSKI	*of *of	3	1	02	0 2	0 0	0 0	0	2	0 0	0	0	0 0	0	2 0	1	0 2	1 0	0 0	.294 .300
Apr 25	WASHINGTON HUSKI	*of	3	2	3	2	Ő	Ő	1	2	Ő	1	Ő	0	Ő	Ő	Õ	1	Ő	Ő	.315
Apr 27	SAN FRANCISCO	*of	4	1	1	1	0	0	1	1	0	0	0	0	0	0	2	5	0	0	.313
Apr 28 Apr 30	SAN FRANCISCO at UCLA Bruins	*of *of	4	3	2 2	0 0	0	0 0	0	1	0 0	0	0 0	0 0	0	0	1	1	0 0	0 0	.318 .325
May 01	at UCLA Bruins	*of	3	1	0	0	Ó	0	0	2	1	0	0	0	0	1	0	Ó	0	0	.323
May 02	at UCLA Bruins	*of	5	1	1	2	Ō	Õ	1	1	Ó	0	Õ	Ō	Õ	Ó	1	2	Ó	Ō	.315
May 04	ARIZONA BYU COUGARS	*of *of	3	2 0	1	2 0	0 0	0	1	1	1 0	0	0 0	0 0	0	0	0	3 0	0 0	0 0	.315
May 11 May 15	at Arizona	*of	3	2	1	3	0	0	1	2	0	0	0	0	0	0	1	1	0	0	.315 .316
May 16	at Arizona	*of	5	1	2	1	Õ	Õ	Ò	Ō	Ŏ	Ó	0	Ō	Õ	Õ	1	Ò	0	Ō	.318
May 17	at Arizona	*0f	3	0	0	0	0	0	0	1	1	0	0	0	0	0	1	1	0	0	.313
May 21 May 22	OREGON STATE OREGON STATE	*of *of	4	3	4	3	0	0	1	3	0	0	0	0 0	0	0	0	4	0	0	.328 .332
May 23	OREGON STATE	*of	4	1	1	1	ŏ	Ő	1	1	Ő	ŏ	Ő	ŏ	Ő	Ő	ŏ	2	ŏ	ŏ	.330
May 27	at Stanford Cardinal	*of	2	1	0	0	0	0	0	2	0	0	0	1	0	0	1	3	0	0	.326
May 28	at Stanford Cardinal	*of *of	3 5	1	1	0	0	0 0	0	1	0 0	0	0	0 0	0	0	2	1	0	0 0	.326
May 29 Jun 04	at Stanford Cardinal MILWAUKEE	*of	2	2	1	0 3	0 0	0	0 1	0 1	0	0 0	0 1	0	0 0	0	0 0	4 0	0 0	0	.323 .325
Jun 05	HAWAI'I	*of	5	1	1	2	0	0	1	Ó	0	0	Ó	0	0	0	0	2	0	Ō	.322
Jun 06	HAWAI'I	*of	4	1	2	1	0	0	1	1	0	0	0	0 0	0	0	0	2	0	0	.325
Jun 12 Jun 13	ARKANSAS RAZORBA ARKANSAS RAZORBA	*of *of	2	3	1 2	0	0 0	0	1 0	5 1	0 0	0 0	0 0	0	0	0 0	1	0 3	0 1	0 0	.327
Totals		59gs	217	60	71	59	11	2	17	62	Ž	6	5	2	2	5	38	112	9	Ĭ	<u>.327</u> .327

On base pct. .483 • Slugging pct. .631

#14 Carrillo, Xorge - 16 games (All games)

Date Feb 20	Opponent NORTHERN ILLINOIS-	Pos *C	AB 3	R 1	Н ()	RBI 1	2B 0	3B ()	HR 0	BB 1	SB ()	cs 0	HBP :	SAC	SF 1	GDP ()	к 0	PO 8	А 1	Е 1	Avg .000
Feb 27	TOWSON TIGERS-1	*C	4	1	1	2	Ŏ	Ŏ	1	Ó	Ŏ	Ŏ	Ŏ	Õ	Ó	Õ	Ő	10	1	Ó	.143
Mar 05	vs Oregon State	*C	2	2	2	1	1	0	0	2	0	0	Ó	0	0	0	Ó	9	1	0	.333
Mar 09	GRANĎ CANYON	*C	3	0	1	0	0	0	0	0	0	0	0	0	0	0	0	14	2	0	.333
Mar 13	AUBURN TIGERS	*с	4	3	3	2	1	0	1	1	0	0	0	0	0	0	0	11	1	0	.438
Mar 16	at Cal State Fullerton	*C	4	0	1	1	1	0	0	0	0	0	0	0	0	1	0	7	0	0	.400
Apr 23	WASHINGTON HUSKI	ph	1	0	0	0	0	0	0	0	0	0	0	0	0	0	0	0	0	0	.381
Apr 28	SAN FRANCISCO	*dh	5	2	2	0	0	0	0	1	1	0	0	0	0	0	1	0	0	0	.385
May 02	at UCLA Bruins	ph	1	0	0	0	0	0	0	0	0	0	0	0	0	0	0	0	0	0	.370
May 04	ARIZONA	ph	1	0	0	0	0	0	0	0	0	0	0	0	0	0	1	0	0	0	.357
May 10	BYU COUGARS	Ċ	1	0	0	0	0	0	0	0	0	0	0	0	0	0	0	8	0	0	.345
May 11	BYUCOUGARS	С	1	0	0	0	0	0	0	1	0	0	0	0	0	0	0	8	0	0	.333
May 15	at Arizona	С	0	0	0	0	0	0	0	0	0	0	0	0	0	0	0	1	0	0	.333
May 21	OREGON STATE	C	0	0	0	0	0	0	0	0	0	0	0	0	0	0	0	2	0	0	.333
May 29	at Stanford Cardinal	*С	4	1	2	0	0	0	0	0	0	0	0	0	0	0	0	7	0	0	.353
<u>Jun 05</u>	HAWAI'I	С	0	0	0	0	0	0	0	0	0	0	0	0	0	0	0	2	0	0	.353
Totals		8gs	34	10	12	7	3	0	2	6	1	0	0	0	1	1	2	87	6	1	.353

On base pct. .439 • Slugging pct. .618

#18 DeMichele, Joey - 8 games (All games)

Date	Opponent	Pos	AB	R	Н	RBI	2B	3B	HR	BB	SB	CS	HBP	SAC	SF	GDP	Κ	PO	Α	Ε	Avg
Feb 20	NÖRTHERN ILLINOIS-	2b	2	1	1	0	0	0	0	0	0	0	0	0	0	0	0	2	3	0	.50Ŭ
Feb 26	TOWSON TIGERS	2b/3b	1	0	0	1	0	0	0	0	0	0	0	0	0	0	0	1	1	0	.333
Mar 06	vs UC Riverside	3b	1	0	0	0	0	0	0	0	0	0	0	0	0	0	0	0	0	0	.250
Mar 19	HOUSTON COUGARS	ph/2b	1	0	0	0	0	0	0	0	0	0	0	0	0	0	0	0	2	0	.200
Apr 05	SAN DIEGO TORERO	ph/3b	0	0	0	0	0	0	0	1	0	0	0	0	0	0	0	0	0	0	.200
Apr 28	SAN FRANCISCO	ph/2b	2	0	0	0	0	0	0	0	0	0	0	0	0	0	1	0	0	0	.143
May 02	at UCLA Bruins	ph/2b	1	0	0	0	0	0	0	0	0	0	0	0	0	0	0	0	0	0	.125
May 04	ARIZONA	ph	1	0	0	0	0	0	0	0	0	0	0	0	0	0	1	0	0	0	.111
Totals		0ġs	9	1	1	1	0	0	0	1	0	0	0	0	0	0	2	3	6	0	.111

On base pct. .200 • Slugging pct. .111

#35 Kelly, Merrill - 17 appearances (All games)

Date Feb 20	Opponent NORTHERN ILLINOIS-	GS	IР 5.0	H 3	R 4	ER 3	BB 5	SO 3	2B 0	3B 0	HR 0	WP 0	BK 1	HBP 1	IBB 0	Score 10-5	W-L 1-0	Sv 0	ERA NP 5.40 107
Feb 28	TOWSON TIGERS	*	5.0	6	3	3	Ĭ	6	2	ŏ	ŏ	Ŏ	Ó	1	ŏ	5-4	2-0	ŏ	5.40 78
Mar 05	vs Oregon State	*	5.0	4	3	1	2	4	1	0	0	1	0	2	0	6-4	3-0	0	4.20 97
Mar 13	AUBUŘN TIGERS	*	5.1	8	7	7	2	6	1	0	1	0	0	0	0	16-7	4-0	0	6.20 95
Mar 20	HOUSTON COUGARS	*	7.0	2	0	0	2	8	0	0	0	0	0	0	0	6-0	5-0	0	4.61 89
Mar 27	CAL GOLDEN BEARS	*	6.1	2	1	1	2	5	0	0	1	0	0	2	0	6-1	6-0	0	4.01 87
Apr 02	at Oregon Ducks	*	4.2	6	4	0	2	5	1	0	0	0	0	2	0	5-6	6-0	0	3.52 85
Apr 10	at Washington State	*	7.0	7	4	4	2	2	3	0	0	1	0	1	0	11-7	7-0	0	3.77 108
Apr 17	USC TROJANS	*	6.1	7	3	3	3	4	0	0	1	1	0	0	0	5-3	8-0	0	3.83 102
Apr 24	WASHINGTON HUSKI	*	6.0	5	3	2	1	0	1	0	0	0	0	3	0	4-9	8-0	0	3.75 80
May 01	at UCLA Bruins	*	5.2	6	1	1	4	3	0	0	0	1	0	3	0	6-1	9-0	0	3.55 98
May 11	BYU COUGARS	*	3.0	3	1	0	0	2	0	0	0	0	1	0	0	7-2	9-0	0	3.39 40
May 16	at Arizona	*	3.2	5	6	5	1	3	1	0	0	2	0	0	0	4-12	9-1	0	3.86 62
May 22	OREGON STATE	*	7.0	4	2	2	3	7	1	0	1	0	0	1	0	6-5	9-1	0	3.74 107
May 28	at Stanford Cardinal	*	7.0	11	5	3	1	4	2	0	0	0	0	0	0	2-5	9-2	0	3.75 109
Jun 04	MILWAUKEE	*	8.0	3	2	1	3	8	1	0	0	0	0	0	0	6-2	10-2	0	3.52 113
<u>Jun 13</u>	ARKANSAS RAZORBA	*	6.1		3	3	3	5	1	0	0	0	0	2	0	7-5	10-2	0	<u>3.57 97</u>
Totals		17	98.1	89	52	39	37	75	15	0	4	6	2	18	0	112-78	10-2	0	3.57 -

#40 Lambson, Mitchell - 37 appearances (All games)

Date Feb 19	Opponent NORTHERN ILLINOIS	GS	IР 2.0	Н 0	R 0	ER 0	BB ()	SO 3	2B 0	3B 0	HR 0	WP 0	ВК 0	HBP 0	IBB 0	Score 8-0	W-L 0-0	Sv 0	ERA 0.00	NP 21
Feb 26	TOWSON TIGERS		2.0	Ŏ	ŏ	Ŏ	Ĭ	3	ŏ	ŏ	Ŏ	Ŏ	Ŏ	ŏ	ŏ	15-1	0-0	ŏ	0.00	30
Feb 27	TOWSON TIGERS-1		3.0	3	1	Ĩ	Ò	3	Ŏ	Ŏ	1	Ŏ	Ŏ	ľ	Ŏ	9-1	0-0	Ĭ	1.29	65
Mar 04	vs Cal Poly Mustangs		1.2	4	3	3	1	3	Õ	Ō	Ó	Õ	Ō	Ó	Õ	12-9	1-0	1	4.15	38
Mar 07	vs FIU Golden Panther		2.0	1	0	0	0	4	0	0	Ó	0	0	0	0	4-1	1-0	2	3.38	35
Mar 12	AUBURN TIGERS		2.0	3	0	0	1	3	0	0	0	0	0	0	0	9-8	1-0	2	2.84	36
Mar 13	AUBURN TIGERS		3.0	1	0	0	0	4	0	0	0	0	0	0	0	16-7	1-0	3	2.30	45
Mar 16	at Cal State Fullerton		3.1	1	1	1	1	4	0	0	0	0	0	1	0	6-5	2-0	3	2.37	61
Mar 20	HOUSTON COUGARS		1.0	0	0	0	0	1	0	0	0	0	0	0	0	6-0	2-0	3	2.25	15
Mar 21	HOUSTON COUGARS		1.1	1	0	0	0	0	0	0	0	0	0	0	0	6-5	2-0	3	2.11	14
Mar 26	CAL GOLDEN BEARS		1.2	0	0	0	0	2	0	0	0	0	0	0	0	12-5	2-0	3	1.96	16
Mar 27	CAL GOLDEN BEARS		1.2	1	0	0	0	2	0	0	0	0	0	0	0	6-1	2-0	3	1.82	23
Mar 28	CAL GOLDEN BEARS		0.1	0	0	0	0	0	0	0	0	0	0	0	0	3-2	2-0	3	1.80	6
Apr 01	at Oregon Ducks		1.0	0	0	0	1	1	0	0	0	0	0	0	0	1-0	2-0	3	1.73	17
Apr 02	at Oregon Ducks		2.1	1	0	0	3	4	0	0	0	0	0	0	0	5-6	2-0	3	1.59	47
Apr 06	SAN DIEGO TORERO		2.0	0	0	0	0	4	0	0	0	0	0	0	0	11-6	3-0	3	1.48	32
Apr 09	at Washington State		2.0	2	1	1	0	2	1	1	0	0	0	0	0	5-6	3-1	3	1.67	18
Apr 11	at Washington State		3.2	5	3	3	1	2	1	0	1	1	0	1	0	5-9	3-1	3	2.25	53
Apr 16	USC TROJANS		2.0	0	0	0	2	2	0	0	0	0	0	0	0	5-4	3-1	3	2.13	33
Apr 17	USC TROJANS		1.2	1	0	0	0	3	0	0	0	0	0	0	0	5-3	3-1	3	2.04	22
Apr 20	ARIZONA		1.2	I	I	I	I		0	0	0	0	I	0	0	2-4	3-1	3	2.18	33
Apr 23	WASHINGTON HUSKI		1.0	0	0	0	0	3	0	0	0	0	0	0	0	10-2	3-1	3	2.13	13
Apr 24	WASHINGTON HUSKI		1.0	2	•	3		1	1	0	1	0	0	0	0	4-9 11-5	3-2	3	2.70	16
Apr 27	SAN FRANCISCO at UCLA Bruins		3.0	3 0	0	0	0	L L		0	0	0	0 0	0	0	5-1	4-2 5-2	3	2.53 2.40	40 35
Apr 30 May 10			2.1 1.0	1	0	0	0	5	0	0	0	0 0	0	0	0	5-1 14-0	5-2 5-2		2.40	35 14
May 10 May 11	BYU COUGARS BYU COUGARS		1.0	0	0	0	0	2	0	0	0	0	0	1	0	7-2	5-2 5-2	3	2.30	14
May 15	at Arizona		2.0	0	0	0	0	2	0	0	0	0	0	1	0	12-4	5-2	3	2.22	23
May 15 May 17	at Arizona		2.0	2	0	0	1	2	0	0	0	0	0	0	0	4-2	6-2	2	2.22	46
May 21	OREGON STATE		1.0	Ő	0	0	1	0	0	0	0	0	0	Ő	0	10-4	6-2	3	2.13	22
May 22	OREGON STATE		1.0	3	3	3	0	1	1	0	2	0	0	Ő	0	6-5	7-2	3	2.53	24
May 22 May 23	OREGON STATE		0.2	1	Ő	0	1	1	Ó	0	Ő	1	Ő	Ő	0	8-9	7-2	3	2.50	16
May 27	at Stanford Cardinal		2.1	Ó	ŏ	Ő	Ó	1	Ő	Ő	ŏ	Ó	ŏ	ŏ	ŏ	4-2	7-2	3	2.40	35
May 29	at Stanford Cardinal		0.2	Ŏ	Ŏ	ŏ	1	1	Ŏ	Ő	Ő	Ő	ŏ	ŏ	Ő	8-6	7-2	3	2.37	9
Jun 04	MILWAUKEE		1.0	ŏ	ŏ	ŏ	ò	2	ŏ	ŏ	ŏ	ŏ	ŏ	ŏ	ŏ	6-2	7-2	3	2.34	12
Jun 06	HAWAI'I		2.0	Ŏ	ŏ	ŏ	ŏ	4	ŏ	Ŏ	ŏ	Ŏ	ŏ	ŏ	Ŏ	8-4	7-2	3	2.26	24
Jun 12	ARKANSAS RAZORBA		5.0	Ĭ	Õ	ŏ	Ĭ	7	ŏ	Ŏ	Ŏ	Ŏ	Ŏ	Ŏ	Ő	7-6	8-2	3	2.10	63
Totals		0	68.2	38	16	16	18	90	5	1	5	2	1	6	0	275-146	8-2	3	2.10	-
							-										-	-		

#2 MacPhee, Zack - 55 games (All games)

Feb 20 NORTHERN ILLINOIS- '2b 3 2 1 1 0 2 1 0 0 0 0 0 0 1 1 0 5720 Feb 20 NORTHERN ILLINOIS- '2b 3 2 3 0 0 2 1 0	Date	Opponent NORTHERN ILLINOIS	Pos	AB	R	H	RBI	2B 1	3B	HR	BB	SB			AC	SF		K	PO	A	E	Avg .750
Feb 26 TOWSON TIGERS '2b 3 2 3 0 0 1 0 2 1 0	Feb 20	NORTHERN ILLINOIS-	*2b	3	2	1	1	Ò	1	0		1	0	0	0	0	0	0	1	1	0	.571
Feb 27 TOWSON TIGERS-2 *2b 5 2 2 1 0 0 0 1 1 0 <td>Feb 26</td> <td>TOWSON TIGERS</td> <td>*2b</td> <td>4 3</td> <td>4</td> <td>3</td> <td>0</td> <td>0</td> <td>1</td> <td></td> <td></td> <td>1</td> <td></td> <td></td> <td></td> <td></td> <td></td> <td>0</td> <td>1</td> <td>0</td> <td>-</td> <td>.786</td>	Feb 26	TOWSON TIGERS	*2b	4 3	4	3	0	0	1			1						0	1	0	-	.786
Feb 28 TOWSON TIGERS '2b 4 0 1 1 0 0 0 1 3 0	Feb 27 Feb 27		*2b *2b	55	0		2		1	-	0	0					-		1		0	
Mar 05 vs Oregon State "2b 5 1 2 0 <td>Feb 28</td> <td>TOWSON TIGERS</td> <td>*2b</td> <td>4</td> <td>Õ</td> <td>1</td> <td>1</td> <td>0</td> <td>0</td> <td>Ó</td> <td>1</td> <td></td> <td>Ó</td> <td>-</td> <td>0</td> <td>0</td> <td>0</td> <td>0</td> <td></td> <td>3</td> <td></td> <td>.571</td>	Feb 28	TOWSON TIGERS	*2b	4	Õ	1	1	0	0	Ó	1		Ó	-	0	0	0	0		3		.571
Mar 06 vs UC Riverside *2b 2 1 2 1 0 1 0 <td></td> <td>vs Cal Poly Mustangs</td> <td></td> <td>4 5</td> <td>2</td> <td>2</td> <td>3</td> <td></td> <td></td> <td></td> <td></td> <td></td> <td></td> <td>0</td> <td></td> <td></td> <td>-</td> <td>-</td> <td></td> <td>5 2</td> <td></td> <td></td>		vs Cal Poly Mustangs		4 5	2	2	3							0			-	-		5 2		
Mar 14 AUBURN TIGERS *2b 1 3 0 0 0 0 4 2 0	Mar 06	vs UC Riverside	*2b	2	1	2	1		1	0		0	0	0		0		0	1	2	0	.564
Mar 17 at Cal State Fullerton *2b 5 1 2 1 0 1 0 <t< td=""><td>Mar 14</td><td>AUBURN TIGERS</td><td>*2b</td><td>4</td><td>2</td><td></td><td>-</td><td>0</td><td>-</td><td>0</td><td>4</td><td>-</td><td></td><td></td><td></td><td>0</td><td>-</td><td>0</td><td>1</td><td>2</td><td>0</td><td>.545</td></t<>	Mar 14	AUBURN TIGERS	*2b	4	2		-	0	-	0	4	-				0	-	0	1	2	0	.545
Mar 19 HOUSTON COUGARS *2b 3 2 2 4 0 0 1 1 0 <td></td> <td>at Cal State Fullerton</td> <td>*2b *2b</td> <td>55</td> <td>1</td> <td>1</td> <td>1</td> <td></td> <td>0</td> <td></td> <td></td> <td></td> <td></td> <td></td> <td></td> <td></td> <td>-</td> <td></td> <td>1</td> <td>3</td> <td>0</td> <td></td>		at Cal State Fullerton	*2b *2b	55	1	1	1		0								-		1	3	0	
Mar 21 HOUSTON COUGARS *2b 4 1 2 3 1 0 0 1 0 0 0 1 0 1 0 1 0 1 0 1 0 1 0 1 0 1 0 1 0 <td>Mar 19</td> <td>HOUSTON COUGARS</td> <td>*2b</td> <td>3</td> <td>2</td> <td></td> <td>•</td> <td>Ó</td> <td></td> <td>1</td> <td>1</td> <td>Ō</td> <td>0</td> <td>Ó</td> <td>0</td> <td>0</td> <td>0</td> <td>0</td> <td>3</td> <td>5</td> <td>-</td> <td>.509</td>	Mar 19	HOUSTON COUGARS	*2b	3	2		•	Ó		1	1	Ō	0	Ó	0	0	0	0	3	5	-	.509
Mar 26 CAL GOLDEN BEARS *2b 4 3 2 1 0 1 0 2 0 <td>Mar 20 Mar 21</td> <td></td> <td>^2b *2b</td> <td>3 4</td> <td>1</td> <td>0</td> <td></td> <td>0</td> <td></td> <td></td> <td></td> <td>0</td> <td></td> <td></td> <td></td> <td></td> <td></td> <td>0</td> <td>0</td> <td>1</td> <td></td> <td></td>	Mar 20 Mar 21		^2b *2b	3 4	1	0		0				0						0	0	1		
Mar 28 CAL GOLDEN BEARS *2b 4 0 1 0 <td>Mar 26</td> <td>CAL GOLDEN BEARS</td> <td>*2b</td> <td>4</td> <td>3</td> <td>2</td> <td>1</td> <td></td> <td>1</td> <td></td> <td></td> <td></td> <td>0</td> <td>0</td> <td>0</td> <td></td> <td></td> <td></td> <td>0</td> <td></td> <td>0</td> <td>.485</td>	Mar 26	CAL GOLDEN BEARS	*2b	4	3	2	1		1				0	0	0				0		0	.485
Apr 02 at Oregon Ducks *2b 6 1 2 0 <td>Mar 28</td> <td></td> <td>*2b</td> <td>4</td> <td>-</td> <td>1</td> <td></td> <td></td> <td>-</td> <td>-</td> <td>0</td> <td></td> <td></td> <td></td> <td>0</td> <td></td> <td>1</td> <td>1</td> <td>1</td> <td>3</td> <td></td> <td></td>	Mar 28		*2b	4	-	1			-	-	0				0		1	1	1	3		
Apr 03 at Oregon Ducks *2b 5 0 1 1 0 0 0 1 1 0 0 0 0 3 1 2 0 .420 Apr 05 SAN DIEGO TORERO *2b 5 1 1 2 0 0 1 0 0 0 0 0 0 2 3 5 0 .420 Apr 06 SAN DIEGO TORERO *2b 5 2 4 4 0 1 0<	Apr 01		*2b *2b	3	0		-		-					1	-		0		1			
Apr 06 SAN DIEGO TORERO *2b 5 2 4 4 0 1 0 <td>Apr 03</td> <td>at Oregon Ducks</td> <td>*2b</td> <td>5</td> <td>0</td> <td>1</td> <td>1</td> <td>0</td> <td>0</td> <td>Õ</td> <td></td> <td>1</td> <td>1</td> <td>Ō</td> <td>0</td> <td>0</td> <td></td> <td>3</td> <td>1</td> <td>2</td> <td>0</td> <td>.420</td>	Apr 03	at Oregon Ducks	*2b	5	0	1	1	0	0	Õ		1	1	Ō	0	0		3	1	2	0	.420
Apr 09 at Washington State *2b 3 2 2 3 0 0 1 1 1 0 0 0 0 0 3 1 .436 Apr 10 at Washington State *2b 4 2 3 3 0 0 1 1 1 0 0 0 0 1 7 0 .448 Apr 11 at Washington State *2b 5 1 2 1 0			20 *2b	5 5	2		4		0 1		0			-					3 2			.409 .429
Apr 11 at Washington State *2b 5 1 2 1 0 0 1 0		at Washington State	*2b *2b	3	2	2	3			1	1	1		-					0			
Apr 18 USC TROJANS *2b 3 2 1 0 0 3 1 0 0 0 1 4 1 .431 Apr 23 WASHINGTON HUSKI ph/2b 0 0 0 0 0 0 0 0 0 0 0 0 .431	Apr 11	at Washington State	*2b	5	1	2	1	0	Ō	1	0			0	0	Õ	Ō		4	2	0	.445
Apr 23 WASHINGTON HUSKI ph/2b 0 0 0 0 0 0 1 0 0 0 0 0 0 0 0 .431	Apr 16 Apr 18			3	-	0	-			-	1	0	0	-	-		-	1	4			
			ph/2b *2b	0			0	0	0	0	1	0	0	0	0	0	0	0 0	0 2	0	0	
Apr 25 WASHINGTON HUSKI *2b 5 3 3 0 1 0 0 0 0 0 0 0 0 1 6 9 0 .440	Apr 25	WASHINGTON HUSKI	*2b	5	3			1	-	-	Ő	Ō	0	Ó	0	0	-	1	6	9	0	.440
Apr 27 SAN FRANCISCO *2b 4 1 2 2 0 1 1 0 0 1 1 4 2 0 .442 Apr 28 SAN FRANCISCO *2b 5 2 2 0 0 0 0 0 1 2 0 .442			*2b *2b	4	1	2	2			1	1		•	-			1	1	4			
Apr 30 at UCLA Bruins *2b 5 0 1 0 0 0 0 0 0 0 0 0 0 1 3 4 0 .432	Apr 30	at UCLA Bruins	*2b	5	0	1	0	0	-	Õ	0	0	0	Õ	0	Õ	Ō	1		4	0	.432
May 01 at UCLA Bruins *2b 3 1 1 0 1 0 2 0 0 0 0 1 2 6 0 .430 May 02 at UCLA Bruins *2b 4 2 4 0 1 1 0 0 0 0 1 2 6 0 .430	May 02	at UCLA Bruins	*2b	4	2	2	4			1	1	0	0	0	Ō		Ō	1		3	0	.432
Maý 04 ARIZONA *2b 5 1 2 2 1 0 0 0 0 0 0 0 0 1 3 0 .430 May 10 BYU COUGARS *2b 4 1 0 0 0 0 0 0 0 1 2 4 0 .430	May 04 May 10		*2b *2h	5 4	1		2	1	-	-	0						-		1			
Maý 11 BYU COUGARS *2b 4 0	May 11	BYU COUGARS	*2b	4	Ö	0	0			0	0		0	Ó	0	0	Ō	-		2	0	.409
Maý 15 at Arizona *2b 4 3 2 1 1 0 1 0 0 0 1 1 3 0 .411 May 16 at Arizona *2b 2 1 1 0 0 0 0 1 3 1 0 .412	May 16		*2b	4	3 1	1	0	0	0		2	1		1			-	1	3	3 1		.412
Maý 17 at Arizona *2b 5 0 0 0 0 0 0 0 0 1 1 2 4 0 .400 May 21 OREGON STATE *2b 5 2 1 0 0 0 0 0 1 1 2 4 0 .400			*2b *2b	5			0 1					0					1	1	2			
Maý 22 OREGON STATE *2b 5 0 0 0 0 0 0 0 0 0 0 0 0 0 4 2 0 .389	May 22	OREGON STATE	*2b	5	0			0		Õ	0		0		Ō	Õ	Ō	0	-	2	0	.389
May 23 OREGON STATE *2b 3 0 1 0 2 0 1 0 0 1 0 .388 May 27 at Stanford Cardinal *2b 4 1 1 0 0 0 1 0 1 0 0 1 0 1 0 .388	May 23 May 27			3 4	0	1	0		0	0		0		0		0	-	1	0			
May 28 at Stanford Cardinal *2b 3 1 1 0 0 1 1 0 0 1 0 0 1 1 2 0 .384 May 29 at Stanford Cardinal *2b 4 1 2 0 0 1 0 0 0 0 0 1 0 2 .384 Jun 04 MILWAUKEE *2b 4 1 3 0 1 0 0 0 0 0 0 0 1 0 2 2 .381	May 28		*2b *2b		1	1		0			1		1					1	1	2		.384
	Jun 04	MILWAUKEE	*2b	4	1		0	1	0				0	0	0	0	0	Ó	1	5	0	.389
Jun 05 HAWAI'I *2b 5 2 4 3 0 1 0 0 0 1 1 5 0 .399 Jun 06 HAWAI'I *2b 5 0 1 1 0 0 0 0 0 0 1 1 5 0 .399 Jun 06 HAWAI'I *2b 5 0 1 1 0<		HAWAI'I	*2b *2b			4	3 1			0		0						0	0			.399
Jun 12 ARKANSAS RAZORBA *2b 7 1 3 1 0 0 0 0 0 0 0 0 0 4 4 0 1 .395	Jun 12	ARKANSAS RAZORBA	*2b	7	1	3	1				0				-	-		4			1	.395
Jun 13 ARKANSAS RAZORBA *2b 6 0 2 0 0 1 0 0 0 0 1 4 5 0 .394 Totals 54gs 221 66 87 64 8 14 9 40 19 4 4 1 2 4 38 93 168 10 .394	Totals		54gs			87					40				1			38				.394

On base pct. .491 • Slugging pct. .679

#15 Magee, Brandon - 5 games (All games)

Date	Opponent	Pos	AB	R	Н	RBI	2B	3B	HR	BB	SB	CS	HBP	SAC	SF	GDP	К	PO	А	Е	Avg
Feb 19	NÖRTHERN ILLINOIS	ph/of	0	0	0	0	0	0	0	1	0	0	0	0	0	0	0	0	0	0	.00Ŏ
Mar 06	vs UC Riverside	ph	1	0	1	0	0	0	0	0	0	0	0	0	0	0	0	0	0	0	1.000
Mar 19	HOUSTON COUGARS	ph/of	1	0	0	0	0	0	0	0	0	0	0	0	0	0	1	0	0	0	.500
Apr 05	SAN DIEGO TORERO	ph/of	1	0	0	0	0	0	0	0	0	0	0	0	0	0	1	2	0	0	.333
Apr 28	SAN FRANCISCO	ph	1	0	0	0	0	0	0	0	0	0	0	0	0	0	0	0	0	0	.250
Totals		0gs	4	0	1	0	0	0	0	1	0	0	0	0	0	0	2	2	0	0	.250

On base pct. .400 • Slugging pct. .250

#37 Maggi, Drew - 60 games (All games)

Date Feb 19	Opponent NORTHERN ILLINOIS	Pos *ss/of	АВ 2	R 2	н 0	rbi 0	2B 0	3B 0	HR 0	BB 3	SB 0	cs 0	hbp s	AC 0	SF 0	GDP 0	К 1	РО 0	А 1	Е 0	Avg .000
Feb 20	NORTHERN ILLINOIS-	*0f	5	2	3	1	1	Ő	Ő	1	2	0	Ő	0	0	Ő	1	2	Ó	0	.429
Feb 20	NORTHERN ILLINOIS-	*SS	5	2	1	1	0	0	0	1	0	0	0	0	0	0	0	0	3	0	.333
Feb 26 Feb 27	TOWSON TIGERS TOWSON TIGERS-1	*SS *of	3 /	0	1	2 0	0	0 0	0	0	1 0	0	0	0	0	0	0 2	0 2	2 0	0 0	.333 .316
Feb 27	TOWSON TIGERS-2	*SS	6	1	Ó	Ő	0	Ő	Ő	Ő	Ő	Ó	Ő	0	0	Ő	3	Ő	3	1	.240
Feb 28	TOWSON TIGERS	*of	3	0	0	0	0	0	0	1	2	0	0	1	0	0	1	3	0	0	.214
Mar 04 Mar 05	vs Cal Poly Mustangs	*SS *of	4	0	1	1	1 0	0 0	0	1 0	0	1 0	0	0 0	0	0	0 2	2 0	4 0	0 0	.219 .250
Mar 06	vs Oregon State	*of *SS	4	2	4	2	2	1	0	2	0	1	0	0	0	0	0	3	4	0	.250
Mar 07	vs FIU Golden Panther	*2b	3	1	2	ī	0	Ò	Ŏ	Ō	ĭ	Ò	1 1	Õ	Ŏ	1	Ŏ	1	2	Ŏ	.349
Mar 09	GRAND CANYON	*SS	3	1	1	0	0	0	0	1	0	0	0	0	0	0	1	1	1	0	.348
Mar 12 Mar 13	AUBURN TIGERS AUBURN TIGERS	*SS *SS	3 2	2	2 0	2	0	0	0	0	0	0 0	0	0 0	2	0	0	0 2	2 3	1 0	.367 .346
Mar 14	AUBURN TIGERS	*SS	4	Ó	2	Ō	Ő	Ő	ŏ	Ó	1	1	ŏ	1	Ó	ŏ	1	1	4	1	.357
Mar 16	at Cal State Fullerton	*of	4	1	2	0	0	0	0	0	2	0	0	1	0	0	0	4	0	0	.367
Mar 17 Mar 19	at Cal State Fullerton HOUSTON COUGARS	*SS *SS	5 4	1	4 2	0	0	0	0	0	0	0 0	0	0 0	0	0	0	4	2	0 0	.400 .406
Mar 20	HOUSTON COUGARS	*0f	5	Ó	1	0	0	0	0	Ö	0	0	0	0	0	0	1	2	0	0	.392
Mar 21	HOUSTON COUGARS	*SS	3	1	Ó	Ō	0	Õ	Õ	Õ	Ō	0	1	Õ	Ŏ	Ŏ	Ó	6	1	1	.377
Mar 26	CAL GOLDEN BEARS	*SS	4	2	2	2	0	0	0	2	2	0	0	0	0	0	0	2	2	0	.383
Mar 27 Mar 28	CAL GOLDEN BEARS CAL GOLDEN BEARS	*of *ss	3 /	0	03	0	0 0	0 0	0	1	0 0	0 0	0	0 0	0	0	1 0	03	0 0	0 0	.369 .386
Apr 01	at Oregon Ducks	*SS	4	1	1	1	Ő	Ő	1	Ó	Ő	0	Ő	0	Ő	Ő	3	2	6	Ő	.380
Apr 02	at Oregon Ducks	*of	5	1	3	1	0	0	0	1	0	0	0	0	0	0	0	0	0	0	.392
Apr 03 Apr 05	at Oregon Ducks SAN DIEGO TORERO	*SS *SS	4	2	2 2	2	0 0	0	0	0	2	0 0	0	0 0	0	0	0	3	4	0 0	.396 .400
Apr 05 Apr 06	SAN DIEGO TORERO	*0f	5	2	4	1	0	0	0	0	0	0	0	0	0	0	1	2	0	0	.400
Apr 09	at Washington State	*SS	5	1	0	0	0	0	0	0	0	0	0	0	Ó	Ó	2	1	2	0	.400
Apr 10	at Washington State at Washington State	*SS *of	2	2	0	0 0	0 0	0 0	0	3	4 0	0 0	0	0 0	0	1	0	3 2	4 0	0 0	.393 .393
Apr 11 Apr 16	USC TROJANS	*SS	3	Ó	1	0	0	0	0	0	1	0	1	0	0	0	0	4	1	1	.393
Apr 17	USC TROJANS	*SS	4	Ō	1	Õ	0	Õ	Ō	1	Ó	1	Ò	Õ	Ō	1	Ō	Ó	1	Ò	.388
Apr 18	USC TROJANS	*SS	2	3	1	1	0	0	0	3	2	0	0	1	0	0	0	0	5	0	.389
Apr 20 Apr 23	ARIZONA WASHINGTON HUSKI	*SS *SS	4 4	0	0	0	0 0	0	0	0	0 0	0	0	0 0	0	0	3 0	2 2	2	0	.378 .396
Apr 24	WASHINGTON HUSKI	*SS	4	ò	0	Ó	ŏ	ŏ	ŏ	1	Ő	ò	ŏ	Ő	ŏ	ŏ	ŏ	2	4	1	.385
Apr 25	WASHINGTON HUSKI	*SS	4	1	1	1	0	0	1	1	0	0	0	0	0	0	1	5	6	0	.381
Apr 27 Apr 28	SAN FRANCISCO SAN FRANCISCO	*ss *of/ss	4	2	2 2	2 2	1	0	0	0	0	0 0	0	0 0	0	0	0 1	2	2 0	0 0	.384 .385
Apr 20 Apr 30	at UCLA Bruins	*SS	5	0	1	0	0	0	0	Ö	1	0	0	0	0	0	2	0	3	0	.303
May 01	at UCLA Bruins	*SS	5	2	2	Ő	Õ	Õ	Ō	Õ	2	Õ	Ő	Ō	Õ	Ő	2	1	5	Ő	.380
May 02	at UCLA Bruins	*0f *of	4	2	3 0	0 0	0 0	0	0	1	2 0	1	0	0 0	0	0	0	2 0	0 0	0	.388
May 04 May 10	ARIZONA BYU COUGARS	*of *ss	4	1	1	0	0	0	0	0	0	0	1	0	0	0	1	1	3	0	.379 .376
May 11	BYU COUGARS	*of	5	Ó	2	1	Õ	Õ	Õ	Ŏ	1	0	Ó	Õ	Ŏ	Ŏ	1	4	1 1	Ō	.377
May 15	at Arizona	*SS	4	0	0	1	0	0	0	0	0	0	0	1	0	0	1	1	1	0	.369
May 16 May 17	at Arizona at Arizona	*SS *Of	5 5	0 0	0	0 0	0 0	0 0	0 0	0	0 0	0 0	0 0	0 0	0	0 0	3 2	0 3	3 0	0	.359 .355
May 21	OREGON STATE	*SS	4	ŏ	1	Ő	0	1	Ŏ	1	1	Ŏ	Ŏ	0	Ŏ	Ŏ	Ō	2	2	Ŏ	.353
May 22	OREGON STATE	*SS	4	1	1	0	0	0	0	1	1	0	0	0	0	0	1	1	4	0	.351
May 23 May 27	OREGON STATE at Stanford Cardinal	*of *of	6 5	0	2 2	0	2 0	0 0	0 0	0	0	0 0	0 0	0 0	0	0	2 2	2	0 0	0 0	.351 .352
May 28	at Stanford Cardinal	*SS	4	0	Ő	0	0	0	0	0	0	0	0	0	0	0	1	3	7	1	.345
May 29	at Stanford Cardinal	*of	5	2	3	2	0	0	2	0	0	0	0	0	0	0	1	4	Ó	Ó	.351
Jun 04	MILWAUKEE	*of	4	1	1	0	0	0	0	0	0	0	0	0 0	0	0	0	0	0	0	.349
Jun 05 Jun 06	HAWAI'I HAWAI'I	*SS *SS	5 5	0	0 2	0 2	0 1	0	0	0	0	0 1	0 0	0	0	0	0 1	2 1	4	0 1	.342 .343
Jun 12	ARKANSAS RAZORBA	*SS	6	ŏ	1	0	Ó	0	Ŏ	ĭ	Ŏ	1	0	0	Ŏ	Ō	0	4	2	Ó	.339
<u>Jun 13</u> Totals	ARKANSAS RAZORBA	*0f	251	1	<u>1</u> 84	<u>2</u> 39	0	0	1	24	25	0 9	0	0	0	0	51	2	125	0 9	<u>.335</u> .335
Totals		60gs	251	54	ŏ4	39	10	3	5	36	35	9	6	6	5	3	51	104	125	9	.333

On base pct. .423 • Slugging pct. .458

#17 Marrero, Deven - 40 games (All games)

Date Feb 19 Feb 20 Feb 26 Feb 27 Feb 28 Mar 05 Mar 06 Mar 07 Mar 12 Mar 16 Mar 20 Mar 27 Apr 02 Apr 02 Apr 05 Apr 06 Apr 11 Apr 17 Apr 18 Apr 20 Apr 23 Apr 24 Apr 20 Apr 23 Apr 24 Apr 30 May 02 May 04 May 10 May 15 May 17 May 21 May 21 May 22	Opponent NORTHERN ILLINOIS NORTHERN ILLINOIS- TOWSON TIGERS TOWSON TIGERS TOWSON TIGERS VS Oregon State VS UC Riverside VS FIU Golden Panther AUBURN TIGERS at Cal State Fullerton HOUSTON COUGARS CAL GOLDEN BEARS at Oregon Ducks SAN DIEGO TORERO SAN DIEGO TORERO SAN DIEGO TORERO at Washington State USC TROJANS USC TROJANS USC TROJANS ARIZONA WASHINGTON HUSKI VASHINGTON HUSKI SAN FRANCISCO at UCLA Bruins at UCLA Bruins ARIZONA BYU COUGARS BYU COUGARS BYU COUGARS at Arizona at Arizona OREGON STATE	Pos ph/ss *ss *ss *ss *ss *ss *ss *ss *ss *ss	AB 1 2 2 4 4 4 3 2 4 5 0 4 2 5 5 4 3 4 6 1 5 3 5 4 4 4 4 5 4 4 5 5 4 3 4 6 1 5 3 5 4 4 4 4 5 5 5 4 3 4 6 1 5 5 5 4 5 5 5 5 5 5 5 5 5 5 5 5 5 5 5	R000121000001002111200221112200011	H00221112102122230302222231032	RBI 0222 1000 000200033 11100100200033 1100100200020002000020	2B 0 0 0 0 0 0 0 0 0 0 0 0 0 0 0 0 0 0 0	3B 0 0 0 0 0 0 0 0 0 0 0 0 0 0 0 0 0 0 0	HR 00 00 00 00 00 00 00 00 00 00 00 00 00	BB 0 2 0 0 0 0 0 0 0 0 0 0 0 0 0	SB 0 0 0 1 1 0 0 0 0 0 0 0 0 0 0 0 0 0 0	CS 0 0 0 0 0 0 0 0 0 0 0 0 0 0 0 0 0 0 0	HBP 0 0 0 0 0 0 0 0 0 0 0 0 0 0 0 0 0 0 0	SAC 0 0 0 0 0 0 0 0 0 0 0 0 0 0 0 0 0 0 0	SF 0 0 0 0 0 0 0 0 0 0 0 0 0 0 0 0 0 0 0	GDP 0 0 0 0 0 0 0 0 0 0 0 0 0 0 0 0 0 0 0	K000211100110110011003300011011100	PO 0 1 0 4 1 3 2 3 1 0 0 0 0 0 2 2 3 1 0 0 0 0 0 0 0 0 0 0 0 0 0 0 0 0 0 0	A 0 2 0 5 6 5 1 4 4 3 4 4 2 0 5 2 4 0 2 1 4 1 0 5 3 0 5 0 0 4 0 0	E 0 0 1 0 1 0 1 0 0 0 0 0 0 0 0 0 0 0 0	Avg .000 .500 .500 .357 .278 .333 .360 .357 .367 .382 .359 .372 .378 .380 .382 .390 .419 .394 .394 .394 .394 .397 .397 .397 .407 .407 .411 .426 .418
May 16 May 17 May 21 May 22 May 23 May 27	at Arizona at Arizona OREGON STATE OREGON STATE OREGON STATE at Stanford Cardinal	*dh *ss *dh *dh *ss *ss	4 4 5 4 4	0 0 1 1 0 0	1 0 3	1 0	0 2 0 0 2	0 0 0 0 0	0 0 0 0 0 0	0 0 0 1 0		0 0 0 0 0 0	0 0 0 0 0 0	0 0 0 0 0 0		1 0 0 0 0 0	1 1 1 0 2 1	0 1 0 2 2	0 4 0 0 0 0	0 1 0 0 0 0	.418 .402 .411 .414 .409 .412
May 29 Jun 04 Jun 05 Jun 06 Jun 12 Jun 13 Totals	at Stanford Cardinal MILWAUKEE HAWAI'I HAWAI'I ARKANSAS RAZORBA ARKANSAS RAZORBA	*ss *ss *dh *dh *dh <u>*ss</u> 35gs	4 5 4 7 5 148	0 0 1 0 1 30	1 2 1 2 2 58	1 2 3 2 3 1 41	0 1 0 0 0 0 11	0 0 0 0 0 3	0 0 1 0 0 6	0 0 0 0 0 0 13	1 0 0 1 0 11	0 0 1 0 0 0	0 0 0 0 0 0	0 0 0 0 0 0 2	0 0 0 0 1 2	0 0 0 0 0 0 2	0 0 2 1 1 24	0 2 0 0 1 35	3 2 0 0 5 86	0 1 0 0 0 0 9	.407 .402 .397 .392 <u>.392</u> .392

On base pct. .439 • Slugging pct. .628

#48 Milner, Daniel - 4 games (All games)

Date	Opponent	Pos	AB	R	Н	RBI	2B	3B	HR	BB	SB	CS	HBP	SAC	SF	GDP	К	PO	А	Е	Avq
Feb 20	NÖRTHERN ILLINOIS-	ph/of	1	1	1	0	0	0	0	0	0	0	0	0	0	0	0	0	0	0	1.00Ŭ
Mar 06	vs UC Riverside	ph/of	1	1	1	1	1	0	0	0	0	0	0	0	0	0	0	0	0	0	1.000
Apr 05	SAN DIEGO TORERO	ph/of	1	0	0	0	0	0	0	0	0	0	0	0	0	0	1	1	0	0	.667
May 04	ARIZONA	1b	0	0	0	0	0	0	0	0	0	0	0	0	0	0	0	0	0	0	.667
Totals		Oqs	3	2	2	1	1	0	0	0	0	0	0	0	0	0	1	1	0	0	.667

On base pct. .667 • Slugging pct. 1.000

#32 Moody, Josh - 7 appearances (All games)

Date	Opponent	GS	IP	Н	R	ER	BB	SO	2B	3B	HR	WP	BK	HBP	IBB	Score	W-L	Sv	ERA	NP
Feb 20	NORTHERN ILLINOIS-		2.0	1	0	0	0	2	0	0	0	0	0	0	0	26-1	0-0	0	0.00	23
Mar 09	GRAND CANYON		2.0	3	2	0	0	2	0	0	0	0	0	0	0	4-2	1-0	0	0.00	30
Mar 19	HOUSTON COUGARS		1.0	0	0	0	0	1	0	0	0	0	0	0	0	10-1	1-0	0	0.00	11
Apr 05	SAN DIEGO TORERO		2.0	1	0	0	1	1	0	0	0	0	0	0	0	15-0	1-0	0	0.00	35
Apr 10	at Washington State		1.0	1	0	0	0	0	1	0	0	0	0	1	0	11-7	1-0	0	0.00	17
Apr 28	SAN FRAŇCISCO		3.0	2	0	0	0	4	1	0	0	1	0	1	0	21-3	2-0	0	0.00	37
<u>May 02</u>	at UCLA Bruins		1.0	1	1	1	1	1	0	0	1	0	0	0	0	12-3	2-0	0	0.75	18
Totals		0	12.0	9	3	1	2	11	2	0	1	1	0	2	0	99-17	2-0	0	0.75	-

#11 Newman, Matt - 44 games (All games)

Date	Opponent	Pos	AB	R	Н	RBI	2B	3B	HR	BB	SB		HBP SAG			K	PO	A	E	Avg
Feb 19	NORTHERN ILLINOIS	*of	4	2	2	3	1	0	1	0	0	0	-) (1	1	0	0	.500
Feb 20 Feb 20	NORTHERN ILLINOIS- NORTHERN ILLINOIS-	*of *of	3 2	2	1	0	2	0 0	0	2	0	0	0 () () 1) () ()	0	3 0	0	0	.429 .556
Feb 20 Feb 26	TOWSON TIGERS	*of	4	1	2	ა 1	0	0	0	0	0	0	-) 1	0	2	0	0	0	.350
Feb 20	TOWSON TIGERS-1	*dh	4	1	1	0	0	0	0	0	0	0) (1	0	0	0	.402
Feb 27	TOWSON TIGERS-2	*of	2	2	2	1	1	0	0	3	1	0	-) (Ó	1	0	Ő	.474
Feb 28	TOWSON TIGERS	*of	3	Ő	1	Ó	1	Ő	Ő	1	Ó	Ő) (1	1	Ő	Ő	.455
Mar 04	vs Cal Poly Mustangs	*of	5	1	1	ŏ	1	Ő	Ő	Ó	ŏ	Ő		$\hat{0}$	-	1	Ó	Ő	Ő	.407
Mar 05	vs Oregon State	*dh	5	Ö	Ö	ŏ	Ö	ŏ	ŏ	ŏ	ŏ	ŏ) (Ö	ŏ	ŏ	ŏ	.344
Mar 06	vs UC Riverside	*of	4	2	3	2	ľ	Ŏ	Ŏ	Ĭ	Ŏ	Ŏ) (Ŏ	Ĭ	Ŏ	Ŏ	.389
Mar 07	vs FIU Golden Panther	*of	3	ō	Õ	ō	Ó	Õ	Õ	1	Ŏ	Õ) (-	1	1	Õ	Ŏ	.359
Mar 09	GRAND CANYON	*of	3	Õ	Õ	Ō	Õ	Ō	Õ	1	Õ	1	0 (Ó) Õ	1	Ó	Õ	Õ	.333
Mar 12	AUBURN TIGERS	*of	3	1	1	1	1	0	0	2	0	1	0 () (0	0	Ó	0	Ó	.333
Mar 13	AUBURN TIGERS	*of	5	2	3	1	1	1	0	0	0	0	0 () (0 0	1	0	0	0	.360
Mar 14	AUBURN TIGERS	*of	4	2	1	2	0	0	1	0	0	0	0 () () ()	1	0	0	0	.352
Mar 16	at Cal State Fullerton	*dh	4	0	1	0	0	0	0	0	0	0	0 () () ()	1	0	0	0	.345
Mar 17	at Cal State Fullerton	*of	5	0	0	0	0	0	0	0	0	0	-) (-	2	3	0	0	.317
Mar 19	HOUSTON COUGARS	*of	4	0	0	0	0	0	0	0	1	0) (0	0	0	0	.299
Mar 20	HOUSTON COUGARS	*dh	5	1	1	0	0	0	0	0	0	0	0 (3	0	0	0	.292
Mar 21	HOUSTON COUGARS	*of	4	1	2	0	0	0	0	0	0	1) (1	4	0	0	.303
Mar 26	CAL GOLDEN BEARS	*of	5	0	3	5	0	0	0	0	0	0	-) (-	0	1	0	0	.321
Mar 27	CAL GOLDEN BEARS	*dh	2	1	0	0	0	0	0	2	0	1	-) (1	0	0	0	.313
Mar 28	CAL GOLDEN BEARS	*of	4	0	0	0	0	0	0	0	0	0) (0	0	0	.299
Apr 01	at Oregon Ducks	*0f	3	0	0	0	0	0	0	0	0	0) (-	1	0	0	0	.289
Apr 02	at Oregon Ducks	*dh	4	0		0		0	0	2	0	0	-) (-	2	0	0	0	.287
Apr 03	at Oregon Ducks SAN DIEGO TORERO	*of *of	3 2	1	0	0	0	0	0	2	0	0	-) () (-	0	3 0	0	0	.278 .273
Apr 06 Apr 09	at Washington State	*of	2	0	0	0	0	0	0	0	0	0) (2	2	0	0	.273
Apr 16	USC TROJANS	*of	4	2	0	0	0	0	0	1	0	0	-) (2	0	0	0	.202
Apr 10 Apr 17	USC TROJANS	*of	1	0	1	1	0	0	0	0	0	0	-) (-	1	2	1	Ő	.255
Apr 20	ARIZONA	*of	2	1	1	0	1	0	0	Ő	0	0) (1	1	Ó	0	.257
Apr 23	WASHINGTON HUSKI	*of	4	1	2	1	1	Ő	Ő	1	ŏ	Ő	-	$\dot{)}$	-	Ó	2	1	Ő	.265
Apr 24	WASHINGTON HUSKI	*of	3	Ö	1	Ó	Ö	Ő	ŏ	1	ŏ	ŏ	-) (-	1	2	Ö	ŏ	.267
Apr 25	WASHINGTON HUSKI	*of	4	Ŏ	1	Ĭ	1 1	Ŏ	Ŏ	Ö	ŏ	Ŏ) (-	Ó	2	Ĭ	Ŏ	.266
Apr 27	SAN FRANCISCO	*of	4	2	1	1	Ó	Õ	Õ	1	Ŏ	Õ) (Õ	1	Ó	Ŏ	.266
Apr 30	at UCLA Bruins	*of	3	Ō	Ó	Ó	Õ	Ō	Õ	1	Õ	Ō	0 (Ó) Õ	1	2	Õ	Õ	.260
May 01	at UCLA Bruins	*of	3	0	0	1	0	0	0	0	0	0	0 () 1	0	2	0	0	Ó	.254
May 02	at UCLA Bruins	ph/of	1	0	1	0	0	0	0	0	0	0	0 () () ()	0	0	0	0	.259
May 04	ARIZONA	of	0	0	0	0	0	0	0	0	0	0	0 () () ()	0	0	0	0	.259
May 10	BYU COUGARS	*of	3	1	2	2	0	0	0	0	2	0) 1	0	1	0	0	0	.268
May 15	at Arizona	*of	4	2	1	1	1	0	0	1	0	0) () ()	2	3	0	0	.268
May 16	at Arizona	*of	2	1	0	0	0	0	0	1	0	0) (-	0	3	0	0	.264
May 28	at Stanford Cardinal	*of	4	0	1	0	0	0	0	0	0	0	0 () ()	0	2	0	0	.264
<u>Jun 05</u>	HAWAI'I	*0f	152	0	0	0	0	0	0	0	0	0	0 ($\frac{1}{2}$	0	2	0	0	0	. <u>255</u> .255
Totals		42gs	153	32	39	27	15	I	2	25	4	4	0 (<u>ک</u> ر	2	39	41	4	U	.255

On base pct. .352 • Slugging pct. .405

#26 Patterson, Jimmy - 10 games (All games)

Date	Opponent	Pos	AB	R	Н	RBI	2B	3B	HR	BB	SB	CS	HBP	SAC	SF	GDP	Κ	PO	Α	Е	Avg
Feb 19	NÖRTHERN ILLINOIS	ph	1	0	0	0	0	0	0	0	0	0	0	0	0	0	0	0	0	0	.00Ŏ
Feb 20	NORTHERN ILLINOIS-	ph/of	2	1	1	1	1	0	0	0	0	0	1	0	0	0	1	0	0	0	.333
Feb 26	TOWSON TIGERS	ph	1	0	0	0	0	0	0	0	0	0	0	0	0	0	1	0	0	0	.250
Mar 09	GRAND CANYON	*ḋh	3	2	0	0	0	0	0	0	1	0	0	0	0	0	0	0	0	0	.143
Apr 05	SAN DIEGO TORERO	ph/dh	2	1	2	1	1	0	0	0	0	0	0	0	0	0	0	0	0	0	.333
Apr 06	SAN DIEGO TORERO	*p/dh	4	1	1	2	0	0	1	0	0	0	0	0	0	0	2	0	1	0	.308
Apr 10	at Washington State	ph	1	0	0	0	0	0	0	0	0	0	0	0	0	1	0	0	0	0	.286
Apr 20	ARIZONA	ph	0	0	0	0	0	0	0	0	0	0	1	0	0	0	0	0	0	0	.286
Apr 28	SAN FRANCISCO	ph/of	1	1	1	0	1	0	0	1	0	0	0	0	0	0	0	0	0	0	.333
May 04	ARIZONA	ph/of	0	0	0	0	0	0	0	1	0	0	0	0	0	0	0	0	0	0	.333
Totals		2ġs	15	6	5	4	3	0	1	2	1	0	2	0	0	1	4	0	1	0	.333

On base pct. .474 • Slugging pct. .733

#26 Patterson, Jimmy - 15 appearances (All games)

Date	Opponent	GŞ	IP	H	R	EŖ	BB	SO	2B	3B	HR	WP	BK	HBP	IBB	Score	W-L	Sv	ERA	NP
Feb 27	TÖWSON TIGERS-2	[°]	3.0	/	5	5	3	4	0	0	1	0	0	0	0	11-6	0-0	0	15.00	81
Mar 06	vs UC Riverside	*	6.0	6	2	2	1	3	1	0	1	0	0	0	0	16-2	1-0	0	7.00	75
Mar 13	AUBURN TIGERS		0.2	2	0	0	0	1	0	0	0	0	0	0	0	16-7	1-0	0	6.52	10
Mar 14	AUBURN TIGERS		2.0	0	0	0	0	2	0	0	0	0	0	0	0	8-3	1-0	0	5.40	24
Mar 17	at Cal State Fullerton	*	6.1	5	3	2	2	2	1	0	0	1	0	1	0	8-6	1-0	0	4.50	104
Apr 06	SAN DIEGO TORERO	*	1.2	6	5	5	3	1	2	0	0	0	0	0	0	11-6	1-0	0	6.41	50
Apr 11	at Washington State		0.1	0	0	0	0	0	0	0	0	0	0	1	0	5-9	1-0	0	6.30	11
Apr 17	USC TROJANS		0.1	0	0	0	0	0	0	0	0	0	0	0	0	5-3	1-0	0	6.20	2
Apr 18	USC TROJANS		1.0	2	0	0	1	1	1	0	0	0	0	0	0	14-6	1-0	0	5.91	15
Apr 27	SAN FRANCISCO	*	4.0	5	3	1	1	6	3	0	0	0	0	0	0	11-5	1-0	0	5.33	82
May 02	at UCLA Bruins		1.0	0	0	0	0	1	0	0	0	0	0	0	0	12-3	1-0	0	5.13	13
May 16	at Arizona		2.1	4	2	2	2	3	1	0	0	1	0	0	1	4-12	1-0	0	5.34	49
May 28	at Stanford Cardinal		1.0	1	0	0	1	1	0	0	0	1	0	0	0	2-5	1-0	0	5.16	16
Jun 05	HAWAI'I		1.0	2	0	0	0	2	0	0	0	0	0	0	0	12-1	1-0	0	4.99	15
Jun 13	ARKANSAS RAZORBA		0.2	0	0	0	0	0	0	0	0	0	0	0	0	7-5	1-0	0	4.88	3
Totals		5	31.1	40	20	17	14	27	9	0	2	3	0	2	1	142-79	1-0	0	4.88	-

#20 Rodgers, Brady - 21 appearances (All games)

Date Feb 20	Opponent NORTHERN ILLINOIS-	GS	IР 4.0	H 2	R 1	ER 1	BB	50 5	2B	3B	HR	WP	BK	HBP	IBB	Score 10-5	W-L 0-0	Sv 1	ERA 2.25	NP 61
Feb 20	TOWSON TIGERS-2		5.0	5	1	Ó	0	7	1	0	0	Ő	0	0	0	11-6	1-0	1	1.00	70
Mar 05	vs Oregon State		2.1	1	1	1	2	2	Ò	Õ	Ŏ	Õ	Õ	1	Ŏ	6-4	1-0	1	1.59	42
Mar 09	GRANĎ CANYON	*	5.0	2	0	0	1	6	1	0	0	0	0	0	0	4-2	1-0	1	1.10	54
Mar 16	at Cal State Fullerton	*	4.0	7	4	4	0	0	4	0	1	0	1	0	0	6-5	1-0	1	2.66	51
Mar 21	HOUSTON COUGARS		1.2	0	0	0	0	0	0	0	0	0	0	1	0	6-5	1-0	1	2.45	23
Mar 26	CAL GOLDEN BEARS		1.0	0	0	0	0	2	0	0	0	0	0	0	0	12-5	1-0	1	2.35	14
Apr 02	at Oregon Ducks	*	0.2	2	I	0	0	0	0	0	0	0	0	0	0	5-6	1-1	1	2.28	14
Apr 05 Apr 11	SAN DIEGO TORERO at Washington State		7.0	4	1	0	3	0	0	0	0	0	0	1	0	15-0 5-9	2-1 2-1	1	1.76 1.67	97 18
Apr 17	USC TROJANS		0.1	0	0	0	0	1	0	0	0	0	0	0	0	5-3	2-1	1	1.65	10
Apr 20	ARIZONA	*	6.2	7	3	3	1	6	2	0	Ő	1	0	1	0	2-4	2-2	1	2.06	96
Apr 25	WASHINGTON HUSKI		2.2	1	ŏ	ŏ	ò	1	ō	ŏ	ŏ	ò	ŏ	Ö	ŏ	10-4	2-2	1	1.93	21
Apr 28	SAN FRANCISCO		3.0	Ó	Ŏ	Ő	Ŏ	5	Ŏ	Ŏ	Ŏ	Ŏ	Õ	Ŏ	Õ	21-3	2-2	2	1.80	39
May 01	at UCLA Bruins		3.1	3	0	0	0	4	0	0	0	0	0	0	0	6-1	2-2	3	1.68	35
May 04	ARIZONA	*	8.0	2	0	0	0	7	0	0	0	1	0	0	0	13-1	3-2	3	1.44	89
May 10	BYUCOUGARS		3.0	1	0	0	0	5	0	0	0	0	0	0	0	14-0	3-2	3	1.37	40
May 16	at Arizona		2.0	4	4	2	1	1	2	0	1	0	0	1	0	4-12	3-2	3	1.61	48
May 23	OREGON STATE		4.1	4	4	4		3	2	0	0	0	0	0	0	8-9	3-3	3	2.06	81
May 29 Jun 12	at Stanford Cardinal ARKANSAS RAZORBA		3.1 2.0	1	1	1	0	4	0	0	1	0	0	0	0	8-6	4-3 4-3	3	1.96 2.03	42
Totals	ARRANJAJ KALUKDA	5	71.0	49	22	16	11	66	12	0	3	2	1	5	0	<u>/-6</u> 178-96	4-3	3	2.03	-

#23 Ruettiger, Johnny - 53 games (All games)

Date Feb 19	Opponent NORTHERN ILLINOIS	Pos *Of	AB 4	R 0	н 0	rbi 1	2B 0	3B 0	HR 0	ВВ 0	SB 0	0	0	SAC 0	SF 0	0	к 0	РО 1	A 0	Е 0	Avg .000
Feb 20 Feb 20	NORTHERN ILLINOIS- NORTHERN ILLINOIS-	*of *dh	2	1	1	0 2	0 0	0	0	2	0 0	0	1 0	0 0	0 0	0 0	1	3 0	0 0	0 0	.167 .375
Feb 20 Feb 26	TOWSON TIGERS	*of	2	1	1	1	0	Ö	0	0	0	0	0	1	1	0	0	1	0	0	.400
Feb 27	TOWSON TIGERS-1	*of	2	1	Ö	Ö	ŏ	ŏ	Ŏ	1	2	ŏ	1 1	Ö	Ö	ŏ	ŏ	2	Ŏ	ŏ	.333
Feb 28	TOWSON TIGERS	*of	4	0	2	2	0	0	0	0	0	0	0	0	0	0	1	0	0	0	.375
Mar 04	vs Cal Poly Mustangs	*0f	3	2	1	0	0	0	0	1	0	0	0	0	0	0	0	2	0	0	.368
Mar 05 Mar 06	vs Oregon State	*of of	5	0	2 0	1	0 0	0 0	0	0	0	0	0 0	0 0	0 1	0 0	0	1 0	0 0	0 0	.375 .375
Mar 07	vs FIU Golden Panther	*dh	3	0	0	0	0	0	0	0	0	0	0	0	0	0	1	0	0	0	.375
Mar 09	GRAND CANYON	*of	3	ŏ	ŏ	ŏ	ŏ	ŏ	ŏ	1	ŏ	ŏ	ŏ	ŏ	ŏ	ŏ	Ó	1	ŏ	ŏ	.300
Mar 12	AUBURN TIGERS	*of	4	Ō	1	Ō	Õ	Õ	Õ	Ó	Õ	Õ	Ō	Õ	Õ	Õ	1	4	0	Õ	.294
Mar 13	AUBURN TIGERS	*of	4	4	3	1	1	0	0	1	0	0	0	0	0	0	0	0	0	0	.342
Mar 14	AUBURN TIGERS	*of	4	0	1	1	0	0	0	0	0	0	0	0	0	0	2	2	0	0	.333
Mar 19 Mar 20	HOUSTON COUGARS	*of *of	ა ნ	0	2 3	0	1	0	0	0	0	1	0	0	0	0	1	2 2	0 0	0 0	.356 .380
Mar 20	HOUSTON COUGARS	*of	3	0	0	0	0	0	0	0	0	0	0	1	0	0	0	2	0	0	.358
Mar 26	CAL GOLDEN BEARS	*of/of	4	Ĭ	Ĭ	Ŏ	ŏ	ŏ	ŏ	Ĭ	ŏ	Ŏ	Ŏ	Ó	ŏ	ŏ	Ĭ	Ō	ŏ	ŏ	.351
Mar 27	CAL GOLDEN BEARS	*of	4	1	2	1	0	0	0	0	0	0	0	0	0	0	0	1	0	0	.361
Apr 01	at Oregon Ducks	*of	3	0	0	0	0	0	0	0	0	0	0	0	0	0	3	1	0	0	.344
Apr 02	at Oregon Ducks	*of	2	1		0	0	0	0		0	0	0	0	0	0	0	0	0	0	.348 .329
Apr 03 Apr 05	at Oregon Ducks SAN DIEGO TORERO	*of *of/of	4	0	0	0	0 0	0 0	0	0	0 0	0	0	0 0	0	0 0	0 0	4 2	0	0 0	.329
Apr 03 Apr 09	at Washington State	*of	3	0	2	Ó	0	0	0	1	Ő	0	0	0	Ő	1	0	0	Ő	0	.355
Apr 10	at Washington State	*of	5	1	1	1	Õ	Õ	Ŏ	Ò	1	Õ	Ō	Õ	Ŏ	Ò	Ō	Õ	0	Õ	.346
Apr 16	USC TROJANS	*of	4	0	2	1	0	0	0	0	1	1	0	0	0	0	0	1	0	0	.353
Apr 17	USC TROJANS	*of	3	0	1	1	0	0	0	1	0	0	0	0	0	0	0	1	0	0	.352
Apr 18 Apr 20	USC TROJANS ARIZONA	*of *of	5	2	3	2 0	0 0	1 0	0	0	0 0	0	0 0	0 0	0	0 0	0 0	3 2	0 0	0 0	.366 .365
Apr 20 Apr 23	WASHINGTON HUSKI	*of	4	0	1	0	0	0	0	Ó	0	0	0	0	0	0	3	5	0	0	.360
Apr 24	WASHINGTON HUSKI	*of	3	ŏ	1	ŏ	ŏ	Ŏ	ŏ	ĭ	ŏ	ŏ	Ŏ	ŏ	Ŏ	ŏ	ŏ	2	ŏ	ŏ	.359
Apr 25	WASHINGTON HUSKI	*of	4	0	2	0	0	0	0	0	0	0	0	0	0	0	0	0	0	0	.364
Apr 28	SAN FRANCISCO	*of/of	5	2	2	2	1	0	1	1	1	0	0	0	0	0	0	1	0	0	.366
Apr 30 May 01	at UCLA Bruins at UCLA Bruins	*of *of	2	0	2	2 0	0 0	0	0	2 0	0 0	0	0	0 0	0 0	0 0	1 0	2	0 0	0 0	.368 .373
May 02	at UCLA Bruins	*of	4	2	2	1	1	0	0	0	1	0	0	0	0	0	1	2	0	0	.375
May 04	ARIZONA	*dh	2	2	ŏ	Ó	Ö	ŏ	ŏ	ž	ò	ŏ	ŏ	ŏ	ŏ	ŏ	Ö	ŏ	Ŏ	ŏ	.379
May 10	BYU COUGARS	*of	4	2	2	5	0	0	2	1	0	0	0	0	0	1	0	0	0	0	.383
May 11	BYUCOUGARS	*dh	3	1	2	0	0	0	0	1	1	0	0	0	0	0	0	0	0	0	.389
May 15	at Arizona	*of *of	4	1	1	0	0 0	0 0	0	1	0	0	0 0	0	0	0 0	1 0	1 2	0 0	0	.385 .384
May 16 May 17	at Arizona at Arizona	*of	3	2	1	0	0	0	0	0	0	0	1	0	0	0	0	1	0	0	.383
May 21	OREGON STATE	*of	4	Ō	1	1	Ő	1	ŏ	Ő	ŏ	Ő	0	1	Ő	Ő	ŏ	Ö	ŏ	ŏ	.303
May 22	OREGON STATE	*of	4	1	1	Ó	Õ	1	Õ	Õ	Õ	Õ	Ō	Ó	Õ	Õ	1	1	Ō	Õ	.376
May 23	OREGON STATE	*of	3	2	1	1	0	0	1	1	0	0	1	0	0	0	0	2	0	0	.375
May 27	at Stanford Cardinal	*of	5	0	2	1	0	0	0	0	0	0	0	0	0	0	1	2	0	0	.376
May 28 May 29	at Stanford Cardinal at Stanford Cardinal	*of *of	4	0	0	0	0 0	0 0	0	0	0	0	0	0 0	0	0	0 0	0	0 0	0 0	.366 .364
Jun 04	MILWAUKEE	*of	1	1	Ó	0	0	0	0	1	1	0	2	0	0	0	Ő	1	0	Ő	.361
Jun 05	HAWAI'I	*of	5	1	2	3	1 1	ĭ	Ő	Ó	Ó	Ŏ	Ō	Ŏ	Ő	ŏ	ŏ	Ó	Ő	Ŏ	.363
Jun 06	HAWAI'I	*of	3	2	1	0	0	0	0	1	0	0	0	0	0	0	0	0	0	0	.362
Jun 12	ARKANSAS RAZORBA	*of	3	1	0	0	0	0	0	4	1	0	0	0	0	0	1	1	0	0	.356
<u>Jun 13</u> Totals	ARKANSAS RAZORBA	<u>*of</u> 52gs	<u> </u>	<u>0</u> 47	64	<u>0</u> 35	7	0	0	<u>0</u> 30	0	0	0	<u> </u> 5	$\frac{0}{2}$	0	23	<u>0</u> 64	0	0	. <u>352</u> .352
10(015		Jzys	102	47	04	55	1	1	4	50	10	2	,	J	2	2	20	04	0	0	.552

On base pct. .457 • Slugging pct. .533

#3 Swagerty, Jordan - 15 games (All games)

Date Feb 20	Opponent NORTHERN ILLINOIS-	Pos ph/dh	AB	R	H	RBI	2B	3B	HR	BB	SB	CS	HBP	SAC	SF	GDP	K 2	PO 0	A	E	Avg .000
Feb 28	TOWSON TIGERS	*c/p	4	1	1	1	1	0	Ő	0	Ő	Ő	0	0	Ő	0	1	10	1	Ő	.167
Mar 07	vs FIU Golden Panther	*C	3	2	3	Ò	2	ŏ	ŏ	ŏ	ŏ	ŏ	ŏ	ŏ	ŏ	ŏ	Ö	7	1	ŏ	.444
Mar 21	HOUSTON COUGARS	*c/p	3	1	1	0	0	0	0	0	0	0	0	0	0	0	1	5	1	0	.417
Mar 28	CAL GOLDEN BEARS	*c/p	4	0	1	0	0	0	0	0	0	0	0	0	0	0	1	13	0	0	.375
Apr 03	at Oregon Ducks	*C	4	1	2	1	0	0	0	0	1	0	0	0	0	0	1	4	1	0	.400
Apr 05	SAN DIEGO TORERO	°C	6	1	3	2	1	0	0	0	0	0	0	0	0	0	2	7	0	0	.423
Apr 10	at Washington State	*C	4	1	0	0	0	0	0	1	0	0	0	0	0	0	1	3	0	0	.367
Apr 11	at Washington State	ph/c	1	0	0	0	0	0	0	0	0	0	0	0	0	0	1	0	0	0	.355
Apr 17	USC TROJANS	*c/p	4	1	1	0	1	0	0	0	0	0	0	0	0	0	1	8	1	0	.343
Apr 20	ARIZONA	ph	1	0	0	0	0	0	0	0	0	0	0	0	0	0	1	0	0	0	.333
Apr 25	WASHINGTON HUSKI	*C	4	0	0	0	0	0	0	0	0	1	0	0	0	1	1	4	0	1	.300
Apr 28	SAN FRANCISCO	*C	5	2	2	0	1	0	0	0	0	0	0	0	0	0	0	14	0	0	.311
May 02	at UCLA Bruins	*C	4	2	2	1	0	0	0	1	0	0	0	0	0	0	1	6	1	0	.327
<u>May 23</u>	OREGON STATE	*C	5	1	3	2	0	0	0	0	0	0	0	0	0	1		10	0	0	.352
Totals		12gs	54	13	19	/	6	0	0	2	1	1	0	0	0	2	15	91	6	1	.352

On base pct. .375 • Slugging pct. .463

#3 Swagerty, Jordan - 33 appearances (All games)

Date Opponent GS IP H R R BB SO 28 38 HR WP BK HBP IBB Sore WL Sv ERA NP Feb 26 TOWSON TIGERS 1.0 <						•				• •			•								
Feb 26 TOWSON TIGERS 1.0 0			GS		н 1								WP 1				Score 8-0				
Feb 27 TOWSON TIGERS-2 10 0					0	0	0	0	0	Ó	0	0	0	Ő	0	0	15-1	0-0	Ő	0.00	
Feb 28 TOWSON TIGERS 1.0 1 0 0 1 0	Feb 27	TOWSON TIGERS-2			Ő		0	Ő	1	Ó	0	Ő	Ó	Ő	0	0		0-0	Ő	0.00	7
Mar 04 vs Cal Poly Mustangs 1.0 2 1 1 0 0 0 1 1 0 0 0 1 1 0 0 0 1 1 0 0 0 1 1 0					1	Õ	Ō	1	Ó	Õ	Ō	Õ	Õ	Õ	Õ	Õ	5-4	0-0	1		22
Mar 05 vs Oregon State 1.0 1.0 0 </td <td>Mar 04</td> <td></td> <td></td> <td></td> <td>2</td> <td>1</td> <td>1</td> <td>Ó</td> <td>Õ</td> <td></td> <td></td> <td>1</td> <td>1</td> <td>Ō</td> <td></td> <td>Õ</td> <td>12-9</td> <td>0-0</td> <td>1</td> <td></td> <td></td>	Mar 04				2	1	1	Ó	Õ			1	1	Ō		Õ	12-9	0-0	1		
Mar 09 GRAND CANYON 10 0		vs Oregon State			1	Ó	Ó	2	1 1	Ŏ	Õ	Ó	Ó	Õ	Õ	Õ			2		24
Mar 12 AUBURN TIGERS 1.0 0					Ò			ō	3	Ŏ		-		Õ		Õ	4-2		3		12
Mar 14 AUBURN TIGERS 1.0 1 0					Ŏ		Õ	Ő	3	Ŏ	Õ	Ŏ	Ŏ	Õ	Õ	Õ			4		
Mar 16 at Cal State Fullerton 1.0 0 0 1 0 <t< td=""><td>Mar 14</td><td></td><td></td><td></td><td>Ĭ</td><td>Õ</td><td>-</td><td>1</td><td>1</td><td>Ŏ</td><td>Õ</td><td>Ŏ</td><td>Ŏ</td><td>Õ</td><td>Õ</td><td>Õ</td><td>8-3</td><td></td><td>4</td><td></td><td>25</td></t<>	Mar 14				Ĭ	Õ	-	1	1	Ŏ	Õ	Ŏ	Ŏ	Õ	Õ	Õ	8-3		4		25
Mar 17 at Cal State Fullerton 1.0 0 1 0 <t< td=""><td></td><td></td><td></td><td></td><td>Ó</td><td>Õ</td><td>Õ</td><td>1</td><td>Ó</td><td>Ŏ</td><td>Õ</td><td>Ŏ</td><td>Ŏ</td><td>Õ</td><td>Õ</td><td>Õ</td><td>6-5</td><td></td><td>5</td><td></td><td>14</td></t<>					Ó	Õ	Õ	1	Ó	Ŏ	Õ	Ŏ	Ŏ	Õ	Õ	Õ	6-5		5		14
Mar 20 HOUSTON COUGARS 1.0 1 0 0 3 0 <td></td> <td>at Cal State Fullerton</td> <td></td> <td></td> <td>ŏ</td> <td>1</td> <td></td> <td>1</td> <td>1</td> <td>Ŏ</td> <td>Õ</td> <td>Ŏ</td> <td>Ŏ</td> <td>Õ</td> <td>-</td> <td>Õ</td> <td></td> <td></td> <td>ĕ</td> <td></td> <td>19</td>		at Cal State Fullerton			ŏ	1		1	1	Ŏ	Õ	Ŏ	Ŏ	Õ	-	Õ			ĕ		19
Mar 21 HOUSTON COUGARS 0.1 0 <td></td> <td></td> <td></td> <td></td> <td>Ĭ</td> <td>Ó</td> <td>-</td> <td>Ó</td> <td>3</td> <td>Ŏ</td> <td>Õ</td> <td>Ŏ</td> <td>Ŏ</td> <td>Õ</td> <td>-</td> <td>Õ</td> <td></td> <td></td> <td>-</td> <td></td> <td></td>					Ĭ	Ó	-	Ó	3	Ŏ	Õ	Ŏ	Ŏ	Õ	-	Õ			-		
Mar 27 CAL GOLDEN BEARS 1.0 1 0 0 0 2 1 0 <td></td> <td></td> <td></td> <td></td> <td>Ó</td> <td></td> <td></td> <td>Õ</td> <td>Õ</td> <td>Ō</td> <td></td> <td></td> <td></td> <td></td> <td></td> <td>Õ</td> <td>6-5</td> <td>0-0</td> <td>7</td> <td></td> <td></td>					Ó			Õ	Õ	Ō						Õ	6-5	0-0	7		
Mar 28 CAL GOLDEN BEARS 1.0 1 1 0 0 1 1 0 0 0 0 0 3.2 1.0 7 0.63 15 Apr 01 at Oregon Ducks 3.0 3 1 1 1 0 0 0 0 0 1 0 1.0 1.0 1.0 1.0 1.0 1.0 1.0 1.0 1.0 1.0 1.0 1.0 1.0 1.0 1.0 0.0 0 0 0 1.0 1.0 1.0 1.0 1.0 1.0 1.0 1.0 0					1	Õ	Ō	Õ	2	1	Ō	Õ	Õ	Ō	Õ	Õ	6-1	0-0	7	0.68	15
Apr 01 at Oregon Ducks 1.0 0 0 0 1 0 0 0 1 0 1.0 1.0 1.0 8 0.59 14 Apr 02 at Oregon Ducks 3.0 3 1 1 1 4 0 0 0 0 0 5.6 1.0 8 0.98 61 Apr 06 SAN DIEGO TORERO 1.0 3 0 0 1 0	Mar 28	CAL GOLDEN BEARS			1	1		Ō	1	1						Õ	3-2	1-0	7		15
Apr 02 at Oregon Ducks 3.0 3 1 1 1 4 0 0 0 0 0 5.6 1.0 8 0.98 61 Apr 06 SAN DIEGO TORERO 1.0 3 0 0 1 0 0 0 0 0 0 11.6 1-0 8 0.93 12 Apr 09 at Washington State 0.0 1 0 <td>Apr 01</td> <td></td> <td></td> <td>1.0</td> <td>Ó</td> <td>Ó</td> <td>Ō</td> <td>Õ</td> <td>1</td> <td>Ó</td> <td>Ō</td> <td>Õ</td> <td>Ō</td> <td>Ō</td> <td>1</td> <td>Õ</td> <td>1-0</td> <td>1-0</td> <td>8</td> <td>0.59</td> <td>14</td>	Apr 01			1.0	Ó	Ó	Ō	Õ	1	Ó	Ō	Õ	Ō	Ō	1	Õ	1-0	1-0	8	0.59	14
Apr 06 SAN DIEGO TORERO 1.0 3 0 0 1 0 0 0 0 0 11-6 1-0 8 0.93 12 Apr 09 at Washington State 0.0 1 0<	Apr 02				3	1	1	1	4	Ó	0	0	0	0	0	0	5-6	1-0	8		
Apr 09 at Washington State 0.0 1 0	Apr 06				3	0	0	0	1	0	0	0	0	0	0	0	11-6	1-0	8		
Apr 16 USC TROJANS 0.1 0 0 0 1 0	Apr 09				1	0	0	0	0	Ó	0	0	0	0	0	0	5-6	1-0	8	0.93	1
Apr 17 USC TROJANS 0.1 0	Apr 16			0.1	0	0	0	0	1	0	0	0	0	0	0	0	5-4	1-0	9	0.92	4
Apr 18 USC TROJANS 1.0 1 1 1 2 0 0 1 0 0 0 14-6 1-0 10 1.29 22 Apr 24 WASHINGTON HUSKI 1.0 4 3 3 1 0 0 0 0 0 1 0 4-9 1-0 10 2.45 28 Apr 27 SAN FRANCISCO 1.0 1 1 0 0 0 0 0 0 0 0 0 10 2.45 28 Apr 27 SAN FRANCISCO 1.0 1 1 0 0 0 0 0 0 0 10 2.45 28 May 04 ARIZONA 1.0 1 1 0 0 3 0 0 0 0 0 0 0 1.25 1.5 1.0 10 2.25 15 May 10 BYU COUGARS 1.0 0 0 0 2 0 0 0 0 0 2.16 14	Apr 17	USC TROJANS		0.1	0	0	0	0	0	0	0	0	0	0	0	0	5-3	1-0	10	0.90	2
Apr 24 WASHINGTON HUSKI 1.0 4 3 3 1 0 0 0 0 1 0 4-9 1-0 10 2.45 28 Apr 27 SAN FRANCISCO 1.0 2 0 0 1 1 0 0 0 0 0 11-5 1-0 10 2.45 28 May 04 ARIZONA 1.0 1 1 0 0 0 0 0 0 11-5 1-0 10 2.35 13 May 10 BYU COUGARS 1.0 0 0 0 0 0 0 0 0 0 0 0 0 14-0 1-0 10 2.25 15 May 10 BYU COUGARS 1.0 0 0 0 2 0 0 0 0 0 2.25 15 May 11 BYU COUGARS 1.0 0 0 0 0 0 0 0 0 0 0 0 0 0 0 0 0 <td>Apr 18</td> <td>USC TROJANS</td> <td></td> <td>1.0</td> <td>1</td> <td>1</td> <td>1</td> <td>1</td> <td>2</td> <td>0</td> <td>0</td> <td>1</td> <td>0</td> <td>0</td> <td>0</td> <td>0</td> <td>14-6</td> <td>1-0</td> <td>10</td> <td>1.29</td> <td>22</td>	Apr 18	USC TROJANS		1.0	1	1	1	1	2	0	0	1	0	0	0	0	14-6	1-0	10	1.29	22
Apr 27 SAN FRANCISCO 1.0 2 0 0 1 1 0 0 0 0 11-5 1-0 10 2.35 13 May 04 ARIZONA 1.0 1 1 0 0 0 0 0 0 0 0 13-1 1-0 10 2.25 15 May 10 BYU COUGARS 1.0 0 0 0 0 0 0 0 0 0 14-0 1-0 10 2.25 15 May 10 BYU COUGARS 1.0 0	Apr 24	WASHINGTON HUSKI		1.0	4	3	3	1	0	0	0	0	0	0	1	0	4-9	1-0	10	2.45	28
May 04 ARIZONA 1.0 1 1 0 0 3 0 0 0 0 0 1.1 1.0 10 2.25 15 May 10 BYU COUGARS 1.0 0 0 0 0 0 0 0 0 0 0 0 1.0 1.0 1.0 1.0 1.0 1.0 0	Apr 27	SAN FRANCISCO		1.0	2	0	0	0	1	1	0	0	0	0	0	0	11-5	1-0	10	2.35	13
May 10 BYU COUGARS 1.0 0 0 0 2 0 0 0 0 0 1.0 0.0	May 04			1.0	1	1	0	0	3	0	0	0	0	0	0	0	13-1	1-0	10	2.25	15
May 11 BYU COUGARS 1.0 0 0 0 2 0	May 10	BYU COUGARS		1.0	0	0	0	0	2	0	0	0	0	0	0	0	14-0	1-0	10	2.16	14
Maý 17 at Arizona 1.0 1 1 0 0 0 0 1 0 4.2 1.0 1 2.33 15 May 22 OREGON STATE 1.0 1 0 0 1 0 <td< td=""><td>May 11</td><td>BYU COUGARS</td><td></td><td>1.0</td><td>0</td><td>0</td><td>0</td><td>0</td><td>2</td><td>0</td><td>0</td><td>0</td><td>0</td><td>0</td><td>0</td><td>0</td><td>7-2</td><td>1-0</td><td>10</td><td>2.08</td><td></td></td<>	May 11	BYU COUGARS		1.0	0	0	0	0	2	0	0	0	0	0	0	0	7-2	1-0	10	2.08	
May 22 OREGON STATE 1.0 1 0 0 1 0	May 17	at Arizona		1.0	1	1	1	0	0	0	0	0	1	0	1	0	4-2	1-0	11		15
May 27 at Stanford Cardinal 0.2 1 0	May 22	OREGON STATE		1.0	1	0	0	1	0	0	0	0	0	0	0	0	6-5	1-0	12	2.25	19
Jun 06 HAWAI'I 1.0 0	May 27				1	0	0	0	0	0	0	0	0	0	0	0		1-0	13	2.20	
Jun 13 ARKANSAS RAZORBA 4.1 3 1 1 0 7 0 0 1 0 0 0 7-5 2-0 14 2.06 54	May 29	at Stanford Cardinal		1.0	2	0	0	0	3	0	0	0	0	0	0	0		1-0	14		22
Jun 13 ARKANSAS RAZORBA 4.1 3 1 1 0 7 0 1 0 0 0 7.5 2-0 14 2.06 54 Totals 0 35.0 32 11 8 10 46 3 0 3 0 3 0 245-128 2-0 14 2.06 -	Jun 06	HAWAI'I		1.0	0	0	0	0	0	0	0	0	0	0	0	0					7
Totals 0 35.0 32 11 8 10 46 3 0 3 3 0 3 0 245-128 2-0 14 2.06 -	<u>Jun 13</u>	ARKANSAS RAZORBA			3	1	1	0	7	0	0	1	0	0		0				2.06	54
	Totals		0	35.0	32	11	8	10	46	3	0	3	3	0	3	02	245-128	2-0	14	2.06	-

#29 Torrez, Raoul - 51 games (All games)

Date Feb 19 Feb 20 Feb 26 Feb 27 Feb 28 Mar 04 Mar 05 Mar 06 Mar 09 Mar 12 Mar 13 Mar 14 Mar 17 Mar 19 Mar 21 Mar 21 Mar 20 Mar 28 Apr 01 Apr 02 Apr 03 Apr 05 Apr 09 Apr 10 Apr 16 Apr 17	Opponent NORTHERN ILLINOIS NORTHERN ILLINOIS- TOWSON TIGERS TOWSON TIGERS TOWSON TIGERS vs Cal Poly Mustangs vs Oregon State vs UC Riverside GRAND CANYON AUBURN TIGERS AUBURN TIGERS AUBURN TIGERS AUBURN TIGERS at Cal State Fullerton HOUSTON COUGARS CAL GOLDEN BEARS CAL GOLDEN BEARS CAL GOLDEN BEARS at Oregon Ducks at Washington State at Washington State at Washington State at Washington State at Washington State at Washington State at Washington State	Pos *3b *3b *3b *3b *3b *3b *3b *3b *3b *3b	AB 4 5 3 3 5 3 3 5 3 3 3 4 4 2 2 4 4 3 1 4 5 4 4 3	R103113000011112001100110000	H1113211100011122111100001111111111122	RBI 0 1 4 2 0 4 0 1 1 2 0 1 1 2 0 1 1 1 2 0 0 0 0 0 0 0	2B 0 1 0 0 0 0 0 0 0 0 0 0 0 0 0 0 0 0 0	3B 0 0 0 0 0 0 0 0 0 0 0 0 0 0 0 0 0 0 0	HR 000000000000000000000000000000000000	BB 0 1 1 1 1 1 0 0 0 0 0 0 0 0 0 0 0 0 0	SB 0 0 0 0 0 0 0 0 0 0 0 0 0 0 0 0 0 0 0	CS 0 0 0 0 0 0 0 0 0 0 0 0 0 0 0 0 0 0 0	HBP 5 0 0 1 0 0 1 0 0 0 0 0 0 0 0 0 0 0 0 0	5AC 0 0 0 0 0 0 0 0 0 0 0 0 0 0 0 0 0 0 0	SF 0 0 0 0 0 0 0 0 0 0 0 0 0 0 0 0 0 0 0	GDP 0 0 0 0 0 0 0 0 0 0 0 0 0 0 0 0 0 0 0	K000011011111100200110022001100011	PO 2 0 1 1 0 0 0 1 2 0 0 1 0 0 0 1 0 0 0 1 1 0 0 0 1 1 2 0 0 1 1 2 0 0 1 2 0 0 1 1 2 0 0 0 1 1 2 0 0 0 0	A12320132114012023200125021	E 0 1 0 0 0 0 1 0 0 0 0 0 0 0 0 0 0 0 0	Avg .250 .385 .438 .421 .409 .360 .303 .306 .333 .326 .333 .326 .3319 .306 .294 .254 .254 .254 .254 .257 .253 .253 .253 .253 .253
Apr 23 Apr 25 Apr 27	WASHINGTON HUSKI WASHINGTON HUSKI SAN FRANCISCO	*3b *3b *3b	3 4 3	0 1 1	0 3 1	0 2 0	0 0 0	0 0 0	0 0 0	0 0 1	0 1 0	0 0 1	0	0 0 0	0 0 0	0 0	0 1 2	3 0 0	1 2 0	0 0 1	.258 .277 .279
Apr 28	SAN FRANCISCO	3b	0	Ó	Ó	0	0	0	Ő	Ó	Ő	Ó	Ó	0	Ő	0	Ő	1	0	Ó	.279
Apr 30	at UCLA Bruins	*3b	4	1	2	1	0	0	0	0	0	0	0	0	0	0	1	1	1	0	.287
May 01 May 02	at UCLA Bruins at UCLA Bruins	*3b *3b	3	0	2	3	0	0	0	0	0	0 0	0	0 0	0	0	1	0	3	0	.288 .293
May 02 May 04	ARIZONA	*3b	4	1	1	2	1	0	0	0	0	0	0	0	0	0	1	2	1	0	.293
May 10	BYUCOUGARS	*3b	5	1	2	2	1	Ŏ	Ŏ	Ŏ	Ŏ	Ő	Ŏ	Ŏ	Ŏ	Ŏ	2	1	Ó	Ő	.296
May 11	BYU COUGARS	*3b	4	2	2	1	0	0	0	0	1	0	0	0	0	0	0	0	2	1	.302
May 15 May 16	at Arizona at Arizona	*3b *3b	5	0	0 2	0	0	0 0	0	0 0	0	0 0	0 0	0 0	0 0	0 0	2	1	4	0	.291 .297
May 17	at Arizona	*3b	4	1	1	0	Ó	0	0	0	0	0	0	Ő	0	0	1	0	2	Ó	.296
May 21	OREGON STATE	*3b	5	Ó	Ó	Ō	Ō	Ō	Ō	Ō	Ō	Ō	Ō	Ō	Ō	Ō	2	Ō	3	Ō	.286
May 22	OREGON STATE	*3b	3	0	1	1	0	0	0	1	1	0	0	0	0	0	0	1	1	0	.287
May 23 May 27	OREGON STATE at Stanford Cardinal	*3b *3b	5	1	2 0	0 0	0 0	0 0	0	0	0	0 0	0	0 0	0	0	0	0	1 3	0 0	.290 .285
May 28	at Stanford Cardinal	*3b	4	Ó	2	2	0	0	0	0	0	0	0	0	0	0	0	1	0	0	.203
May 29	at Stanford Cardinal	*3b	4	Ĭ	Ō	0	Õ	Ō	Ŏ	Ŏ	Õ	Õ	Õ	Ō	Õ	Õ	2	1	3	Õ	.283
Jun 04	MILWAUKEE	*3b	3	0	1	0	0	0	0	1	0	0	0	0	0	0	1	0	1	0	.284
Jun 05 Jun 06	HAWAI'I HAWAI'I	*3b *3b	2	1	0	1	0 0	0 0	0	2	0	1 0	1	0 0	0	0 0	0 0	2 0	0	0 0	.287 .283
Jun 12	ARKANSAS RAZORBA	*3b	6	Ó	1	1	0	0	0	Ó	Ő	0	Ó	Ő	Ő	Ő	2	0	2	0	.203
Jun 13	ARKANSAS RAZORBA	*3b	5	Õ	Ö	Ó	Ŏ	Ŏ	Ŏ	Ō	Ō	Ŏ	Ō	1	Ŏ	Ŏ	2	1	5	Õ	.272
Totals		49gs	184	34	50	45	11	1	3	20	9	3	8	2	0	2	41	34	83	6	.272

On base pct. .368 • Slugging pct. .391

#30 Torrez, Riccio - 57 games (All games)

Date Feb 19 Feb 20	Opponent NORTHERN ILLINOIS NORTHERN ILLINOIS-	Pos *1b *3b	AB 3 5	R 0 4	н 0 4	RBI 0 2	2B 0	3B 0 1	HR 0 0	вв 1 0	SB 0	CS 0 0		C : 0 0	SF G 0	SDP 1 0	к 1 0	PO 4 1	A 1 2	Е 0 0	Avg .000 .500
Feb 26	TOWSON TIGERS	*1b	5	1	3	1	1	Ó	0	0	0	0	•	0	0	0	0	7	0	0	.538
Feb 27	TOWSON TIGERS-1	*3b	3	2	1	2	Ó	0	1	Ō	2	0	1	0	Õ	Õ	2	Ó	0	0	.500
Feb 27	TOWSON TIGERS-2	*1b	5	2	2	4	1	0	0	0	0	0		0	0	1	1	7	0	0	.476
Feb 28 Mar 04	TOWSON TIGERS vs Cal Poly Mustangs	*dh *1b	3 5	1	1 2	0 2	0	0	0	0	0 0	0		0 0	0 0	0 0	0 0	0 12	0 0	0 0	.458 .448
Mar 05	vs Oregon State	*1b	3	1	1	Ō	1	Ŏ	Ó	1	Ŏ	ŏ	-	Ŏ	ŏ	Ő	Ŏ	11	1	Ŏ	.438
Mar 06	vs UC Riverside	*dh	3	2	1	0	0	0	0	1	1	0		0	0	1	0	0	0	0	.429
Mar 07 Mar 09	vs FIU Golden Panther GRAND CANYON	*3b *3b	4	0 0	1	0 0	0	0	0	0 0	0 0	0	-	0 0	0 0	0 0	1	0 0	0 2	0	.410 .395
Mar 12	AUBURN TIGERS	*1b	4	1	1	2	0	0	0	1	0	0	-	0	0	0	1	9	0	0	.393
Mar 13	AUBURN TIGERS	*1b	1	2	Ò	0	Ŏ	Õ	Ŏ	1	Õ	1	-	Õ	Ŏ	Õ	Ò	11	Ŏ	Õ	.375
Mar 14	AUBURN TIGERS	*1b	5	1	2	3	0	0	1	0	0	0	-	0	0	0	1	8	1	0	.377
Mar 16 Mar 17	at Cal State Fullerton at Cal State Fullerton	*3b *1b	4	1	2 2	2 0	1	0	0	0	0	0		0 0	0 0	0	0	2 7	3 3	0 1	.386 .387
Mar 19	HOUSTON COUGARS	*1b	4	1	1	1	Ó	0	1	0	0	Ő	-	0	Ő	0	2	12	0	Ó	.379
Mar 20	HOUSTON COUGARS	*3b	3	1	1	1	1	0	0	1	1	0	-	Ō	Õ	Ō	0	0	3	0	.377
Mar 26	CAL GOLDEN BEARS	*1b	5	1	1	0	0	0	0	1	0	0		0	0	0	2	12	0	0	.365
Mar 27 Mar 28	CAL GOLDEN BEARS CAL GOLDEN BEARS	*3b *1b	4	0	2 3	0	1	0	0 0	0	1	0	-	0 0	0 0	0 0	0 0	0 8	5 0	0 0	.372 .390
Apr 01	at Oregon Ducks	*1b	4	Ŏ	1	Ó	Ó	Ŏ	Ő	Ő	Ó	ŏ	-	Ŏ	ŏ	Ő	1	15	Ŏ	Ŏ	.384
Apr 02	at Oregon Ducks	*3b	5	0	1	0	0	0	0	0	0	1	-	0	0	0	4	2	0	1	.374
Apr 03 Apr 05	at Oregon Ducks SAN DIEGO TORERO	*1b *1b	4	0 2	1	0	0 0	0 0	0	0	0 0	0	-	0 0	0 0	0	1	12 8	0 0	0 0	.368 .364
Apr 05 Apr 09	at Washington State	*1b	3	0 0	1	1	0	0	0	0	0	0		0	0	0	0	9	1	0	.363
Apr 10	at Washington State	*1b	3	2	2	2	1	Õ	Ō	1	1	Ó	1	Ō	Ŏ	1	Õ	14	Ò	Ō	.371
Apr 11	at Washington State	*1b	5	0	0	0	0	0	0	0	0	0	-	0	0	0	1	7	2	1	.355
Apr 16 Apr 17	USC TROJANS USC TROJANS	*1b *1b	3	2 2	0 2	0	0	0	0	0	0	0		0 0	0 0	0	0	10 8	2	0 0	.345 .350
Apr 18	USC TROJANS	*1b	4	1	1	1	1	Ő	ŏ	1	Ő	ŏ	-	Ŏ	ŏ	0	1	7	Ó	Ő	.347
Apr 20	ARIZONA	*1b	4	0	0	0	0	0	0	0	0	0	-	0	0	0	1	9	1	0	.336
Apr 23 Apr 24	WASHINGTON HUSKI WASHINGTON HUSKI	*1b *1b	5	2	2 2	2 2	0	0 0	1	0	0	0		0 0	0	0	1	9 14	0	0 0	.338 .346
Apr 24 Apr 25	WASHINGTON HUSKI	*1b	3 4	1	2	2	0	0	0	0	0	0	-	0	0	0	0	9	1	0	.340
Apr 27	SAN FRANCISCO	*1b	5	2	4	1	Õ	Ŏ	1	Ŏ	Ŏ	Ő	-	Ŏ	Ŏ	Ő	Ŏ	5	Ó	Ŏ	.366
Apr 28	SAN FRANCISCO	*3b	4	2	4	3	2	0	0	1	2	0		0	0	0	0	0	1	0	.384
Apr 30 May 01	at UCLA Bruins at UCLA Bruins	*1b *1b	4	2	2	2	0	0	0	0	0 0	0	-	0 0	0 0	0	2	8 14	0 0	0 0	.380 .381
May 02	at UCLA Bruins	*1b	6	1	2	1	1	0	0	0	Ő	Ő	-	0	Ő	0	1	8	0	Ő	.379
May 04	ARIZONA	*1b	3	2	1	0	1	0	0	1	0	Ó		0	0	Ó	1	6	1	0	.378
May 10	BYU COUGARS BYU COUGARS	*1b *1b	2	4	2	2	0	0	0	1	2	0	_	0	0	0	0	6	0	0 0	.386
May 11 May 15	at Arizona	*1b	3 5	2 0	3	0 3	0 1	0	0	0	0	0	-	0 0	0 0	0	1	10 11	0 0	0	.385 .391
May 16	at Arizona	*1b	4	Ŏ	Ĭ	Ŏ	Ò	ŏ	ŏ	ŏ	ŏ	Ŏ	-	Õ	ŏ	Ŏ	Ò	5	Ŏ	Ŏ	.388
May 17	at Arizona	*1b	4	0	2	0	0	0	0	0	0	0	-	0	0	0	1	11	1	0	.390
May 21 May 22	OREGON STATE OREGON STATE	*1b *1b	4	0	2	0	1	0	0	0	0	0		0 0	0	0	0	9 7	0	0 0	.392 .389
May 22	OREGON STATE	*1b	5	2	1	1	Ó	0	1	0	0	Ő		0	0	0	1	10	Ó	0	.385
May 27	at Stanford Cardinal	*1b	5	0	1	Ó	0	0	Ó	Õ	1	Õ	0	0	0	0	1	8	1	0	.380
May 28	at Stanford Cardinal	*1b	3	0	2	0	0	0	0	1	2	1		0	0	0	1	10	0	0	.384
May 29 Jun 04	at Stanford Cardinal MILWAUKEE	*1b *1b	4	2 0	3 2	3	1	0 0	0	0	02	0		0 0	0 0	0 0	0 0	/ 11	0 2	0 0	.391 .395
Jun 05	HAWAI'I	*1b	4	3	3	Ó	1	Ő	Ő	Ő	2	Ó		Ő	Ő	Ő	Ĭ	10	Ō	Ŏ	.402
Jun 06	HAWAI'I	*1b	4	1	2	0	2	0	0	0	0	0		0	0	0	0	15	0	0	.404
Jun 12 Jun 13	ARKANSAS RAZORBA ARKANSAS RAZORBA	*1b *1b	5	2	2	0	0 0	0 0	0	0	0 0	0	-	0 0	0 0	0	0	9 12	1	0	.404 .399
Totals		57gs	228	65	91	<u>2</u> 53	27	1	10	19	20	4	23	0	1	6	39	436	39	4	.399
		5																			

On base pct. .491 • Slugging pct. .658

#25 Wilson, Zach - 48 games (All games)

Feb 10 MORTHERN ILLINOIS refn 3 1 2 1 0<	Date	Opponent	Pos	AB	R	Н	RBI	2B	3B	HR	BB	SB	CS	HBP S	AC	SF	GDP	к	PO	А	Е	Avq
Feb 20 NORTHERN ILLINOIS. '1b 4 3 1 2 1 0 0 1 0 <td></td> <td>.667</td>																						.667
$ \begin{array}{c} \mbox{Feb} 27 & TOWSON TIGERS 1 & \mbox{Tb} 3 & \mbox{2} & \mbox{2} & \mbox{1} &$	Feb 20	NORTHERN ILLINOIS-	*dh	5	2	3	3	2	0	0	0	0	0	0	0	0	0	1	0	0	0	.625
$ \begin{array}{c} \mbox{Feb} 27 TOWSON TIGERS-1 & \ \ \ \ \ \ \ \ \ \ \ \ \ \ \ \ \ \ $	Feb 20			4	3	1	2	1	0	0	1	0	0	1	0	0	0	0	8	2	0	
$ \begin{array}{c} feb 27 TOWSON TIGERS-2 for the set of the s$	Feb 26			3	2	2	0		1	0	1	0		0		0	0	0				
Mar 04 vs Cal Poly Mustangs 'ch 4 0		TOWSON TIGERS-1	*1b	3	1	1	1	0	1	0	1	1	0	0	0	0	0	0	8	0	•	.500
Mar 06 vs UC Rivérside '1b 6 1 3 2 0 <td>Feb 27</td> <td></td> <td></td> <td>3</td> <td>1</td> <td>1</td> <td></td> <td></td> <td></td> <td></td> <td></td> <td></td> <td></td> <td></td> <td></td> <td>-</td> <td>-</td> <td>0</td> <td></td> <td></td> <td></td> <td>.476</td>	Feb 27			3	1	1										-	-	0				.476
Mar 07 vs. FIU Golden Panther Th 4 0 2 1 0				4	0		•	-	•	•	•			•	•		•	1	-	-	•	
Mar 09 GRAND CANYON "1b 3 1 1 0 1 0				6	1		2		-	-				-				0				
Mar 12 AUBURN TICERS 'dh 4 2 2 2 0				4	0	2	1	0	•	•	-					-		1			•	
$ \begin{array}{llllllllllllllllllllllllllllllllllll$				3	1	1	0	1		-				0								
Mar 14 AUBURN TIGERS 'dh 3 0 2 1 0 0 0 1 1 1 0 0 0 0 1 1 0 0 0 0 0 0 0 0 0 1 1 1 0				4	2	2	2	0	•	•	-	•		1	•	•	•				•	
$ \begin{array}{cccccccccccccccccccccccccccccccccccc$		AUBURN TIGERS		5	1	2	2	1		-	0	0	0				-	2				
Mar 17 at Cal State Fullerton 'dh 5 1 2 0 <t< td=""><td>Mar 14</td><td></td><td></td><td>3</td><td>0</td><td></td><td>1</td><td>-</td><td>•</td><td>•</td><td>1</td><td>1</td><td>1</td><td>•</td><td>•</td><td>•</td><td>•</td><td>1</td><td>•</td><td>-</td><td>•</td><td></td></t<>	Mar 14			3	0		1	-	•	•	1	1	1	•	•	•	•	1	•	-	•	
Mar 19 HOUSTON COUGARS 'th 2 2 1 0 1 0 <td></td> <td></td> <td></td> <td>3</td> <td>1</td> <td></td> <td></td> <td></td> <td></td> <td>-</td> <td></td> <td>-</td> <td></td> <td>-</td> <td></td> <td></td> <td>-</td> <td>1</td> <td></td> <td></td> <td>•</td> <td></td>				3	1					-		-		-			-	1			•	
Mar 20 HOUSTON COUGARS '1b 4 1 3 5 1 0 1 0 <td></td> <td></td> <td></td> <td>5</td> <td>1</td> <td>2</td> <td>•</td> <td>0</td> <td>•</td> <td>•</td> <td>•</td> <td>•</td> <td>•</td> <td>•</td> <td>•</td> <td></td> <td>•</td> <td>1</td> <td>•</td> <td>•</td> <td>•</td> <td></td>				5	1	2	•	0	•	•	•	•	•	•	•		•	1	•	•	•	
$ \begin{array}{cccccccccccccccccccccccccccccccccccc$				2	2	1		1	-	0	2	-		-			-	-			-	
$ \begin{array}{cccccccccccccccccccccccccccccccccccc$					1			1	-	1	1					-	-	0	-		-	
Mar 27 CAL GOLDEN BEARS '1b 4 1 2 1 1 0 0 0 0 0 0 0 1 15 0 0 447 Mar 28 CAL GOLDEN BEARS '1dh 4 0 1 0				4	0		0		-		0	-				-	-	I			-	
Mar 28 CAL GOLDEN BEARS 'dh 4 0 1 0 1 0 <td></td> <td></td> <td></td> <td>4</td> <td>1</td> <td></td> <td>1</td> <td>0</td> <td>-</td> <td></td> <td>I</td> <td>-</td> <td></td> <td></td> <td></td> <td>-</td> <td>-</td> <td></td> <td>-</td> <td></td> <td>-</td> <td></td>				4	1		1	0	-		I	-				-	-		-		-	
Apr 01 at Oregon Ducks *dh 3 0 1 0 1 0 <td></td> <td></td> <td></td> <td>4</td> <td>I</td> <td>2</td> <td></td> <td>1</td> <td>•</td> <td></td> <td>•</td> <td>•</td> <td></td> <td></td> <td></td> <td>-</td> <td>•</td> <td></td> <td></td> <td></td> <td>•</td> <td></td>				4	I	2		1	•		•	•				-	•				•	
Apr 02 at Oregon Ducks "1b 6 0 1 0 <td></td> <td></td> <td></td> <td>4</td> <td>-</td> <td>1</td> <td>-</td> <td>1</td> <td></td> <td>-</td> <td></td> <td></td> <td>-</td> <td></td> <td></td> <td>-</td> <td></td> <td>-</td> <td></td> <td></td> <td></td> <td></td>				4	-	1	-	1		-			-			-		-				
Abr 03 at Oreğon Ducks *dh 3 1 1 0 0 0 1 0 <td>Apr 01</td> <td></td> <td></td> <td>3</td> <td>•</td> <td>1</td> <td>•</td> <td></td> <td></td> <td>-</td> <td></td> <td></td> <td></td> <td></td> <td></td> <td>-</td> <td>1</td> <td></td> <td></td> <td></td> <td>•</td> <td></td>	Apr 01			3	•	1	•			-						-	1				•	
Apr 05 SAN DIEGO TORERO *dh 4 0 2 2 0 1 1 0 0 0 1 0 0 1 0 <td>Apr 02</td> <td></td> <td></td> <td>0</td> <td>1</td> <td>1</td> <td>-</td> <td></td> <td>-</td> <td>-</td> <td>1</td> <td>-</td> <td>-</td> <td></td> <td></td> <td></td> <td></td> <td>ა 1</td> <td></td> <td></td> <td></td> <td></td>	Apr 02			0	1	1	-		-	-	1	-	-					ა 1				
Apr 06 SAN DIEGO TORERO *3b 4 0 1 3 1 0 0 0 0 1 1 0 0 3 0 410 Apr 09 at Washington State *dh 2 0	Apr 05			3		2		-	-	-	0	-	-	-	-		-	1	-		-	
Apr 09 at Washington State *dh 2 0 0 0 0 1 1 1 0 0 1 0 1 0 1 0 1 0 1 0 0 1 0 0 1 0 0 0 1 0 0 0 1 0 0 0 1 0 0 0 0 1 0 0 0 1 0 0 0 1 0 0 0 1 1 0 0 0 0 0 1 1 0	Apr 05			4	-	2	2	1	-	-	-	-	-			1	1		-			
Apr 10 at Washington State *dh 4 1 3 2 2 0 0 0 0 0 1 0 0 0 1 Apr 11 at Washington State *dh 5 1 2 0				4		0		0			1			1			0	1				
Apr 11 at Washington State *dh 5 1 2 0 0 0 0 0 0 1 1 0 0 4.14 Apr 16 USC TROJANS *dh 3 0 0 1 0				Z 1	1					•	0	•				•	1		-			
Apr 16 USC TROJANS *dh 3 0 0 1 0	Apr 10			4	1	2											1	1	-			
Apr 17 USC TROJANS *dh 4 0 1 1 0				3	0		1		-	•	1		-				0	0	-	-	•	
Apr 18 USC TROJANS *dh 4 1 0 0 0 1 0 0 0 1 0 0 0 1 0 0 0 1 0	Δpr 10			1		1	1				0	-										
Apr 20 ARIZONA *dh 4 0	Apr 18			4	1	Ó	0		-	-	1	-	-		-	-	•	1	-		•	
Apr 23 WASHINGTON HUSKI *dh 5 2 3 2 1 0 1 0 0 0 0 0 1 0 <td>Apr 20</td> <td></td> <td></td> <td>•</td> <td>Ó</td> <td></td> <td></td> <td></td> <td></td> <td></td> <td>Ó</td> <td>-</td> <td></td> <td></td> <td></td> <td></td> <td></td> <td>Ó</td> <td></td> <td></td> <td></td> <td></td>	Apr 20			•	Ó						Ó	-						Ó				
Apr 24 WASHINGTON HUSKI *dh 4 0 1 0 <td>Apr 23</td> <td></td> <td></td> <td>5</td> <td></td> <td></td> <td></td> <td>ĭ</td> <td></td> <td>1 1</td> <td><u> </u></td> <td></td> <td></td> <td></td> <td></td> <td></td> <td></td> <td>Ĭ</td> <td></td> <td></td> <td>•</td> <td></td>	Apr 23			5				ĭ		1 1	<u> </u>							Ĭ			•	
Apr 25 WASHINGTON HUSKI *dh 4 2 1 2 0 0 1 1 0 0 0 0 1 2 0 0 1 1 0 0 0 0 1 2 0 0 1 1 0 <td>Apr 24</td> <td></td> <td></td> <td>4</td> <td></td> <td>ĭ</td> <td>ō</td> <td>ò</td> <td></td> <td>ò</td> <td>-</td> <td></td> <td></td> <td></td> <td></td> <td>-</td> <td></td> <td>2</td> <td></td> <td></td> <td></td> <td></td>	Apr 24			4		ĭ	ō	ò		ò	-					-		2				
Apr 27 SAN FRANCISCO *dh 5 1 2 0	Apr 25			4	2	1	Ž	Õ	Ŏ	1	Ĩ	Ŏ	Ŏ	Ŏ	Õ	Õ	1		Õ	-	Ŏ	
Apr 28 SAN FRANCISCO *1b 4 2 2 4 0 0 1 1 0 0 1 0 0 4 0 0 .378 Apr 30 at UCLA Bruins *dh 3 0 <td< td=""><td>Apr 27</td><td></td><td></td><td>5</td><td>1</td><td>2</td><td></td><td></td><td></td><td>Ó</td><td>Ó</td><td></td><td></td><td></td><td></td><td>-</td><td>Ò</td><td></td><td></td><td></td><td></td><td></td></td<>	Apr 27			5	1	2				Ó	Ó					-	Ò					
Apr 30 at UCLA Bruins *dh 3 0	Apr 28			4	2		4	Õ	Õ	1	1	Õ	Ō	1	Õ	Õ	Ō	Õ		Ō	Õ	
May 01 at UCLA Bruins *dh 5 0 2 1 0	Apr 30		*dh	3			Ó	Õ	Ō	Ó	Ó	Ō		Ó	Õ	Õ	Ō		Ó		Õ	
May 02 at UCLA Bruins *dh 3 0 0 0 0 1 0		at UCLA Bruins		5	0	2	1	0	0	0	0	0	0	0	0	0	0	1	0	0	0	
Maý 04 ARIZONA 1b 0 <		at UCLA Bruins	*dh	3	0		0	0	0	0	1	0	0	0	0	0	0	1	0	0	0	.365
Maý 21 OREGON STATE ph 1 0	May 04	ARIZONA	1b	0	0	0	0	0	0	0	0	0	0	0	0	0	0	0	2	0	0	
Maý 23 OREGON STATE *dh 4 1 1 0 0 1 1 0 0 0 0 0 2 0 0 .360 May 27 at Stanford Cardinal *dh 5 1 2 1 1 0	May 21	OREGON STATE		1	0	0	0	0	0	0	0	0	0	0	0	0	0	1	0	0	0	.363
Maý 29 at Stanford Cardinal *dh 5 0	May 23	OREGON STATE		4	1	1	1	0	0	1	1	0	1	0	0	0	0	2	0	0	0	.360
Jun 04 MILWAUKEE *dh 4 1 0 1 0				-	1		1	1	-	-	-		-			-	-	2	-		•	
<u>Jun 13 ARKANSAS RAZORBA *dh 4 2 2 2 0 0 2 2 0 0 0 0 0 0 0 0 0 0 352</u>					0	0	-	0	Ŭ	•	<u> </u>	· ·	-		•		<u> </u>	1	-	-	•	
					1	1	-	1	-	0	0			-	-			1	-	-	-	
Totals 46gs 182 38 64 45 17 2 8 21 4 4 4 0 2 5 37 86 8 1 .352		ARKANSAS RAZORBA			2	2			<u> </u>	2	2	0			-				<u> </u>		0	.352
	lotals		46gs	182	38	64	45	17	2	8	21	4	4	4	U	2	5	37	86	8	1	.352

On base pct. .426 • Slugging pct. .599

Arizona State Baseball's Austin Barnes Making Transition From Infield to Catcher

by **Jeff Metcalfe**, The Arizona Republic April 29, 2010

Arizona State's starting catcher is a converted middle infielder and the backup is the closer on the pitching staff.

Nothing is more astounding for the nation's second-ranked team than for Austin Barnes and Jordan Swagerty to be more than adequately handling a position held in recent years by such elite catchers as Tuffy Gosewisch, Petey Paramore and Carlos Ramirez.

Xorge Carrillo, coming from Central Arizona, was the most likely replacement for Ramirez until suffering an early-season forearm injury. So the job went to Barnes, a sophomore who never played catcher while at Riverside (Calif.) Poly High School.

"I never thought I'd be a catcher here," said Barnes, pressed into learning the position last year when backup Andrew Pollak was injured. "They saw my hands were working well in the infield and realized my arm was pretty strong. And they thought I was real slow."

Because Ramirez was an ironman, playing in all 65 games in his only season at ASU, Barnes saw limited time and only 17 at-bats. This season he's started in 24 of 40 games and is on the receiving end of one of the nation's premier pitching staffs.

Coach Tim Esmay, converted from a catcher to second baseman during his ASU playing days, is thankful for Barnes since Carrillo has only been able to make six starts at catcher and none since March 16.

"There are a lot of things to catching," Esmay said. "It's not just catching a ball. It's setting up hitters, knowing how to work with pitchers, the game within the game. He (Barnes) is really starting to grasp that. He's starting to settle in to be a catcher and not just an infielder who's back there catching."

Opponents are testing Barnes, who has caught 19 of 24 runners trying to steal. He picked up loose ball to throw out a San Francisco runner in the ninth inning Tuesday, the same game in which he cleared the bases with a two-out double when the outcome still was in doubt.

"Catching is definitely my first priority," Barnes said. "Making sure I get everything I can out of the pitchers comes first. I've caught these guys for awhile now so I have a pretty good idea what everyone wants to do, what they like to throw, what's their out pitch."

When working with junior Seth Blair as he'll do Friday night at UCLA, Barnes is allowed to call pitches. Otherwise, pitching coach Ken Knutson makes the calls to free the still inexperienced Barnes from that stress.

"He does some really good things back there that allowed him to perform a lot quicker than a lot of guys because he's so athletic," Esmay said. "His hands work well, and he's got a good exchange."

The 5-foot-10 Barnes said he's holding up physically, in part because Swagerty is spelling him once a week. He's hitting .276, good enough for someone at the bottom of the order, with seven doubles.

"We don't ask him to be one of the top hitters," Esmay said. "We're asking him to be the top guy handling the pitching staff and to handle the game. Once you get that idea then you can start settling in from the offensive standpoint. What's nice is we're getting good at-bats from him, not tired at-bats. They are actually getting stronger."

Long Journey To The Hill

By Nick Kosmider, State Press March 25, 2010

Lora Borup could hardly believe her eyes.

Sitting in the stands at famed Rosenblatt Stadium in Omaha, Neb., last June, a glance to the bullpen revealed a sight that shifted her heart rate into overdrive.

Lora's son Jake, a then-redshirt freshman pitcher, was warming up, perhaps preparing to enter a game on the biggest stage of his life: The College World Series.

"I thought I was going to lose my lunch," Lora Borup said. "I called my sister and said, 'Oh my gosh, they're warming him up,' and then I hung up."

With her insides churning, Lora watched as Jake, the middle child among a trio of boys, loosened his arm up in the 'pen, absorbing all the nervous energy her son may have been feeling at the time.

But then Jake sat down. It wasn't his time yet. And that was OK with his mother.

"Moms live and die with every pitch," Lora Borup said.

She knew there were still plenty of pitches to come.

Destined to be a Sun Devil

For Jake Borup, it seems like it's been a long time since he first draped the maroon and gold jersey over what were then a narrow set of shoulders — a jersey he had been hoping most of his life to wear.

In his current "sophomore" season, the now 22-year-old 6-foot-5, 203-pound pitcher has been perhaps the most solid starter on a rotation without a blemish on its record.

Borup has begun the season — one that features a 20-0 record by the No. 1 Sun Devils, the second-best start in school history — with a 5-0 record coupled with a 2.42 earned run average, lowest among the team's starters.

Not bad numbers by sophomore standards. And Borup is not your typical sophomore.

"I feel like I've been a part of this program for a long time," said Borup as he sits in the dugout in gym shorts and flip flops, a smile slowly climbing up his face. "I've grown up around Sun Devil baseball ... It's been a privilege to play here and a privilege to be a part of."

Borup's story at ASU began in 2005. After playing just two seasons of high-school ball at Mountain View High School in Mesa, he was only recruited locally.

First UA came calling, a tough pill to swallow for Lora Borup, who has worked in the ASU football office for the better part of the last decade.

"I was dying," Lora Borup said with a laugh. "I was like, 'I'll only come to the games you're pitching, and I can't cheer for the Wildcats.' When ASU called we were celebrating, because he's always wanted to be a Sun Devil."

Borup enrolled at ASU in the fall of 2005 and decided to redshirt during the ensuing spring baseball campaign.

Putting dreams on hold

In the middle of his first season on the team, one in which he could only practice with his teammates, Borup decided to answer a higher calling.

He shed the maroon and gold practice uniform for a white dress shirt and tie, accepting a Mormon mission call in Charleston, W. Va.

The mission stretched Borup, he said, both physically and mentally. With days full of scripture studying and Gospel sharing that began at dawn and ended well after the sun rested below the horizon, life lessons were gathered in abundance.

"He had matured, and you see that with all missionaries," Lora said. "He left a young man, but he came back a solid, mature man ready to take on life."

As if serving a two-year mission across the country wasn't enough, Borup was also called to serve as Spanish-speaking missionary.

Considering he had quit a Spanish class in eighth grade because it was "too hard," the Mesa native was nervous at first about the undertaking, but he considered it an opportunity to test himself.

"When you take on a goal or an assignment, it kind of helps you see other aspects of life," Borup said. "It took me a while to conquer Spanish, but now I've gotten that and I'm going to continue to go forward with something else. I couldn't tell you I loved Spanish when I started, but I'm thankful I've had it since I got home."

With his new language down, Borup threw himself into his missionary work, consumed by a desire to share his faith with others. But thoughts of being back with his team crept into his mind from time to time. How could they not? Being a Sun Devil had been a lifelong dream.

When ASU made its run to the College World Series in 2007, Lora would send Jake newspaper clippings and articles about the team. Sometimes he would walk into a restaurant and say to one of his mission companions, "Hey, that's my team playing."

"[The mission] was a great experience, and obviously I would never take it back, but there were times I thought about baseball a lot," Borup said. "I missed it, but you've just got to put that in the back of your mind."

A missionary family

While missions can be tough work for the young men who embark on them, they can also be trying for the families of the missionaries. Phone calls come just twice a year — one on Mother's Day and the other on Christmas — and e-mails can be sent weekly.

But Lora Borup, a single mother who moved with her three sons to Mesa from California when Jake was 6, has seen them all go on missions, and she knew what it would do for Jake.

"A mission is mentally hard," she said. "That toughens a young person up and helps develop so many wonderful qualities. ... I think the mission did all positive things for him."

Borup said the mission did something else for him as well. It made him fully appreciate what his mother had provided for him and his brothers — the opportunities that were made available and the unending support she continues to rain upon them.

"I never really got an idea of what she had done for my family until I was out on my mission," Borup said. "I realized as I was out on my own providing for myself what an amazing job she did. Growing up, she inspired me ... Seeing her support me the way she did just made the transition back to baseball so much easier."

Jake has also had the support of his two brothers, the older Jeff and the younger Josh.

Jake is four years younger than Jeff but was always eager to prove himself as an athletic equal to his older brother's friends.

"I think Jeff broke Jake's nose a couple times by being rough and playing and everything, so they can compete that way," Lora Borup said. "But they had a 'boy, don't pick on my brother'-type syndrome."

Added Jake: "[Jeff and I] were always growing up arguing who was better at what. ... I thank him, because he always encouraged me to become a better person."

Back to baseball

To say Borup was excited to return to the diamond following his mission would be an understatement.

Arriving home on a Saturday in July 2008, he used Sunday to relax, reunite with friends and family and attend church.

But on Monday, it was time to get back to work.

"The first thing I did when I got back was meet with the coaching staff and make sure everything was good to come back," Borup said. "That Monday and Tuesday, and the rest of the work week on, I just tried to get back into baseball shape. Obviously, it was one of the first things I wanted to do when I got back."

Borup, who grew an inch and gained 30 pounds while on his mission, knew the task in front of him was a tall one. While he was able to keep up his conditioning during exercise time on his mission, getting his arm back to its earlier form was a challenge.

Borup threw just eight innings in his first season back with the Sun Devils, and while he admitted that it was frustrating at times to not be able to contribute more, he said the limited work was valuable.

"Of course you're disappointed when you can't help your team out as much as you think you can," Borup said. "However, I was fortunate to get in the innings I did. It taught me a lot about college baseball and the speed of the game. Those eight innings taught me a lot."

After experiencing a trip to Omaha with a talented team last season, Borup said he was determined to make an impact when the next season rolled around.

"I just remember him saying, 'I'm going to work really hard," Lora Borup said. "[He said], 'I'm going to do my best and do my part, and we'll see how it goes."

It has gone well for Borup, who will go for his sixth win of the season during ASU's Pac-10-opening series with California this weekend.

After biding his time for the past five years, Borup is realizing the potential people like ASU interim coach Tim Esmay saw in the young right-hander before he even stepped on the mound in Tempe.

"I was at University of Utah, so I've seen [that] with pitchers that go on missions — it always takes them a year to get back into throwing shape," Esmay said. "I knew watching him go through his struggles last year that he would have his opportunity the following year."

The journey to the hill has been a long one for Borup. But while he is beginning to reap the rewards of his dedication to his craft and the sacrifices he's made, the charismatic pitcher says he's just getting started.

"If you told me last season I'd be where I'm at at this point, I'd probably say 'That's incredible," Borup said. "But at the same point, as I've gone through it, I feel like I could be doing a lot better. I feel like I have a lot of improvement to do."

Sounds like that journey is far from over.

Kole Calhoun Leads Sun Devils to Scorching Start

by Jim Henry, AOL Fanhouse March 26, 2010

Kole Calhoun can't say precisely why third-ranked Arizona State is nine innings away from matching its best start in school history, but he has a pretty good idea.

For starters, the Sun Devils, who need a victory Friday in their Pac-10 Conference opener against visiting California to tie the program mark of 21-0 set in 1961, are accustomed to hot starts. They are 33-1 over the first three weeks of the last three seasons.

Yet, Calhoun, one of two senior starters and one of three team captains, believes this year's team has also been quick to bond despite its overall youth. Elven players have made their ASU debut this season.

"We've talked about this being a team, the whole year we are going to play as a team and not be selfish and everyone has bought into it," Calhoun told FanHouse. "Everyone is buying into one idea, working on the process of being a great team."

That brings up another great point.

Many wondered just what kind of team ASU would be this season following Pat Murphy's sudden resignation last November. Murphy, one of the most successful coaches in college baseball during his 16-year tenure at ASU, was forced to resign in the midst of an investigation into NCAA violations.

Former Murphy assistant Tim Esmay took over as interim head coach and provided immediate stability.

Esmay has been quick to credit the players for their approach and work ethic. Calhoun, a hero from last year's College World Series team that finished tied for third, says the Sun Devils are focused on making sure that team expectations don't change. ASU has won five national titles, the last in 1981.

"I don't think a coach can really change the style of play that this school has had for the past 50 years," said Calhoun, who capped the 2009 season with a memorable effort at the CWS, where he hit .563 with three home runs (one was a grand slam) and 11 RBI.

"There always has been, and always will be, a Sun Devil baseball way. We are not going to change how we play baseball and how we have been raised to play the game."

That way is to have fun and play with energy.

What has made ASU's start extra impressive is the Sun Devils are winning minus two key

players from last year's team -- two-time Pac-10 Pitcher of the Year Mike Leake and Pac-10 Player of the year Jason Kipnis. Additionally, senior ace Josh Spence has yet to pitch this season because of soreness in his forearm. His return is still at least two weeks away.

Not to worry.

The Sun Devils, one of two undefeated teams in Division I with UCLA (16-0), are performing well on all fronts. They are hitting .362 as a team, posting a 2.97 ERA on the mound and featuring a solid .969 fielding percentage.

They swept through a strong field at the Coca-Cola Classic in early March, beating Cal Poly, UC Riverside and Florida International. They have registered blowouts and close wins, including last Sunday's 6-5 home win over Houston after nearly squandering a four-run advantage in the ninth inning.

The right side of the infield leads the Sun Devils offensively -- second baseman Zach MacPhee (.484) and first baseman Zach Wilson (.441) are each batting over .400. Junior righty Merrill Kelly is off to a 5-0 start, while sophomore righty Jordan Swagerty has seven saves with a 0.73 ERA.

"It's cool to look right now and see that we are 20-0 but we know we still have a long way to go - the season is a marathon, not a sprint," Calhoun said. "We have to keep getting better every day, come out ready to play and ready to win that day."

Calhoun, an outfielder, is working hard, too.

He's proud to be a team captain and is determined to help leave a positive legacy. Although off to a slow start by his standards -- batting .288 with 20 RBI - Calhoun's mindset hasn't changed. This is his final go-around at ASU and he wants to enjoy every minute.

Calhoun, a junior-college transfer, hit .313 with 12 home runs and 53 RBI last season and earned honorable mention Pac-10 honors. Raised in Buckeye, Ariz. -- his father Gregg was recruited to play baseball by ASU coach Jim Brock in the early 1980s but elected to focus on rodeo -- Calhoun is quick to admit he has been a Sun Devil "my whole life at heart."

Calhoun would love nothing more than to help the Sun Devils win their first national title in 29 years.

ASU went 2-2 in the CWS last year, beating North Carolina twice but losing to Texas twice. The Longhorns scored two runs in the bottom of the ninth to eliminate ASU 4-3. LSU beat Texas in the best-of-three championship series.

"I think that's all the motivation in the world, being that close and almost reaching the goal that you set for your team and yourself," said Calhoun, who is scheduled to graduate in May (Interdisciplinary Studies major).

"This is my last shot in college, so I want everybody to have an opportunity to get to the College World Series, but not just get there, but win the whole thing."

Of course, that means ASU must match its hot start with a strong finish.

Tim Esmay, Seniors Key ASU Baseball's 20-0 Start

by Paola Boivin, Arizona Republic March 25, 2010

Packard Stadium has an entirely different vibe these days.

The lineup card is ready - gasp - hours before first pitch. No one in coaching attire is verbally sparring with a fan. It's high-energy and low maintenance and exactly what Arizona State baseball needed.

The No. 1-ranked Sun Devils open Pac-10 play Friday against California and are just a victory away from tying the school's best all-time start of 21-0. It's a remarkable feat considering the recent instability of this program and a nod to an interim coach and group of players who didn't let a turbulent off-season get the best of them.

Two weeks after Pat Murphy's forced resignation, the athletic department called players together to introduce them to their temporary coach.

"When he walked in the room, it was kind of like, 'Everything's going be OK,' " pitcher Jake Borup said.

"He" was Tim Esmay, 45, a Valley product with deep ASU ties. He played for Jim Brock in the mid-1980s and had several stops in Tempe as an assistant when he wasn't the head coach at Utah. He worked under Murphy until the end of the 2008-09 season, when he received the surprising news saying his services were no longer needed.

Turns out they were. When Vice President for Athletics Lisa Love and Senior Associate Athletic Director Don Bocchi were looking for a replacement for Murphy, whose resignation was followed by NCAA allegations, they thought of Esmay, who had a hand in the day-to-day operations of the program and who was more even-keeled than the colorful Murphy.

Murphy, now working as a special assistant for the San Diego Padres, was always a divisive figure, pushing buttons in all the best and worst ways. He maintained ASU's great baseball legacy, sending the program to the College World Series four times and numerous talented players to the major leagues.

But in an off-season highlighted by drama and an NCAA investigation, the Sun Devils needed a cooler head. Enter Esmay.

"After (Murphy's exit) everybody was pretty nervous," senior infielder Raoul Torrez said. "We didn't know who was going to come in. When Ez's name came up, everybody pushed for it. It was really comforting knowing it was a Sun Devil."

Esmay brought a different style. Murphy would often hand in the lineup card at the last minute, leaving everyone, including players, guessing. He coached by instinct and the dugout at times was a nervous ball of energy.

With Esmay, there aren't a lot of surprises. Players know where they stand, what to expect in a game and their roles are well defined.

"His communication skills are unbelievable," Torrez said. "There's a lot of trust between the players and him.

"I'm a big believer in you just can't call guys in when they're not doing well," Esmay said. "You've got to call them in when they're doing well and let them know to keep fighting the fight."

This group of players deserves a big nod, too, for the way they rallied.

It's a group with great senior leadership - from Torrez to outfielder Kole Calhoun to pitcher Josh Spence - a rare find these days in a top program.

"The leadership made the transition easy," sophomore Borup said. "I was more worried about the young guys but they looked to our leaders, who have led by example

"It's an us-against-everyone-else deal and we kind of learned that this off-season and I think a lot of the credit should go to those leaders."

It's more than just about feel-good stuff. This team can play. Borup is 5-0 and part of a pitching staff that hasn't even seen the return of Spence (arm injury) yet. The Sun Devils' 2.97 ERA is eighth in the nation and its batting average is seventh (.362).

ASU is balanced, deep and drawing impressive crowds for it being so early in the season.

Esmay, meanwhile, said he isn't preoccupied by the interim tag but would be thrilled if it could turn into something permanent.

"This is the place," he said. "This has always been the place for me."

For now at least, it's a heck of a fit.

Arizona State's Esmay Proving His Worth

By Kendall Rogers, Yahoo! Sports

May 2, 2010

LOS ANGELES – Arizona State athletic director Lisa Love might finally have an easy decision to make at the end of the season.

With NCAA allegations hanging over the baseball program and athletic department back in November, Love had the tough chore of confronting long-time coach Pat Murphy. Murphy, in turn, resigned his post with the Sun Devils after 15 seasons with the program.

Though there are plenty of observers and Arizona State fans that realize Love had to make a move, there also are those out there that believe Love overstepped her bounds, jumped to conclusions and forced Murphy out without due process.

So, when this season comes to a close with popular interim coach Tim Esmay in charge, you can bet there will be plenty of observers watching what Love decides to do.

With an interim label this spring, there absolutely is no guarantee that Esmay will remain head coach after the season. He may not even be retained as a coach on next year's staff.

But with the Sun Devils sitting at 37-5 this season after clinching a series win over UCLA on Saturday, there's no question which direction Love and the Sun Devils should go when it comes to their coaching search during the upcoming summer.

The only thing Love needs to do is hand Esmay the keys for good.

"I look at my situation this way, and playing and coaching here has taught me this. Each day you look at the lineup and realize it's so competitive. If you have a chance to play well, you better play well to stay in the lineup. Right now, I'm staying in the lineup and that is a good thing."

Esmay's road to this point has been interesting to say the least.

When Murphy resigned, the Sun Devils were sure they weren't going to go out and start a national search for a permanent head coach in November. For weeks, though, the name of Ken Knutson, who currently is an assistant, was hot and heavy in the discussion for the post of interim head coach.

Lost in the mix, though, was Esmay.

You see, Esmay spent the last five seasons as an assistant coach under Murphy. However, he was let go by Murphy following the 2009 season and his name was mum the couple of weeks after Murphy's resignation.

In the end, Love and the Sun Devils surprised some and decided to give the reigns to Esmay, who is now in his 10th overall season with the program.

The Sun Devils haven't looked back.

"I thought he was going to do a great job from the beginning," Arizona State veteran Kole Calhoun said. "He played here, he coached here under two different great coaches and he knows how we do things around here."

Esmay also knows how to win, too.

That is something Love should remember when making her final decision about the future of the program in the next couple of months.

"I think it would be special [to help Esmay get the head job]," Calhoun said. "You always have a pretty close bond with your head coach. But it's just great that we're able to talk to him about baseball, life and everything else. It is just great to help him get a long-term job."

"This is his [Esmay] dream job. He's taking it and running with it."

Love, meanwhile, is watching.

She should like what she is seeing.

ASU Baseball's Tradition Difficult To Top

By **Paola Boivin**, The Arizona Republic June 14, 2010

It was hard to beat the atmosphere at the Tempe Super Regional on Sunday night.

Arizona State players charged to the middle of the field and dove into a giant dogpile. Packard Stadium fans chanted "A-S-U. A-S-U." Even former Sun Devils football coach Frank Kush was dancing in the stands after ASU's 7-5 victory in 12 innings that translated into another trip to the College World Series.

It was a moment ASU's athletic administration hopes its other sports can capture.

It shows what a program rich in tradition can accomplish. Football. Basketball. Are you paying attention?

"This is the model," ASU Vice President for Athletics Lisa Love said during the game. "This is the heartbeat."

It is not just about success, although that is obviously a huge part of it.

It is the fan base.

Arizona State has led baseball attendance among West Coast universities for the past six years. It never will rival the stadiums in the Southeastern Conference, where college baseball is everything and facilities such as the Razorbacks' Baum Stadium typically bring in 10,000.

But Packard Stadium holds its own. Nearly half of the stadium - 4,500 is capacity - is filled by season-ticket holders. The renewal rate frequently hits 99 percent. One year, all but one season-ticket holder renewed.

"Why is that?" the coach asked.

The person died, he was told.

ASU baseball's loyal fan base is an impressive feat considering all the competition in town for the sports-entertainment dollar. There are Major League Baseball's Diamondbacks to consider, not to mention an NBA season that can stretch into June.

With weather that often hits triple digits midway through the season, fans have an abundance of built-in excuses not to come.

They come anyway.

That's what a rich tradition steeped in success can do for you.

The Sun Devils own five national titles, the first in 1965 and the most recent in 1981.

They are in the hunt for a strong postseason push almost yearly, always giving ASU fans a reason to come.

Winning cures a lot of ills.

It's a definite chicken-and-the-egg situation at work, too. This base gives the Sun Devils a home-field advantage. ASU, 51-8 going into Sunday's game, didn't lose a game at Packard until two months into the schedule and lost just three here overall.

These fans can be a raucous bunch at times, but they definitely provide an energy boost for the team.

"There's a real sense of community," Love said.

With a super conference likely in the near future, attendance becomes even more important - for all programs. The recruiting landscape is about to change and strong home support can only help.

Additionally, better revenue streams will be needed. Schools such as Texas and Texas A&M pay their coaches and assistants big-time salaries.

For ASU to survive in the new-look college-football landscape, it will need its fans to step up. Just like baseball's have.

"I don't think people appreciate enough how entertaining these games can be," said Phoenix's Sue Friedman, who attended Sunday's game with her daughter. "You get to know the people around you and you're watching a lot of players who will be stars someday."

Packard is an aesthetically pleasing park. Palm trees line the outfield walls, and the berm seating down the first- and third-base lines is a popular option. Like any park, it can use more upgrades but for now, fans seem to be enjoying it just fine.

A winning program will do that for you.

ASU Baseball Team Continues To Make Magic

By **Paola Boivin**, The Arizona Republic, June 13, 2010

You knew it would happen.

If you watched Arizona State baseball at all this season, you knew this little engine that could, this team void of superstars but not heart, would pull it out.

It took 12 innings but the Sun Devils did. ASU 7, Arkansas 6.

Designated hitter Deven Marrero drove a line drive to left-center for the game winner.

"That's one of my best hits," he said. "I'll never forget that."

Nor will his teammate, Kole Calhoun, who scored the winning run.

"I knew it was going to be like this," Calhoun said. "That was a fun baseball game."

Once again, the Sun Devils received contributions from a variety of places. And not just the obvious ones.

There was Calhoun, who doesn't get enough credit for his patience at the plate. He was 1 for 2 with five walks and one RBI. He also scored three runs.

There was Mitchell Lambson, who pitched the final five innings, allowing just one hit while striking out seven.

It was a rare temperate evening for a June baseball game in Tempe and the perfect night for the past to meet the present.

Among the fans watching was Bobby Winkles, the university's first baseball coach who laid the foundation for this program's success and won three national titles in his 11 seasons.

"They're a very balanced team," he said during the game. "There is a lot to like about them."

Winkles, 80, would know. He had his share of talent here, playing like Reggie Jackson and Rick Monday.

This team is different. It is lacking in superstars, which may sound like a backhanded compliment but it is more a nod to its versatility and selflessness.

On any given night, a different player steps up. Early in Saturday's game it was catcher Austin Barnes, who thwarted two Arkansas attempts to steal.

What impressed Winkles most about this team was its poise, a trait it once again displayed in this game, rallying from a two-run deficit to send the game into extra innings.

It's a credit to Coach Tim Esmay.

"He doesn't get too excited," Winkles said. "You have to keep your emotions chest-high. Plus, he's assembled as good a staff as there in the country."

ASU needed that poise because there was a fair share of drama late in the game.

In fact, it appeared the Sun Devils would get their magic done in the ninth.

With the bases loaded and two outs, ASU's Johnny Ruettiger grounded into a fielder's choice. The throw to second was close. The crowd held its collective breath and glared at the umpire near second as Zack McPhee scored.

Out at second

The fans booed.

In the bottom of the 10th, the Razorbacks, who had some fielding issues during the game, came up big. Bo Bingham made a huge catch of a popout to centerfield despite a collision with shortstop Tim Carver as both dove.

In the top of the 11th, Lambson took care of business on the mound, striking out James McCann, Matt Vinson and Tim Carver, all swinging.

ASU may have come into this game as the top-seeded team in the tournament but Arkansas is certainly no slouch.

Eight players from the team were taken in major league baseball's first-year player draft last week. Three of the top four hitters were selected in the first five rounds.

The SEC is an impressive conference. Florida already has qualified for the College World Series and Alabama, South Carolina and Vanderbilt are all a victory away from advancing.

ASU will do its best not to let the Razorbacks be another.

Winkles said this postseason field is as good as any he has seen in a long time.

"But ASU has such a good mix of players that you can't count them out," he said. "It takes a little bit of luck as this stage but it also takes defense and pitching. We have that. Everyone thinks it's just about hitting but it's about a lot more than that."

It was about a lot more than that Saturday night. It was about Marrero coming up with a dagger-in-the-heart hit.

It was about a gritty team that didn't let a two-run deficit get it down.

It was about a team void of superstars stepping up to the challenge.

It was about winning the first game of a super regional.

Gift of the Maggi Sends ASU to Omaha

By **Ted Miller**, ESPN.com, June 14, 2010

The gift of the Maggi was a long time coming, but it was good enough to advance topseeded Arizona State to its 22nd College World Series.

Leadoff man Drew Maggi, who was just 4 for 25 in the postseason, blasted a two-run home run in the top of the 12th inning to give the Sun Devils a 7-5 win over Arkansas and a two-game sweep in a hotly-contested series that included 24 innings and eight and a half hours of baseball.

Suffice it to say, every run mattered between these two teams.

"Arkansas gave us all that we could handle," said Sun Devils coach Tim Esmay, who only recently had the "interim" removed from his title.

Game 2 was a mirror image of Game 1, though the Sun Devils found a way to win both. In Game 1, ASU tied the game in the bottom of the ninth with two outs. On Sunday, playing as the home team, the Razorbacks returned the favor with two outs in the bottom of the ninth when Brett Eibner blasted a hanging slider on a 1-2 pitch from dominant closer Jordan Swagerty over the left field fence to tie the game at 5-5.

"Brett just hammered it," Arkansas coach Dave Van Horn said. "I just wish somebody would have been on base."

In the opener, the Razorbacks pounded ASU ace Seth Blair. The Sun Devils provided the same rough treatment to Arkansas' Drew Smyly. They jumped to a 4-0 lead on three home runs, a pair of solo shots by Zach Wilson and a monstrous two-run rip from Riccio Torrez that hit the top of the scoreboard in left center.

Smyly, who didn't start Game 1 because he's nursing a blister on his left, throwing hand, wasn't himself. He only lasted 4 2/3 innings.

But, just like Mitchell Lambson picked up Blair with five quality innings, so did D.J. Baxendale do the same for Smyly. The freshman allowed just one unearned run over 6 1/3 innings.

Swagerty (2-0) blew the save but got the win, striking out seven in 4 1/3 innings. The home run was the only real damage Arkansas did to him.

While ASU jumped ahead with an early power show, Arkansas only needed a leadoff single to plate two runs in the fourth. Sun Devils starter Merrill Kelly suddenly lost his control, walking two and hitting two with pitches.

Defense was a difference in the series. Arizona State had one error in two games; the Razorbacks had five, which cost them two unearned runs in Game 1 and one in Game 2.

And one of the biggest plays of the game was a outstanding defensive effort by the Sun Devils in the seventh. With runners on first and second, Andy Wilkins flew out to right field. The runners tagged, but Eibner got caught between first and second. A rundown commenced, at which point Zack Cox tried to sneak home. But Torrez saw Cox make his break and nailed him at the plate.

Between the early power show and Maggi's blast, ASU struggled to get a big hit. Twice -- in the second and fifth inning -- the Sun Devils has runners on second and third and couldn't get them home. In the eighth, they had the bases loaded with one out but Torrez hit into a double play. After stranding 19 in their 7-6 victory in Game 1, they left 14 on in Game 2.

Arizona State, which has been to four College World Series since 2005 and finished third last year, improved to 52-8. Arkansas finished its season at 43-21.

Esmay, 45, was hired in December to replace the controversial Pat Murphy, whose contact was terminated without cause in November in the wake of an NCAA investigation into the program. While his players throughout the year have talked openly about their singular goal to win the school's first national championship since 1981, Esmay has emphasized not looking "past the process" as well as "enjoying the ride."

"It's not been easy, but it sure is a lot of fun," he said.

June Brings Calhoun Heat Wave

By **Ted Miller**, ESPN.com June 11, 2010

Last June, before his team headed to Omaha for its 21st appearance in the College World Series, Arizona State outfielder Kole Calhoun was unhappy. The object of his ire was Major League Baseball.

MLB was ignoring him. Or playing hard to get. While it seems that everyone who plays for the Sun Devils, almost as a rule, gets drafted, Calhoun didn't in 2009.

"I told my [academic] adviser that I'm just going to go and be the player of the College World Series," Calhoun said. "I was angry. Not angry. But I felt like I had a chip on my shoulder and I had to go prove myself. And what better stage to try to do that?"

There is none, and on the biggest stage in college baseball, Calhoun went nuts, going 9-for-16 -- a cool .563 clip -- with three home runs and 11 RBIs. His slugging percentage was a robust 1.250.

It wasn't enough, though. The Sun Devils, who won the last of their five national titles in 1981, finished third.

Those CWS numbers capped a postseason when Calhoun went 17-for-37 (.459) at the plate with 18 RBIs. Considering that Calhoun hit .364 with three homers and six RBIs as the Sun Devils swept through three games in last weekend's Tempe NCAA Regional, it might be reasonable to officially name the senior, "Mr. June."

That's a fine title and everything, but it's not the one Calhoun and his teammates are most interested in as they prepare to face Arkansas (43-19) in a three-game series in Packard Stadium, with Game 1 starting at 9 p.m. (ET) on Saturday.

ASU's goal is singular this postseason. The top-seeded Sun Devils (50-8) are not just happy to be here. They won't be satisfied with just another trip to Omaha. They feel there's only one happy ending to the season.

"It's something we've been telling the guys the entire season," said Calhoun, one of three team captains. "It's Omaha and win the whole thing or it's bust. That's why we all came here to play -- to win a national championship."

Calhoun believes last year's squad was fully capable of winning the national title, but the starting pitching, most notably current Cincinnati Reds sensation Mike Leake, faltered and the bullpen wasn't deep enough to pick up the slack.

This year, the Sun Devils' starters are fresher and the bullpen is outstanding, led by closer Jordan Swagerty (2.05 ERA, 14 saves).

But that's not the only reason Calhoun is optimistic about ASU's chances. He thinks the team's state of mind was different last year.

"We wanted to win the whole thing but I kind of think the whole mantra of the team was, 'OK, we're here.' It wasn't a burning desire to win the thing," he said.

Calhoun's state of mind is pretty good at present, too. Not only is he hanging up big numbers again this postseason, he didn't require a chip on his shoulder to make it happen: He was one of 10 Sun Devils drafted this week, going in the eighth round to the Los Angeles Angels of Anaheim.

So he's feeling chipper. Moreover, if he should lose his groove, he might know how to recover it. After he graduated a month ago, his grandfather gave him a journal/organizer so he could record his thoughts. It's probably not surprising most of those focus on hitting.

Here's an entry: "Dear Diary: I continue to knock the pooh off the ball. Isn't it great there's an In-N-Out Burger right across the street from Packard!"

Kidding.

Mostly Calhoun, who earned first-team All-Pac-10 honors as a right fielder, keeps track of the nuances of hitting -- what he's thinking, what he's doing with his hands, his stride, etc. Considering he's been on a hot streak since he started jotting things down in the journal, it figures to come in handy if he finds himself struggling when he joins a minor league team.

"Every time I might get into a slump or something I can go back and read what I was thinking and what I was doing when I was on this hot streak," he said.

Still, he doesn't claim to have tapped into some well of hitting wisdom. While he asserts he's not superstitious, like most baseball players he pleads ignorance as to why he's presently in the hitting zone.

And Mr. June isn't about to question it.

"I can't really attribute it to anything, but I'll just keep trying to ride the hot streak," he said. "If I keep getting hot in the playoffs, that's fine with me because that's when it really counts. That's when we're trying to win championships."

Last year, Calhoun finished hot and unhappy. At present, he's hot and happy and hoping to stay that way.

